QUALITY

Winnebago RVs are designed and built around you, with superior craftsmanship, advanced manufacturing technologies and steel-focused construction to enhance safety and reliability.

INNOVATION

From groundbreaking RVs to game-changing features to the spacious floorplans made possible by our SmartSpace[™] design, our heritage is unrivaled for continuous industry firsts in vehicle technology and design.

SERVICE

Our carefully chosen dealers are supported by factory training and our advanced parts supply system, while owners benefit from excellent real-world customer support as well as 24/7 access to online technical information.

BELONGING

Winnebago owners are a connected community – some of the friendliest, most knowledgeable and welcoming RVers you'll find anywhere.







Up for whatever, whenever, wherever.

Whether your next adventure is a weekend getaway or an epic cross-country trek, the EKKO[™] is built to take you there — along with your gear and up to three passengers — and keep you comfortable once you arrive.

- >> AWD to take you anywhere
- Off-grid capabilities for longer stays
- Fully equipped for extendedseason use
- Seats and sleeps up to 4
- >> Hauls plenty of outdoor gear





Ready to roll

The all-wheel-drive EKKO comes fully equipped with a full suite of safety and convenience features, plus innovative solutions for storage, sleeping and cooking.



AWD FORD® TRANSIT CHASSIS WITH 3.5L ECOBOOST® V6

with 10-speed automatic transmission, 4-wheel anti-lock disc brakes, tow hitch and more

2 OPTIONAL POP-TOP

with FROLI[®] sleep system adds panoramic views and comfortable sleeping for two

3 PASS-THROUGH HEATED GEAR GARAGE

with L-track cargo tie-down system, Modular Lightweight Loadcarrying Equipment (MOLLE) panel, 12V/110V charging ports and removable floor liner

4 STANDARD SOLAR PANELS

three panels (up to 455 watts) or 1 panel (up to 220 watts) with pop-top

5 OPTIONAL OUTDOOR KITCHEN

with chest-style refrigerator/freezer, 2-burner cooktop, flip-up counter, quick-connect faucet, collapsible sink, and quick-connect LP hose (NA with pop-top)

6 POWERED PATIO AWNING & AVAILABLE BATWING AWNING

Three-sided coverage lets you kick back in the shade, cook outdoors or load your gear in the rain, or just take in the mood lighting on a cool night

ALL-WEATHER PREPPED

extensive insulation, dual pane acrylic windows and multiple heated exterior compartments keeps you (and your gear) warmer when it's cold, and cooler when it's hot*

*Disclaimer: Winnebago recommends following the winter use guidelines and winterization procedures outlined in your owner's manual whenever camping in freezing conditions.

Comfortable accommodations for any adventure.



ENERGY SYSTEM

- the batteries
- >> Up to three solar panels pump out 455 watts
- » Quiet, powerful and efficient gas generator









- >>> Standard lithium-ion batteries for further energy independence
- » Second alternator dedicated to charging

PLUMBING SYSTEM

- 50-gallon freshwater tank with proportionate waste tanks located inside the coach
- » Convenient access to heated and insulated water service center
- >> Truma[®] AquaGo[®] Comfort+[®] water heater
- >> Water lines inside the coach
- >> Water purification system

HVAC SYSTEM

- >> 13,500 BTU air conditioner
- » Truma[®] VarioHeat[™]
- >>> Extended-season insulation
- >> Gold Certification from Truma® for cold-weather capability



A comfortable, functional place to call home.

1. Cab

Conveniences include a multi-function touchscreen with rear display, Apple CarPlay, Android Auto[™] and more.

2. Lounge area

LED lighting and dual-pane windows brighten the lounge while conserving energy. The driver seat swivels toward the dinette, which features a pull-up/fold-down table for dining, work or games.

3. Galley

Everything you need to prepare your favorite meals and snacks: microwave, 2-burner LP cooktop with cover, 5.3 cu. ft. compressor-driven refrigerator/freezer, stainless-steel sink with cover, even a pantry for staples.

4. Swivel work table

The adjustable/removable galley extension also serves as a table or workstation for the swivel passenger seat.

5. Bathroom

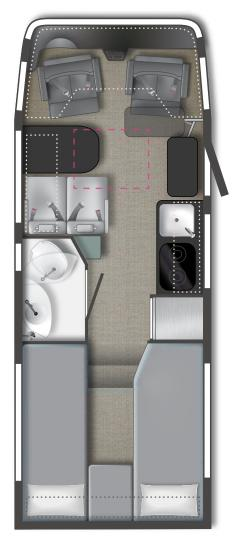
The EKKO dry-wet bath includes a swiveling cassette-style toilet, shower with Oxygenics[®] showerhead, sink and a pivoting wall that turns the lavatory into a shower.

6. Sleeping area

The EKKO features our Flex Bed system, with twin beds that easily convert to a queen bed, as well as our WinnSleep[®] system for exceptional comfort. The optional pop-top provides additional sleeping space for two.

7. Storage

In addition to the heated gear garage, the EKKO includes multiple overhead cabinets, drawers and customizable under-bed storage in the back.



22A

Dotted lines denote overhead storage area. Magenta dashed lines denote access to pop top. Floorplans are representations only and are subject to change. Please contact a certified Winnebago dealer for more information.





W

With the efficiency of a camper van, the capacity of a Class C coach, and the enhanced capability of AWD, the Winnebago EKKO represents not just a new model, but an entirely new type of RV.







CAB SAFETY FEATURES

Ford[®] safety enhancements include adaptive cruise control, lane-keeping assist, pre-collision assist with automatic emergency braking, driver alert, and more.

INNOVATIVE WET BATH

The dry-wet bath incorporates the Germanengineered VunderWall,[™] which easily pivots to provide a more spacious shower while keeping the sink and toilet dry.

DINETTE SEATING WITH 3-POINT SEATBELTS

The forward-facing seats in the EKKO dinette feature 3-point seat belts with child-seat anchors.

EKKO SERIES / Specifications

WEIGHTS & MEASURES	22A	23B
Exterior Length	23'	24'6"
Exterior Height ¹	10'6"	10'11"
Exterior Width	7'2.5"	7'2.5"
Exterior Storage (cu. ft.)	65.3 ^A	64 ⁸
Awning Length	13'	13'
Interior Height	6'8"	6'8"
Interior Width	6'9"	6'9"
Freshwater Tank Capacity ² (gal.)	50	50
Water Heater Capacity (gal.)	Continuous	Continuous
Cassette Toilet Capacity (gal.)	51	51
Holding Tank Capacity ² – Gray (gal.)	40	40
LP Capacity ³ (lbs.)	5	5
Fuel Capacity (gal.)	31	24.5
GCWR ⁴ (lbs.)	15,000	15,250
GVWR (Ibs.)	11,000	11,030
GAWR - Front (lbs.)	4,630	4,410
GAWR - Rear (Ibs.)	7,275	7,720
Wheelbase	156"	170"
Sleeps ⁶	4	5
A) Estimated storage without supilable syterior kitchen Boor		C 64 -6

A) Estimated storage without available exterior kitchen. Rear garage equates for 54.6 cu. ft. of B) Rear garage equates for 55 cu. ft. of storage (238)

Chassis

FORD® AWD TRANSIT CHASSIS (22A) 3.5L EcoBoost® V6 gas engine, 10-speed automatic Selectshift[®] transmission w/overdrive 4-wheel anti-lock disc brakes High-intensity discharge (HID) headlamps Trailer hitch⁵ 5,000-lb drawbar/500-lb. maximum vertical tongue weight w/7-pin connector All-season tires Stylized performance wheels Spare tire MERCEDES-BENZ® AWD SPRINTER CHASSIS (23B) 2.0L high-output, turbo-diesel 4-cylinder engine, 9-speed automatic transmission with overdrive 4-wheel ABS brakes LED high performance headlamps Trailer hitch⁵ 5.000-lb drawbar/500-lb. maximum vertical tongue weight w/7-pin connector All-terrain tires

Stylized performance wheels Spare tire

Cab Conveniences

FORD® AWD TRANSIT CHASSIS (22A

Radio/rearview monitor voice recognition system colored multi-function touchscreen w/SYNC.® navigation. AM/FM stereo with HD/SiriusXM® with 360L capability. Apple CarPlay,[®] Android Auto,[™] Bluetooth,[®] voice recognition, dual USB ports and integrated rear camera display FordPass™ Connect app Fabric cab seats, armrest, fixed lumbar support, headrest, recline, slide and swivel Airbags driver and passenger 3-point seat belts 2 cab seat lounge cushions Intelligent access w/push-button start Traffic sign recognition Intelligent speed assist Intersection assist Power windows Power mirrors w/defrost and turn signals Power assist steering w/tilt and telescoping wheel Intelligent adaptive cruise control Lane-keeping assist Pre-collision assist w/automatic emergency braking Driver alert Automatic rain-sensing wipers Wiper activated headlamps Auto headlamps w/high beam control Blind spot monitoring Tire pressure monitoring system Illuminated sunvisors Electronic air temperature control Front wraparound curtain Thermal cab divider wall panel MERCEDES-BENZ® AWD SPRINTER CHASSIS (23B) MBUX® touchscreen multimedia infotainment system w/navigation, Wi-Fi hotspot, SiriusXM® capability, Apple CarPlay.® Android Auto.™ Bluetooth.® intelligent voice control and rear camera Mercedes me connect app Heated cab seats w/memory control and power lumbar support, heated, and manual swivel

3-point seat belts

- Airbags driver and passenger
- Power assist steering w/tilt and telescoping wheel Digital rearview mirror Active braking assist Lane keeping assist Attention assist Traffic sign assist Automatic rain-sensing wipers **DISTRONIC PLUS®** (adaptive cruise control) Power mirrors w/defrost and turn signals Auto headlamps w/high beam assist Automatic climate control Power door locks w/remote
- Power windows Blind spot monitoring

Sunvisors Thermal cab window blinds

Thermal cab divider wall panel

Interior

LED ceiling lights

Tinted dual-pane euro acrylic windows w/screen and cassette shade Forward facing lounge w/3-point seat belts (23B) Dinette seating w/3-point seat belts (22A)

Dash charging station w/wireless charging, 12V and USB

Pull-up/fold down table

Removable pedestal table [23B] Side facing fixed sofa w/lap belt (23B)

Color touchscreen systems monitor panel

Vinvl flooring throughout

Satellite system ready

Amplified digital HDTV antenna

Roof wiring access port Assist bar

RAM[®] Tough-Track[™] Mount (dinette overhead) (22A) 110V, 12V, USB charging ports

Deluxe powered ventilator fan w/remote Accent lighting

OPTIONAL EOUIPMENT

Entertainment system w/smart Blu-ray™ disc player, Bluetooth soundbar and 24" HDTV (22A)

Entertainment system w/Bluetooth® soundbar and 24"

Galley

Galley drawer w/counter extension base (induction cooktop storage) (23B) Laminate countertops

Microwave oven w/touch control (22A) Microwave/convection oven w/touch controls (23B) Pantry (22A)

2-burner LP range cooktop w/cover (22A)

- Portable single burner induction range top [238] 5.3 cu. ft. single door 12V refrigerator/freezer Stainless steel sink w/sink cover and single control
- faucet Adjustable/removable table/counter extension/

workstation (22A)

Water pump switch (23B)

Bath

Medicine cabinet Mirror Oxvgenics[®] shower head Dry/wet bath w/pivoting wall Robe hooks Shower 24" x 30" w/wall surround Shower curtain Molded round sink with single control faucet Tissue holder Swiveling cassette toilet Water pump switch

Bedroom

32" x 76" Twin beds w/WinnSleep® System (22A) 32" x 80" Twin beds w/WinnSleep® System (23B) Flex bed kit Wardrobe/drawer storage below beds Metal clothes rod Room divider curtain Reading lights 110V, 12V, USB charging ports

Exterior

Heated gear garage w/L-track cargo tie down system, removable floor liner, 110V/12V charging ports and LED lighting

Mud flaps

Powered patio awning w/LED lighting and Bluetooth® control Ladder (N/A w/pop-top)

Aluminum cab steps w/logoed tread and pet loop attachment (23B)

LED Porch light w/interior switch

OPTIONAL EOUIPMENT

Pop-top sleeping area w/FROLI® sleep system and 10V, USB charging ports (N/A w/luggage rack, exterior

Batwing awning

Luqqaqe rack (N/A w/pop-top) Exterior kitchen w/chest style 12V refrigerator/freezer, 2-burner LP cooktop, flip-up counter extension, quickconnect faucet, collapsible sink, and LP quick-connect

Option to remove: Powered patio awning w/LED lighting and Bluetooth® control Option to remove: Exterior graphics

Heating & Cooling System

13.500 BTU air conditioner Truma® VarioHeat[™] comfort

Electrical System

Auxiliary start circuit Automatic dual-battery charge control Coach battery disconnect system Dedicated second alternator to charge coach batteries Exterior AC duplex receptacle Exterior TV jack 2,800-watt gas generator (22A) 2,500-watt LP generator (23B) 30-amp. power cord (2) 170-watt and (1) 115-watt solar panel/battery charger (22A) (2) 215-watt and (1) 100-watt solar panel/battery charger (23B)

charger (w/pop-top) charger system

satellite dish hook-up heater w/recirculation pump On-demand water pump 10' sewer hose Shower drain pump LPG accessory connection (patio area)

Safety

Fire extinguisher Ground fault interrupter High-mount brake lamps Fog lamps

And how does that cassette toilet work again?

You'll find the answers to these and many more guestions in the EKKO Video Library, a collection of informative and how-to videos that explains pretty much everything you need to know about the EKKO.

220-watt flexible surface solar panel/battery 2,000-watt pure sine wave inverter/80-amp

(1) 320-amp-hour Lithionics[®] lithium ion battery w/Bluetooth control package and battery pack heating

OPTIONAL EQUIPMENT

- Option to delete: 2,800-watt gas generator (22A) Option to delete: 2,500-watt LP generator (23B) Add (1) additional 320-amp-hour Lithionics® lithium-ion battery (generator delete mandatory with
- (1) 630-amp-hour Lithionics[®] lithium ion battery

Plumbing System

- Insulated water service center houses water center control panel, hooks, water pump switch. cable TV input, fresh water drain and portable Truma® AquaGo® tankless comfort plus water
- **Cold water purification system** (galley only) Heated holding tank compartment (above floor)

(2) removable 20lb. LP cylinder tanks

LP smoke and carbon monoxide detectors

(2) Upper/lower LATCH system (dinette seating) (22A) (1) Upper child seat tether anchor (23B)

Warrantv'

- 12-month/15,000-limited warranty 36-month/36,000-mile limited warranty on structure 10-year limited parts-and-labor warranty on
- roof skin FOOTNOTES
- 1. The height of each model is measured to the top of the tallest standard feature and is based on the curb weight of a typically equipped unit. The actual height of your vehicle may vary by several inches depending on chassis or equipment variations. Contact your dealer for further information.
- 2. The load capacity of your motorhome is designated by weight, not by volume, so you cannot necessarily use all available space when loading your motorhome.
- 3. Capacities are based on measurements prior to tank installation. Slight capacity variations can result upon installation.
- 4. Capacities shown are the tank manufacturer's listed water capacity (W.C.). Actual filled propane capacity is 80% of listing due to overfilling prevention device on tank
- 5. Actual towing capacity is dependent on your particular loading and towing circumstances which includes the GVWR, GAWR, and GCWR as well as adequate trailer brakes. Refer to the chassis operator's manual of your motor home for further towing information
- 6. Sleeping capacity is the maximum based on a specific floorplan.
- 7. See separate chassis warranty.
- *See your dealer for complete warranty information Because features, specifications, equipment, and options may vary from those highlighted in this brochure, the buyer is responsible for confirming with the dealer the features, specifications, equipment, and options included on their specific vehicle. In addition, Winnebago's program of continuous product improvement may result in changes to vehicle specifications, equipment, model availability, and price without notice.

Winnebago recommends following the winter use guidelines and winterization procedures outlined in your owner's manual whenever camping in freezing conditions.




DECOR

VEREDIS



JUNIPER







EXTERIORS



RAW SIENNA II



RAW SIENNA II WITH GRAPHICS



VERDANT II



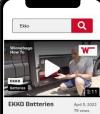
VERDANT II WITH GRAPHICS

What do you need to know before vou go?

From adjusting seats, to operating major systems, to plumbing and electrical basics — it's all here. And it's all at your fingertips wherever your EKKO takes you.

EKKO Video Library

Scan the QR code with your smartphone camera to access the Video Library and learn more about the EKKO.



harge status, use the app, and prepare then









Wood

Wall Board

Countertop

MEET THE EKKO SPRINTER

The all-new AWD Winnebago® EKKO[™] Sprinter expands the EKKO lineup, complementing the trailblazing EKKO Transit with enhanced off-road capability, storage space, and a new multifunctional living area. All-season insulation extends the camping seasons, while its advanced power package and large water tank extends your off-grid stays.

Carl Martin W

A THE DESCRIPTION OF THE



Versatile Base Camp

With its 170" wheelbase, the EKKO Sprinter is 18" longer overall than the EKKO Transit, with belted seating for four, sleeping for three (or five with the optional pop-top), deeper gear garage, increased living space, and 80" long twin/flex beds.

Enhanced Off-Road Capability

Built on the Mercedes-Benz[®] all-wheel-drive Sprinter chassis, the EKKO Sprinter benefits from elevated ground clearance, as well as standard all-terrain tires for superior bite when navigating low-traction environments.

Multi-Use Living Area

The living space in the EKKO Sprinter is designed to flex to your needs, and is centered around a new multifunctional lounge that's easily configured in four different modes:

- Passenger seating for two with a pull-up table
- \cdot 2 side sofas with adjustable table
- U-shaped dining space to accommodate up to five
 Sleep mode creates a side-to-side sleeping space

Flexible Galley

The EKKO Sprinter galley features a portable singleburner induction cooktop, giving you the ability to cook outdoors, as well as a new microwave/convection oven, large galley sink bowl, deep-access drawers, and more.

Enhanced Tech and Safety Features

To enhance driving comfort and safety, the EKKO Sprinter incorporates the latest Mercedes-Benz safety and convenience features, starting with the MBUX[®] Multimedia System with navigation, Apple CarPlay[®] and Android Auto.[™] Additional driver aids include digital rearview mirror, active lane keeping assist, DISTRONIC PLUS[®] adaptive cruise control, attention assist, and more.









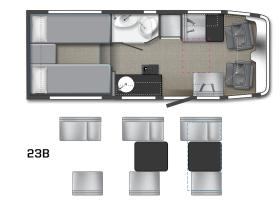


Images feature 23B floorplan

Weights & Measurements	23B
Length	24'6"
Exterior Height	10'11"
Exterior Width	7'2.5"
Exterior Storage (cu. ft.)	64
Awning Length	13'
Interior Height	6'8"
Interior Width	6'9"
Freshwater Tank Capacity (gal.)	50
Water Heater Capacity (gal.)	Continuous
Holding Tank Capacity-Gray (gal.)	51
LP Capacity (lbs.)	40
Cassette Toilet Capacity (gal.)	5
Fuel Capacity (gal.)	24.5
GCWR (lbs.)	15,250
GVWR (lbs.)	11,030
GAWR - Front (Ibs.)	4,410
GAWR - Rear (Ibs.)	7,720
Wheelbase	170"
Sleeps	5

Winnebago's[®] continuing program of product improvement makes specifications, equipment, model availability, and prices subject to change without notice. Published content reflects the most current product information at the time of printing. Please consult your dealer for individual vehicle features and specifications.

*Winnebago recommends following the winter use guidelines and winterization procedures outlined in your owner's manual whenever camping in freezing conditions.



Note: Dotted lines denote overhead storage areas. Blue dashed lines denote sleeping areas. Magenta dashed lines denote access to pop-top sleeping. Floorplans are representations only and are subject to change. Please contact a certified Winnebago dealer for more information.



RAW SIENNA II

Exteriors



RAW SIENNA II NO GRAPHICS



VERDANT II



VERDANT II NO GRAPHICS



Décor VEREDIS JUNIPER Vinyl Covering Vinyl Covering Vinyl Covering Accent Fabric Wall Board Bed Cover Wall Board Countertop Vinyl Flooring Countertop Vinyl Flooring Wood Wood

P