
TRANQUILITY





SILVER

GREY



BLUE GREY (US ONLY)

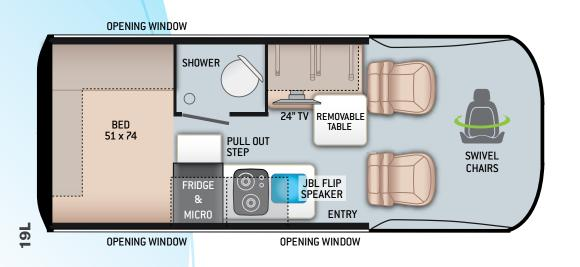




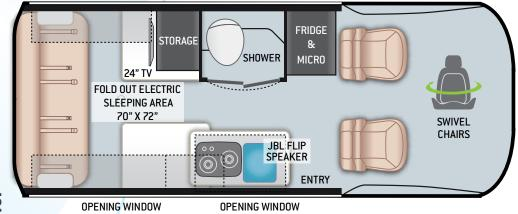


RADIANT SILVER CABINETRY

19P



OPENING WINDOW



Featured Highlights

CONSTRUCTION & EXTERIOR

- Mercedes-Benz[®] Sprinter 2500 4x4
- Thule® Lateral Arm Power Patio Awning with Integrated LED Lighting
- Thule[®] Roof Ladder and Roof Rack System
- Thule[®] Bike Rack on Rear Door
- Sliding Door with Opening Window
- Screen Door for Entryway
- Top Mounted LED Light Bar with Cover
- Side Steps for Cab Doors
- 3,500-lb. Trailer Hitch with 7-pin Connector

AUTOMOTIVE & COCKPIT

- Mercedes-Benz[®] 10.25" Multimedia Dash Radio with Bluetooth[®], Navigation & SiriusXM[®] Ready
- Back-up Monitor
- Deluxe Heated/Remote Exterior Mirrors
- Power Windows & Door Locks
- Keyless Entry System
- Cruise Control
- Tilt & Telescoping Leather Steering Wheel with Audio Buttons to Control Dash Radio
- Driver and Passenger Air Bags
- Map Light
- Sunvisors
- 3-Piece Windshield Privacy Shades
- Drink Holders
- Factory Leather, Swivel, Captain's Chairs

- Cockpit Floor Mat
- Driver & Passenger Air Bags
- Black Alloy Wheels
- Dash Applique
- Emergency Engine Start Switch

AUTOMOTIVE & COCKPIT OPTIONS

Off-Road Tires

INTERIOR

- Residential Vinyl Flooring
- Soft Touch Vinyl Ceiling
- Welformed Interior Wall Panels
- Euro-Style Cabinet Doors
- LED Lighting
- Premium Pull Down Shades
- Large Opening Side Windows
- Large Pullout Storage Trays in Rear (19L)
- Passenger Seat Belts in Select Areas

KITCHEN

- Stainless Steel Electric Refrigerator
- Two Burner Gas Cooktop
- Microwave Oven
- Solid Surface Kitchen Countertop
- Stainless Steel Single Bowl Sink with Cover & Single Handle Kitchen Faucet
- Fold-Out Exterior Table
- Kitchen Ceiling Vent 12V Powered with Switch

- **BEDROOM & BATHROOM**
- Fold Out Electric Rear Sleeping Area (19P)
- Rear Sleeping Area with Side Flairs (19L)
- Froli[®] Sleep System (19L)
- Power Bath Vent with Wall Switch
- Shower with Deluxe Curtain
- Cassette Toilet
- Rear Screen Door

ENTERTAINMENT

- 24" TV in the Living Area
- JBL[®] Flip Speaker and Wall Mount
- Electronics Station with HDMI Cable & USB Charging
 Ports Throughout
- Winegard[®] ConnecT[™] 2.0 WiFi / 4G / Digital TV Antenna
- Cable TV & HD/DDS Satellite Ready

ELECTRICAL & PLUMBING

- Single Roof Air Conditioner
- Onan[®] RV QG 2500 LP Generator
- 30-amp Shoreline Power Cord
- Automatic Shoreline-to-Generator Transfer Switch
- 1,000-watt Inverter
- Rapid Camp+[®] Multiplex Wiring Control System
- Solar Charge Controller with 190W Solar Panel
- 12-volt Exterior Solar Connection

- Truma[®] Combi Eco Hydronic Furnace and Water Heating System
- Two (2) Group 31 AGM House Batteries
- Battery Disconnect Switch
- Single Roof Air Conditioner
- Gravity Water Fill
- Fresh Water Tank Drain
- Holding Tanks with Heat Pads
- 360° Siphon RV Holding Tank Vent Cap
- Exterior Sprayer
- Exterior LP Connection
- Sewer Hose

ELECTRICAL & PLUMBING OPTIONS

 Re(Li)able[™] Power Pack Electrical System- 400Ah Lithium Battery, 3,000W Pure Sine Inverter, 170 amp Alternator*

*Replaces Standard Onan® RV QG 2500 LP Generator, 1,000-Watt Inverter and Two (2) Group 31 AGM House Batteries

For a complete listing of available features, visit thormotorcoach.com/tranquility.

2 YEAR	WARRANTY
ITHOR	

		19L	19 P	
Chassis		Mercedes-Benz [®] Sprinter 4x4	Mercedes-Benz® Sprinter 4x4	
Gross Vehicle (GVWR)		9,050	9,050	
Gross Combined (GCWR)		13,930	13,930	
Wheel Base		144"	144"	
Exterior Length (w/o lade	Exterior Length (w/o ladder)		236"	
Exterior Height (w/AC)		125.5"	125.5"	
Exterior Width (w/o mirro	Exterior Width (w/o mirrors)		92.3"	
Interior Height (living are	ea)	76"	76"	
Awning Size		10'-6"	10'-6"	
Fuel (gal)		24.5	24.5	
LPG (lbs)		24.78	24.78	
Fresh/Waste/Gray Water	(gal)	24.8 / 6 / 20	19 / 6 / 20	
Water Heater (gal)		2.64	2.64	
Furnace (BTUs)		14,300	14,300	
Sleeping Capacity		2	2	
Hitch Weight Rating (Ibs)		3,500	3,500	



IMPORTANT-PLEASE READ: This brochure reflects product design, fabrication, material, components and specifications at the date of printing, which date is disclosed below. Please visit us online at ThorMorCoach.com or consult with your selling dealership for the latest in standards, options, specification and technical information. Photographs in the brochure may depict optional equipment or may only be available in certain floor plans. Components, and the chassis may have been manufactured in a calendar year before the vehicle's designated model year. All capacities are approximate. The actual length of the vehicle may differ from that indicated in the brochure due to variances in the manufacturing processes and/or installed components. All dry weights are based on standard model features and not include optional features or equipment. Component part and appliance manufacturers issue limited warranties covering portions of the vehicle not covered under the limited warranty we issue. Copyright Thor Motor Coach, Inc. @ MY 06/17/2021

thormotorcoach.com/tranquility

