

ABIE LTOLF

FIFTH WHEELS

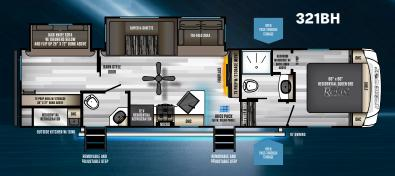




FIFTH WHEELS





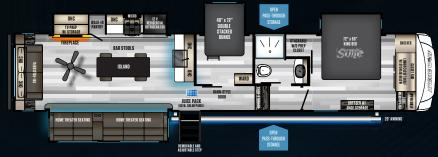




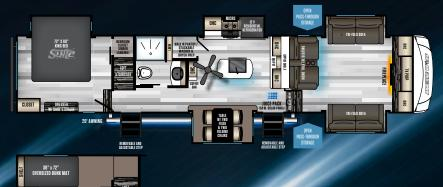


	261RK	287BH	291RL	321BH	327MB	3550SUITE	3660SUITE	3770SUITE	3880SUITE	3990SUITE
► HITCH (LBS)	1,140	1,325	1,255	1,615	1,540	1,445	1,655	2,260	2,005	2,080
VVW (LBS)	7,583	8,368	8,358	9,288	9,178	9,568	10,828	10,893	10,803	11,688
CCC (LBS)	3,757	3,157	3,097	2,527	2,562	2,077	2,827	3,367	3,202	2,392
EXT LENGTH (FT/IN)	30' 9"	34' 10"	33' 6"	36'9"	37' 2"	38' 1"	43' 3"	43' 2"	43' 2"	43' 4"
EXT HEIGHT W/STD AC (FT/IN)	12' 11"	12' 11"	12' 11"	12' 11"	12' 11"	13' 3"	13' 1"	13' 1"	13' 2"	13' 1"
EXT HEIGHT W/2ND AC (FT/IN)	< STD	13' 2"	13' 2"	13' 2"	13' 2"	13' 2"				
EXT WIDTH (FT)	8'	8'	8'	8'	8'	8'	8'	8'	8'	8'
FRESH WATER TANK (GAL)	49	49	49	49	49	49	49	49	49	49
BLACK WATER TANK (GAL)	35	35	35	70	35	35	35	70	35	35
GREY WATER TANK (GAL)	70	70	70	70	70	70	70	70	70	70
► AWNING (FT)	18'	20'	12'	18'	12'	15'	20'	15'/12'	20'	20'

3880 SUITE



3990 SUITE



ABETTE CT&LF "TWELVE PACK" FEATURES

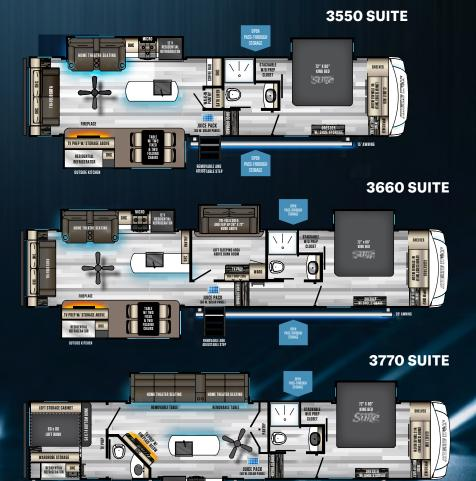
- \$ Ground Control 3.0° Automatic Electric Leveling System
- \$ Arctic "Step Above" Entry Step

38" x 72" Iversi7ed biink mi

- \$ Juice Pack Solar Power (50W Roof Mount Panel Series, Series 27 Battery, Battery Disconnect and Box, Volt Meter and 30 Amp Solar Charger)
- \$ 100% Dark Tinted Safety Glass Entry Door(s) With Friction Hinge, Viewing Window And Shade Prep
- \$ Wireless Rear Observation Camera With Microphone/ Speaker And Night Mode Operation
- \$ Tufflex™ PVC Roof Membrane
- \$ Cannon[™] 12v High Efficiency 11 Cu. Ft. Residential Refrigerator

- \$ Total Control[®] Smart RV Technology
- \$ 6' 4" Slide Room Height (Main Level Floor Slides)
- \$ Zebra Shades in Main Living Area
- \$ 80" Residential Length Mattress (60" x 80" Non-Bed Slides and 72" x 80" Bed Slides)

\$ Smart Monitor Panel



REMOVABLE AND



REMOVABLE AND

PRE-DELIVERY INSPECTION FACILITY

20,000 square feet of quality assurance. The bare essentials for a premium product. This state-of-the-art facility gives immediate daily feedback to production for quality assurance in every unit built.



www.ForestRiverBuyLocal.com

FREE MEMBERSHIP



Learn More Scan this barcode using a QR Reader on your smart phone to learn nore about Forest River.



A Berkshire Hathaway company

24/7 EMERGENCY **ROADSIDE ASSISTANCE** WITH VEHICLE PURCHASE*

TOWING JUMP-STARTS TIRE CHANGES FLUID DELIVERY LOCKOUT SERVICE

WINCH-OUT MOBILE MECHANIC **TECHNICAL** SUPPORT DEALER LOCATOR SERVICES



***VALID FOR 1 YEAR FROM DATE OF PURCHASE**

YOUR ARCTIC WOLF DEALER

All information contained in this brochure is believed to be accurate at the time of publication. However, during the model year, it may be necessary to make revisions and Forest River, Inc., reserves the right to make all such changes without notice, including prices, colors, materials, equipment and specifications as well as the addition of new models and the discontinuance of models shown in this brochure. Therefore, please consult with your Forest River, Inc., dealer and confirm the existence of any materials, design or specifications that are material to your purchase decision. Litho, U.S.A. FOR 1778 P/W: 2020.07.13

ARETIC WELF STANDARDS & OPTIONS

ELEMENTAL PROTECTION PACKAGE (Not all items available on all models)

- + Best In Class Size, High Efficiency Furnace (35.000 BTU's)
- + Armored Underbelly Tank Enclosure and Forced Air Heat to All Holding Tanks
- + High Capacity Electric Fireplace (5200 BTU's) with Multiple Heat and Fan Settings (Comes with Remote)
- + High Circulation Interior Ceiling Fan
- + Insulator Series (Non-Conductive Material) Wood Roof and Floor Superstructure + Oversized Bathroom Attic Fan for Increased
- Interior Air Flow
- + High Efficiency "Super H" Duct Pattern and **Cooling System**
- + Seamless Roofing Membrane with Heat Reflectivity
- + 50AMP Electrical Service and Marine Style Detachable Power Cord
- + Supersized, Central Air Conditioning Unit
- (15,000 BTU) with Quick Cool Air Dump Feature + Upgraded 2" Thick Laminated Exterior Walls
- with Block Foam Insulation

LIMITED PACKAGE

(Not all items available on all models)

- + Cannon[™] 12V, High Efficiency, 11 Cubic Foot Residential Refrigerator with Travel Lock
- + Total Control" Wireless Operation of Auto Leveling, Multiple Light Zones, Awning(s). Monitor Panel and All Slides
- + Zebra Shades" (Light Filtering with Blackout Capability) In Main Living Area
- + Rear Observation Camera with Bluetooth Connectivity and Operation
- + 6'4" Slide Room Height (Main Level Floor Slides) with Oversized Panoramic Windows
- + Automatic Leveling and Stabilization System with Hitch Memory and Dual Control Accessibility
- + Commercial Grade Spring Spout Kitchen Faucet with Pull-out Sprayer
- + Cherokee Exclusive Exterior Step(s) with Oversized Landing, 600LB. Capacity, Quick Release and Kick Plate
- + Power Gear[™] Frame Technology and Space Saver Rail Design
- + 8" Ceiling Mounted, 200W Subwoofer with Accent Lighting
- + Quick Clean Waste Tank Sprayer

- + Residential. Oversized Farm Style Kitchen Sink with Flush Mount Cover
- +100% Safety Glass Entry Door with Dark Tint, Friction Hinge, Viewing Window and Shade Prep
- + Seamless Counter Tops Throughout + Slam Latch Compartment Doors with "Safety Stav" Magnet Technology
- + Tire Pressure Safety Sensors.
- + Dual Port USB Charging Stations (Multiple Locations in Living, Kitchen, Bed and Bunk Area)
- + Clean Sweep" Floor Design (No Heat Vents)

STANDARDS

- + 60"x80" Residential Queen-Sized Mattress (Non-Bed Slide Models)
- +72"x80" Residential King-Sized Mattress (Bed Slide Models)
- + Individual Reading Lights at Bed
- + Night Stand Drawers (Non-Bed Slide Models)
- + Full Walk Around space in Bedroom
- + Full Width Front Bedroom Closet with Built In's and Sliding Doors (Bed Slide Models)
- + Full Under Bed Storage with Strut Lift Assist
- + Pleated Shades in Bedroom and Bunkroom + Oversized Bedroom Dresser with Shoe Nook (Bed Slide Models)
- + Super-Stor" Bedroom Closet with Full Depth Hanging Space and Built In's (Includes Washer/ Dryer Prep for Bed Slide Models)
- + Bedroom TV Prep
- + Full Lino Bedroom Floor Covering
- + Nautilus Style Shower with Retractable Splash Proof Door
- + Shower Skylight
- + Porcelain Stool with Water Jet Assist and Foot Flush
- + Oversized Lav Sink, Countertop, Base Cabinet and Medicine Cabinet
- + Motion Sensing Night Light in Bathroom
- + Space Saver Sliding Door in Bathroom
- + Full Bath Linen with Toiletry Shelf (Non-Bed Slide Models)
- + Motion Sensing Safety Light at Hall Steps
- + Interior Mounted "My RV" Control Pad
- Diagnostic and Auto Level Control Pad + Smart Monitor Panel with Smart Phone Bluetooth Connectivity
- + Pots and Pans Drawer Under Oven
- + Large Pantry
 - + Hand Sanitizer Station at Kitchen Sink

- + "Blackout" Kitchen Appliance and Hardware Package
- + Butcher Block Style Cutting Board and Backsplash in Kitchen
- + "Home Spa" Theatre Seat with Heat, Massage and Ambient Lighting (Where Applicable)
- + Deluxe Tri-Fold Sofa Sleeper (Where Applicable) +(2) Fixed and (2) Foldable Free Standing Dinette
- Chairs with Seat Storage (Where Applicable)
- + Booth Dinette with Pots and Pans Drawers (Where Applicable)
- + Dual Zone Bluetooth Stereo Optimized for USB Flash Drives, iPODs and Other MP3 Players
- + 2nd Oversized 15,000 BTU Ducted Air Conditioner (Bed Slide Models)
- + Prepped for 2nd Air Conditioner (Non-Bed Slide Models)
- + Aluminum Rims
- + "ToughBend" Rigid Skirt Metal Design
- + Outside TV Prep in Pass Thru
- + Leash Latch Pet Safety Technology
- + Motion Sensing Lights in Pass Thru
- + "SuperStor" Dual Cavern Basement Storage Compartment (Bed Slide Models)
- + Convenience Light at Utility Center
- + Large Exterior Folding Entry Assist Grab Handle (All Entries)
- + 5/8" Tongue and Groove Plywood Floor Decking
- + 1x Engineered Wood "SuperTruss" Roof Structure with 3/8" Decking + Battery Disconnect
- + Bumper Mount Swing Arm Grill Prep
- + LED Interior/Exterior Lighting Package
- + Outside Shower with Hot and Cold Water
- + Water Source and Sink for All Outside Kitchens

OPTIONS

- + 2nd Supersized Air Conditioning Unit (15,000 BTU) with Immediate Quick Cool Dump Feature (STD SUITE Models)
- + Arctic Wolf Swing Arm Style Bumper Mount Grill
- + Large Residential Size LED TV
- + Rear Storage Travel Rack
- + Juice Pack 50W Roof Mount Solar Panel (Expandable to 500W), Series 27 Battery, Battery Box, Battery Disconnect, Volt Meter and 30AMP Solar Charger (Mandatory)
- + Juice Pack Expansion Kit (100W Panel)