



- · Heated, Insulated, & Enclosed Underbelly
- 106 gal Fresh Water
- 13.5 BTU Ducted Air Conditioner
- Recessed Oven w/ Glass Range Cover
- 30# LP Btls w/ Cover (20# on SLC)
- 30,000 BTU Furnace, Ducted Heat Throughout
- 40 gal Fuel Station Tank
- 4 Corner Stabilizer Jacks
- 7'2" Radius Ramp Door
- 8" or 10" I-Beam Powder Coated Chassis w/ Z-Outriggers

- Deep Single Bowl Sink w/ 2 Covers
- · Drive On Wheel Well
- Electric Bed w/ Sofa (T251, T271, T282, T283)
- Exterior Marine Grade Speakers
- EZ Lube Axles & Self Adjusting Brakes
- Family Message Center w/ Electronic Charging Stations Power Awning (SLR Models) (Bedroom & LR)
- Full Extension Metal Drawer Guides
- Chef's High-Rise Spring Faucet

- Fully Insulated 2" Floor w/ 5/8" Tongue & Groove Marine Decking
- Generator Prep (SLC)
- Built In Generator (SLR)
- Microwave w/ Carousel
- Oversized Kitchen Window
- Single Electric Bed (T242) (OPT T211 & T181)
- Residential 60" x 80" Queen Bed (N/A T181 & T211)

POPULAR OPTIONAL EQUIPMENT:

- 15k BTU Air Conditioner
- 200W Solar Power & LED Light Pkg
- 1500W "Go Power" Inverter
- Additional 60 gal Fresh Water (NAT181, T211)
- Electric Pass Through Dinette
- Tankless Water Heater (SLC)
- Aluminum Wheels (4)
- Carpet Kit
- Pleated Window Shades

- STD T242, & T271)
- Flipped Axles
- Kicker Audio Sound System
- LED TV
- Power Tongue Jack
- Retractable Roof Ladder
- Built In Onan Generator (STD on SLR) Swivel Chairs w/ Bay Window (SLC)
 - Toy Lok Security System
 - Water Heater By Pass
 - LG Solid Surface Countertops

- Glass Shower Enclosure (18'-25' Models, "Power Saver" LED Interior Light Package
 - Ramp Door Patio Cable Kit
 - Ramp Door Playpen
 - Omni-Directional TV Antenna
 - 10 Gal G/E DSI Water Heater (SLR, STD SLR G-Series)
 - Power Stabilizer Jacks (4)
- Stainless Steel Appearance Appliance Pkg Matching Aluminum Spare
 - Grey Fiberglass Exterior Walls (G-Series)
 - Arctic Package R38 Radiant Foil Insulation (Roof & Floor)

Available at your Local Sandstorm Dealer:

G-Series Package MX:

- Aluma Wall Fiberglass Exterior
- Kenwood Audio Sound System
- Pleated Shades
- Power Awning

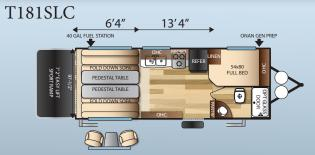
G-Series Package DX:

- Aluma Wall Fiberglass Exterior
- Kenwood Audio Sound System
- Pleated Window Shades
- Fender Skirts
- Radius Auto Mold
- Stainless Steel Package

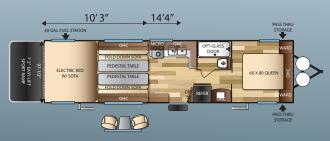
SANDSTORM

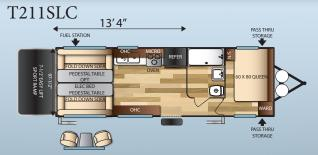
www.ForestRiverInc.com/Sandstorm

FLOORPLANS

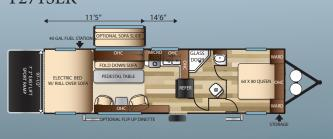


T251SLC





T271SLR

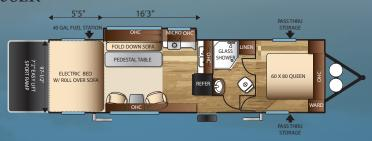




T282SLR



T283SLR



Model	Hitch Weight	Total Weight	GVWR	CCC	Total Length	Total Height	Fresh Water	Grey/Black
T181SLC	911 lbs	6,235 lbs	9,999 lbs	3,726 lbs	25' 7"	12'	106 gal	65/35 gal
T211SLC	979 lbs	6,573 lbs	9,999 lbs	3,426 lbs	27' 3"	12'	106 gal	65/40 gal
T242SLC	1,070 lbs	6,888 lbs	9,999 lbs	3,073 lbs	30' 4"	12' 3"	106 gal	65/40 gal
T251SLC	1,207 lbs	7,177 lbs	9,999 lbs	2,784 lbs	30' 7"	12' 3"	106 gal	65/40 gal
T271SLR	1,092 lbs	7,712 lbs	9,999 lbs (G-Series 10,995 lbs)	2,249 lbs	33'	12' 7"	106 gal	65/40 gal
T282SLR	1,147 lbs	7,907 lbs	12,100 lbs	4,155 lbs	35'	12' 7"	106 gal	65/40 gal
T283SLR	1,354 lbs	8,824 lbs	12,100 lbs	3,276 lbs	36' 4"	12' 7"	106 gal	65/40 gal





A Berkshire Hathaway company.