

When we say

Made to Fit

we mean it.

With so many unique models available, Thor Motor Coach motorhomes are priced to fit anyone's budget – from families buying their first motorhome to full-timers looking for a roaming "dream home".

No matter how you choose to spend your time or your money, there's a TMC motorhome that fits your needs.

Welcome to the **Windsport**, the motorhome that is *Made to Fit* your endeavors.







Relax & Unwind

Thanks to a bed that was inspired by your own, **Windsport** bedrooms boast a Denver Mattress[®] and stylish design.

You can also find plenty of areas to relax, unwind and get a good night's rest for the next day's endeavors.



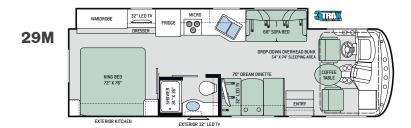






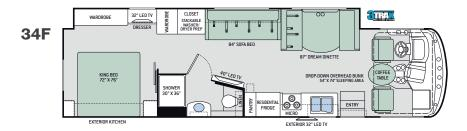


Floor Plans

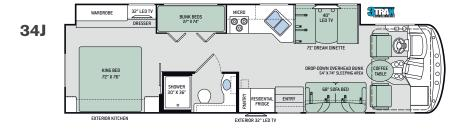




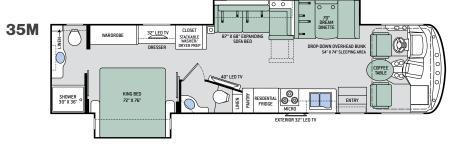












Specifications

	29M	31 S	31 Z	34F	34J	34P	35M
Chassis	Ford	Ford	Ford	Ford	Ford	Ford	Ford
Gross Vehicle (GVWR)	18,000	18,000	18,000	22,000	22,000	22,000	22,000
Gross Combined (GCWR)	23,000	23,000	23,000	26,000	26,000	26,000	26,000
Wheel Base	190"	190"	208"	242"	242"	242"	242"
Exterior Length (w/o ladder)	30'-8"	31'-6"	32'-9"	36'	35'-7"	36'	36'-9"
Exterior Height (w/ AC)	12'-2"	12'-2"	12'-2"	12'-2"	12'-2"	12'-2"	12'-2"
Exterior Width (w/o mirrors)	99"	99"	99"	99"	99"	99"	99"
Interior Height (living area)	84"	84"	84"	84"	84"	84"	84"
Awning Size	18'	18'	15'-6"	18'	18'	20'	18'
Fuel (gal)	80	80	80	80	80	80	80
LPG (lbs)	88	88	88	88	88	88	88
Fresh Water (gal)	50	50	50	50	50	50	50
Waste Water (gal)	50	24.5	26	40	40	40	40F-29R
Gray Water (gal)	40	44	47	40	40	40	40F-44R
Water Heater (gal)	6	6	6	6	6	6	6
Furnace (BTUs)	35,000	35,000	35,000	35,000	35,000	35,000	35,000
Exterior Storage Capacity (cu. ft.)	64 / 90 [†]	67 / 91 [†]	143	111 / 147 [†]	116 / 152 [†]	105 / 142 [†]	113

Interior Decor



FUSION GREY



GOLDEN MINK



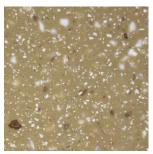
TOFFEE DELIGHT



BRAZILIAN CHERRY




SYDNEY MAPLE



KITCHEN COUNTERTOP



DINETTE COUNTERTOP



COUNTERTOP



RESIDENTIAL VINYL FLOORING

Exterior Graphics



LAKESHORE THOS



WINDSWEPT WHDE



HARBOR MIST PARTIAL-PAINT THOS



MOONBEAM PARTIAL-PAINT WHDE

Meals Your Way, While You're Away

Whether you're preparing a home cooked meal or storing leftovers from that great local restaurant, the well-equipped kitchen will keep you happy and healthy. The **Windsport** features a gas cooktop with oven, microwave, plenty of storage and Dream Dinette® Booth.













Features

CONSTRUCTION & EXTERIOR

- Ford® F-53 Chassis 6.8L Triton® V10 Engine, 320HP, 460 lb.-ft. Torque - TorqShift® 6-Speed Automatic with Overdrive Transmission
- One-Piece Fiberglass Front & Rear Caps
- HD-MAX® Exterior with Graphics Package
- Exterior MEGA-Storage[™] Compartment (31Z)
- Rotocast Storage Compartments
- Side-Hinged Flush Mount Radius Compartment Doors (In Select Areas)
- Automatic Leveling Jacks with Touchpad Controls
- Power Patio Awning with Integrated LED Lighting
- 3TRAX® Wall Slide System (29M, 34F & 34J)
- Pet-Link™ Multi-Purpose Tie-Down
- Electric Entry Step
- Roof Ladder
- Frameless Windows
- 8,000-lb. Trailer Hitch with 7-pin Round Connector

CONSTRUCTION & EXTERIOR OPTIONS

- Partial Paint on HD-MAX® Exterior with Graphics Package
- Frameless Dual Pane Windows

AUTOMOTIVE & COCKPIT

- Touchscreen AM/FM Dash Radio with CD Player, Bluetooth® & Back-Up Monitor
- Heated/Remote Exterior Mirrors with Integrated Side View Cameras
- Reclining/Swivel Leatherette Captain's Chairs with Stow-Away Coffee Table
- Emergency Engine Start Switch
- Power Privacy Shade on Windshield
- Dash Workstation with 110-volt & 12-volt Outlets

- 19.5" Tires with Stainless Steel Wheel Liners
- Valve Stem Extenders on Rear Wheels

AUTOMOTIVE & COCKPIT OPTION

Power Driver's Seat

INTERIOR

- Rubber Tread Entry Steps with Lighted Step Well
- Residential Vinyl Flooring Throughout
- 84" Interior Ceiling Height
- LED Lighting
- Ceiling Ducted Air Conditioning System
- Raised Panel Upper Cabinet Doors with Nickel Finish Hardware & Glass Inserts on Select Doors
- Super-Sized Dream Dinette® Booth (34F)
- Dream Dinette® Booth (N/A 34F)
- Leatherette Sofa (N/A 35M)
- Leatherette Expanding Sofa (35M)
- Window Privacy Shades

KITCHEN

- Double Door Refrigerator (29M, 31S & 31Z)
- 11 cu. ft. Residential Refrigerator with Ice Maker (34F, 34J, 34P & 35M)
- 3-Burner Gas Cooktop with Oven
- 30" Over-the-Range Microwave Oven
- Decorative Glass & Tile Backsplash
- Solid Surface Countertops with Designer Backsplash & Pressed Laminate Dinette Countertop
- Large Double Bowl Sink with Single Handle Faucet & Pull-Down Sprayer
- Countertop Extension (31S & 34P)
- Flip-Up Countertop Extension (31Z & 34P)
- Pantry (31S, 34F, 34J, 34P & 35M)

KITCHEN OPTION

12-volt Attic Fan with Cover

BEDROOM & BATHROOM

- Denver Mattress® King Size Bed (29M, 34F, 34J, 34P & 35M)
- Denver Mattress® Queen Size Bed (31S & 31Z)
- Designer Headboard, Bedspread & Pillow Shams
- Bunk Beds in Hallway Slideout (34J)
- Power Drop-Down Hide-Away Overhead Bunk with Cotton Cloud™ Mattress & Bunk Ladder
- Foot Flush Porcelain Toilet
- Shower with Glass Door

BEDROOM & BATHROOM OPTION

 12-volt Attic Fan with Cover in Bedroom (29M, 31S & 31Z - N/A when Rear A/C is Optioned)

ENTERTAINMENT

- 32" LED TV in Living Area (29M & 31S)
- 40" LED TV in Living Area (31Z, 34F, 34J, 34P & 35M)
- Blu-Ray Player in Living Area
- 13" & 24" LED TVs & DVD Player in Bunk Bed Area (34J)
- 32" LED TV in Bedroom
- Exterior 32" LED TV
- Speaker in Sofa Overhead
- Cable TV & HDMI Ready
- Digital TV Antenna
- Bluetooth® Coach Radio System in Bedroom with Exterior Speakers
- Power Charging Center for Electronics
- Exterior Kitchen with 2.6 cu. ft. Refrigerator, Sink & Portable Gas Grill (29M, 31S, 34F, 34J & 34P)

ENTERTAINMENT OPTIONS

 Storage Area with Shelf IPO Exterior Kitchen (29M, 31S, 34F, 34J & 34P)

ELECTRICAL & PLUMBING

- Onan® RV QG 4000 Gas Generator (29M, 31S & 31Z)
- 30-amp Detachable Shoreline Power Cord (29M, 31S & 31Z)
- 50-amp Detachable Shoreline Power Cord, 13,500 BTU Rear Roof Air Conditioner, and Onan® RV QG 5500 Gas Generator (34F, 34J, 34P & 35M)
- Second Auxiliary House Battery
- Battery Tray that Holds up to Four Batteries (34F, 34J, 34P & 35M)
- 1000-watt Inverter (29M, 31S & 31Z)
- 1800-watt Inverter (34F, 34J, 34P & 35M)
- Automatic Generator Start (34F, 34J, 34P & 35M)
- 13,500 BTU Front Roof Air Conditioner
- Battery Disconnect Switch
- 6-gallon DSI Gas/Electric Water Heater
- Water Heater Bypass System
- Enclosed & Heated Holding Tanks (N/A 29M)
- Enclosed Holding Tanks with Heat Pads (29M)
- Black Tank Flush System
- Stackable Washer/Dryer Prep (34F, 34P & 35M)
- Outside Shower
- Systems Control Center
- Rapid Camp® Wireless Control System

ELECTRICAL & PLUMBING OPTIONS

- 50-amp Detachable Shoreline Power Cord. 13.500 BTU Rear Roof Air Conditioner, and Onan® RV QG 5500 Gas Generator (29M, 31S & 31Z - 12-volt Attic Fan in Bedroom N/A)
- 15.000 BTU (IPO 13.500) Front Roof Air Conditioner (29M, 31S & 31Z - N/A when Rear A/C is Optioned)

IMPORTANT-PLEASE READ: This brochure reflects product design, fabrication, material, components and specifications at the date of printing, which date is disclosed below. Please visit us online at ThorMotorCoach.com or consult with your selling dealership for the latest in standards, options, specification and technical information. Photographs in the brochure may depict optional equipment or may only be available in certain floor plans. Components, appliances and the chassis may have been manufactured in a calendar year before the vehicle's designated model year. All capacities are approximate. The actual length of the vehicle may differ from that indicated in the brochure due to variances in the manufacturing processes and/or installed components. All dry weights are based on standard model features and do not include optional features or equipment. Component part and appliance manufacturers issue limited warranties covering portions of the vehicle not covered under the limited warranty we issue. Copyright Thor Motor Coach, Inc. © OH 01/04/17

YOUR LOCAL THOR MOTOR COACH DEALER







Made to fit.

thormotorcoach.com/windsport









