D A M O N

# CHALLENGER

MOTOR COACH




Challenging the idea that luxury has to cost a fortune.


## CHALLENGING THE IDEA THAT L



## UXURY HAS TO COST A FORTUNE.

















## S'S INTERIOR IS STRIKINGLY BEAUTIFUL. L BEAUTY IS ITS PRICE.



Damon's Dream Dinette converts from a beautiful flipping action. It can even be done with one hand. The result is additional sleeping space when family

heated, automotive-style exterior power mirrors

An enormous pass-through storage compartment in Challenger's full basement lets you bring along just about everything you would ever need - including

cockpit with full-function remote, antenna booster

gold standard of generators and is now standard on Challenger. It's quieter, easier to service and more

There's added quality of the beautiful antique brass kitchen and bath fixtures, cabinet door pulls and knobs

with no seams that assures long life and durability.

safety and convenience.

Challenger's 60-amp converter-charger helps run more appliances for added convenience, plus assures long life and fast recharging cycles.

## IN A CLASS BY ITSELF.

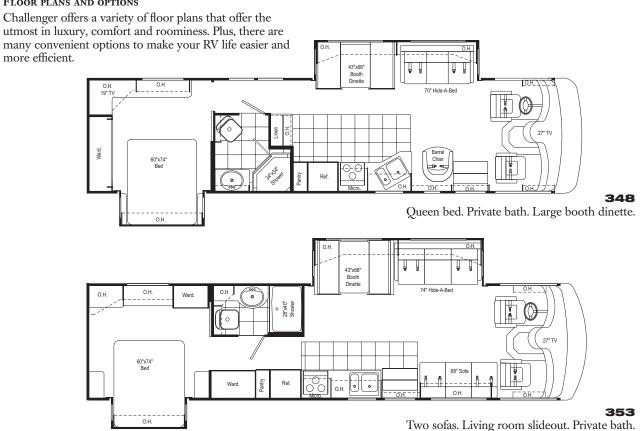
#### **PAINT**

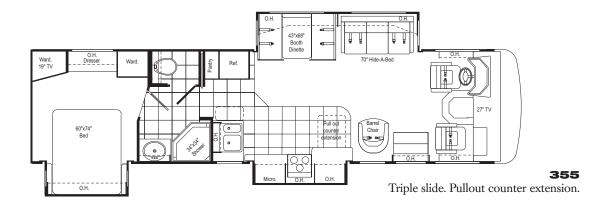
Choose from clean, bold design packages. Few other motorhomes in Challenger's class offer this many choices. Whichever one you choose, it's sure to turn heads.





#### FLOOR PLANS AND OPTIONS





#### Décor

Challenger offers several decorative environments including your favorite fabrics, solid woods and window treatments. All are designed to provide you with a color coordinated look that's high-fashion and all-comfort.







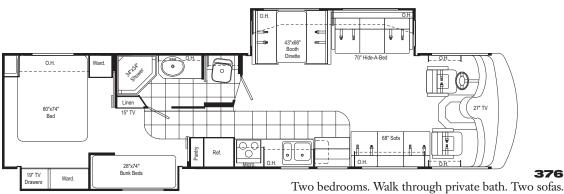
MALABAR HEIGHTS





PARADISE PARK DARK OAK HONEY MAPLE





### CHALLENGER STANDARD SPECIFICATIONS AND FEATURES

#### **EXTERIOR**

Fog lights

Wide-body design

Radius-cornered domed TPO roof

Rear ladder

Aerodynamic front and rear fiberglass caps

Side-mounted patio awning

Side-mounted awning over slideout(s)

White smooth fiberglass exterior with deluxe graphics

Locking exterior storage doors

White-trimmed, radius-topped entrance door with deadbolt lock and blacktrimmed, clear window with shade

Black-framed, radius-corner slider windows

Patio light

Easy-to-clean, lighted, rotocast storage compartments

Full basement pass-through storage Gas strut-supported storage doors

#### CHASSIS

Automatic one touch leveling jacks with touchpad controls

Front and rear mud flaps Stainless-steel wheel liners

Trailer hitch

(5,000 tow lbs./500 tongue lbs.)

Emergency start circuit

Under-hood light

Automatic transmission with overdrive Layer of neoprene vibration dampener

#### **ENTRY**

Electric exterior entrance step Battery access in stairwell

#### COCKPIT

Vinyl covered dash with pod Electronically controlled dash air conditioning

AM/FM/CD player (single disc, in-dash)

Cruise control

Tilt steering wheel

Map lights (single pancake)

Dash fans

Tinted wraparound windshield

Windshield privacy shade

Side-mounted power mirrors

Reclining swivel captain's chairs 3-point, wall-mounted seat belts

Sun visors

7" Backup monitor system with audio Drink holders

#### LIVING AREA

Barrel chair(s) (n/a on 353 & 376)

Hide-a-bed

Sofa bed (passenger side) (353 & 376 only)

Lambrequin window treatments

Day/night shades (except kitchen or bunk beds)

100% nylon carpeting with stain treatment and padding

27" color TV in cockpit overhead with full-function remote, antenna booster and jack

Video package (VCR/DVD player and control center

Soft-touch padded vinyl ceiling

#### **KITCHEN**

Refrigerator: flush-mounted, double-door Refrigerator: raised-panel, solid wood front (dark oak or honey maple)

3-burner range and oven

Folding range cover

Microwave oven

Lighted power range hood

Monitor panel with LPG readout

Wallpaper border

Ball bearing drawer guides

Sink cover

Vinyl tile flooring

Solid wood, raised-panel cabinet doors throughout (upper and lower)

Dream Dinette

#### **BEDROOM**

Standard mattress

Bedspread and pillow shams with pillows

Bunk beds (376 only)

TV area and jack

19" color TV

15" LCD color TV (376 only)

Pin-up liahts

Overhead cabinet in bedroom slideout (n/a on 370)

#### **BATHROOM**

Vinyl tile flooring

Shower with surround

Shower door

Skylight in shower

Power vent

Foot-flush toilet

Wallpaper border

#### UTILITIES

Air conditioner: 13,500-BTU ducted central (front)

Air conditioner: 13,500-BTU ducted central (rear)

Remote thermostatically controlled air conditioning

Furnace: 35,000-BTU electronic ignition, floor-ducted

Water heater: 6-gallon gas with electronic ignition

Water heater bypass kit

Generator: 5.5 kW Onan® Marquis Gold™

Converter: 60-amp

Dual 6-volt auxiliary batteries

Battery disconnect

50-amp, 120-volt service

Enclosed heated potable and holding

Black water tank flush

Telephone hookup

Cable TV/satellite hookup

Pre-wired for roof-mounted satellite dish

Exterior TV prep

Exterior GFCI receptacle

Carbon monoxide detector, LP gas and smoke detectors



Challenger's Carrier® roofmounted air conditioner is run by this programmable remote-control thermostat.

#### POPULAR OPTIONS

Partial paint package

Upgraded high-gloss sidewall

Black-framed, dual-pane windows

Computer tray on passenger side

Driver's door with slider window

Corner-mounted power mirrors with heat Ultra-leather, reclining swivel captain's

Euro recliner with leather seating surface and ottoman (n/a on 353 & 376)

Hide-a-bed (faux leather)

Sofa (faux leather) (353 & 376 only)

Upgraded innerspring mattress

Refrigerator: large flush-mounted, double-door

Freestanding dinette with two chairs

Two folding chairs (optional with freestanding dinette)

Fantastic® power vent

Computer table IPO chair (optional on 372) Water heater: 6-gallon gas/electric with

electronic ignition Exterior shower

A cavernous cargo area lets you bring everything you'll ever need on the road.

#### WEIGHTS AND MEASURES 348 353 355 370 372 376 Workhorse/Ford Workhorse/Ford Chassis Workhorse/Ford Workhorse/Ford Workhorse/Ford Workhorse/Ford Wheelbase 228 228 228 242 242 242 Overall length 36'1' 36'1' 36'1' 37'0' 37'7 37'7 Overall width 101" 101" 101" 101" 101" 101" Overall height with AC 12'0" 12'0" 12'0" 12'0" 12'0" 12'0" Std. weight (approx. lbs.) 17.256/17.206 17.236/17.186 17.957/17.515 18,091/18,035 18,361/17,940 18.308/17.984 GVWR 20.7K/20.5K 20.7K/20.5K 20.7K/20.5K 22K 22K 22K **GCWR** 26K 26K 26K 26K 26K 26K Fresh water (approx. gal.) 71 71 71 71 71 71 Grey/black water (approx. gal.) 53/53 53/53 53/53 78/53 53/53 53/53 LP (lbs.) 104 104 104 104 104 104 Sleeping capacity 4 5 4 4 4 6 Exterior storage capacity (cu. ft.) 200 166 200 216 169 225 20 19 10 20 15 Interior drawers 15 13.5 95 Interior drawer capacity (cu. ft.) 13 9 13 11 Fuel capacity (approx. gal.) 75 75 75 75 75 75

CHASSIS

Quality construction starts with the chassis And Challenger uses only the finest: Either a robust, rugged Ford® or Workhorse® chassis, depending on the floorplan you choose.







P.O. Box 2888 • Elkhart, IN 46515 Customer Service: 800-860-3812 Sales Department: 800-860-5658 www.DamonRV.com



DC 8/06 © 2006 Damon Motor Coach Printed in U.S.A.