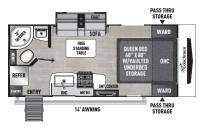


# FREEDOM EXPRESS ULTRA LITE TRAVEL TRAILERS

Freedom Express Ultra Lite Travel Trailers are loaded with industry leading features in an affordable, value-packed RV, designed to be towed by today's midsize SUVs and half-ton vehicles. You're sure to find a floorplan that suits your style, whether you are going it alone, or taking the whole family.




192 RBS EXTERIOR LENGTH 22'5"



226 RBS EXTERIOR LENGTH 24'9"



238 BHS EXTERIOR LENGTH 25' 9"



246 RKS EXTERIOR LENGTH 28' 2"



252 RBS EXTERIOR LENGTH 29'7"



258 BHS EXTERIOR LENGTH 29' 6"



259 FKDS EXTERIOR LENGTH 29' 10"



274 RKS EXTERIOR LENGTH 31' 10"



288 BHDS EXTERIOR LENGTH 32' 9"



292 BHDS EXTERIOR LENGTH 33' 4"



294 BHDS EXTERIOR LENGTH 33' 10"



interior height throughout results in taller slide rooms and 22" overhead kitchen cabinet storage space.

298 FDS EXTERIOR LENGTH 35' 5"



320 BHDS EXTERIOR LENGTH 36' 10"

AZD DEL CNBOARD  Azdel Onboard RV composite panels create a durable, lightweight, water and temperature resistant, odorless and environmentally friendly wall that will increase the life of your RV.	AZDEL  O Interior décor  Aluminum frame & polystyrene core	22"

ULTRA LITE TRAVEL TRAILERS	192 BS	226 RBS	238 BHS	246 RKS	252 RBS	258 BHS	259 FKDS	274 RKS	288 BHDS	292 BHDS	294 BHDS	298 FDS	320 BHDS
UVW (LBS.)	4,418	5,368	5,314	5,300	5,822	6,108	6,494	6,640	TBD	6,772	6,824	7,200	8,228
HITCH WEIGHT (LBS.)	490	628	694	638	672	758	752	874	864	734	936	844	1,092
CARRYING CAPACITY (LBS.)	1,582	2,232	2,286	2,100	1,778	1,492	2,506	2,360	TBD	2,728	2,176	1,800	2,272
EXT. LENGTH (INCL. BUMPER TO HITCH)	22' 5"	24' 9"	25' 9"	28. 5	29' 7"	29' 6"	29' 10"	31' 10"	32' 9"	33' 4"	33' 10"	35' 5"	36' 10"
EXT. HEIGHT (INCL. A/C)	10' 7"	11' 0"	11' 1"	11' 0"	11' 1"	11' 1"	11' 3"	11' 1"	11' 1"	11' 1"	11' 1"	11' 3"	11' 3"
INT. HEIGHT (COACH)	81"	81"	81"	81"	81"	81"	81"	81"	81"	81"	81"	81"	81"
AWNING LENGTH	14'	14'	18'	18'	20'	18'	18'	18'	20'	18'	20'	20"	20'
WATER CAP. (GAL.) FRESH/GREY/WASTE	50/35/35	50/35/35	50/35/35	50/35/35	50/35/35	50/70/35	50/70/35	50/70/35	50/35/35	50/35/35	50/70/35	50/35/35	50/70/35
TIRE SIZE	ST205/75R14D	ST205/75R14D	ST205/75R14D	ST205/75R14D	ST205/75R14D	ST205/75R14D	ST225/75R15E						

# LIBERTY/MAPLE LEAF EDITION TRAVEL TRAILERS

Combine luxury amenities with popular floorplans in an affordable, value-added package designed for easy towing by today's midsize SUVs and half-ton vehicles.





**324 RLDSLE** EXTERIOR LENGTH 36' 10"

**326 BHDSLE** EXTERIOR LENGTH 36' 10"

# VAULTED BED STORAGE

MORE STORAGE THAN EVER BEFORE

Pack up and go! Easy to lift vaulted queen bed storage includes drawers and under drawer shoe cubbies. (Not available on slide out beds and SE models.)



## QUICK CONNECT GAS GRIDDLE

Sidewall mount table and 24" x 48" outdoor table included on all Ultra Lite and Liberty/Maple Leaf travel trailers.



# **SELECT EDITION**

Freedom Express has combined our most popular features and floorplans to create these Select Edition value added models. They come complete with private master bedrooms, seamless kitchen counters, entertainment towers and our signature vacuum bonded Azdel sidewall construction.

### **Select Toy Hauler**



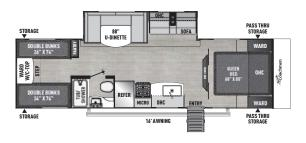




17 BLSE EXTERIOR LENGTH 20' 3"

**20 SE** EXTERIOR LENGTH 24' 6"

22 SE EXTERIOR LENGTH 24' 10"







29 SE EXTERIOR LENGTH 33' 4"

LIBERTY/MAPLE LEAF TRAVEL TRAILERS	324 RLDSLE	326 BHDSLE
UVW (LBS.)	8,624	8,396
HITCH WEIGHT (LBS.)	1,112	1,156
CARRYING CAPACITY (LBS.)	1,876	2,104
EXT. LENGTH (INCL. BUMPER TO HITCH)	36' 10"	36' 10"
EXT. HEIGHT (INCL. A/C)	11' 4"	11' 3"
INT. HEIGHT (COACH)	81"	81"
AWNING LENGTH	10', 12'	11', 8'
WATER CAP. (GAL.) FRESH/GREY/WASTE	50/35/35	50/70/70
TIRE SIZE	ST225/75R15F	ST225/75R15F

31 SE EXTERIOR LENGTH 35' 6"

SELECT EDITION	17 BLSE TOY HAULER	20 SE	22 SE	29 SE	31 SE
UVW (LBS.)	3,596	4,160	4,338	6,218	7,172
HITCH WEIGHT (LBS.)	508	512	576	642	884
CARRYING CAPACITY (LBS.)	2,304	1,840	1,840	2,782	2,328
EXT. LENGTH (INCL. BUMPER TO HITCH)	20. 3	24' 6"	24' 10"	33' 4"	35' 6"
EXT. HEIGHT (INCL. A/C)	10' 8"	10' 7"	10' 8"	11' 1"	11' 3"
INT. HEIGHT (COACH)	81"	81"	81"	81"	81"
AWNING LENGTH	12'	16'	17'	16'	16'
WATER CAP. (GAL.) FRESH/GREY/WASTE	50/35/35	50/35/35	50/35/35	50/35/35	50/35/35
TIRE SIZE	ST205/75R14D	ST205/75R14D	ST205/75R14D	ST225/75R15E	ST225/75R15E

# **SPECIFICATIONS**

# FREEDOM VALUE PACKAGE

//MAPLE LEAF
3" Aluminum Framed Floor with 5/8" Tongue & Groove Decking
Back-Up Camera Prep
Freedom Vaulted Bed Storage (N/A 226, 238, 259, 324 & Select Edition)
Front Rock Guard
Pet Leash/Bottle Opener
Amber LED Entry Light
6 Gal. DSI Gas/Electric Water Heater
15K BTU Roof Air Conditioner
AM/FM/HDMI/USB/Bluetooth Stereo
Two Exterior/Four Interior Speakers
Smart TV
LED Interior Lighting
Night Shades
Wear-Resistant Vinyl Flooring Throughout
Hidden Hinge Cabinetry
Kitchen Backsplash
Stainless Steel Sink
Ducted Furnace and A/C (N/A 192)
Oven with 3-Burner Stove and Glass Top
Double Door Refrigerator
U-Tensil Drawer (N/A 326)
2" Rear Accessory Hitch Prep. 300 lb. Weight Capacity (Excludes 17BLSE)
Power Awning with LED Light Strip
Galvanized Metal Camp Kitchen with Pull-Out U-Tensil Drawer
Friction Hinge Entry Door
81" Interior Height
RVIA
AIR 360+ Amplified Omnidirectional VHF/UHF, FM & WiFi Antenna w/optional 4G LTE Gateway Add-On

# **ULTRA LITE EXPRESS PACKAGE (REQUIRED)**

Power Tongue Jack | Griddle and Side Table | 8 Cu. Ft. Gas/Electric Refrigerator

ULTRA LITE OPTIONS	
50 Amp Service with Second Air Conditioner Prep	Second 15K BTU Roof Air Conditioner Installed
Power Stabilizer Jacks (N/A 192)	Hide-A-Bed Sofa (252, 259, 274, 288, 292, 294, 298)
12V 10 Cu. Ft. Refrigerator	Theater Seats (252, 259, 274, 288, 292, 294, 298)
MEP Fee (REPLACES RVIA)	200 Watt Solar Panel & 30 Amp MPPT Control Charger
CSA Canadian Compliance	Murphy Bed (226, 238 required)

#### LIBERTY/MAPLE LEAF UPGRADED PACKAGE LIBERTY/MAPLE LEAF EDITIONS INCLUDE THE FREEDOM VALUE PACKAGE, PLUS THESE UPGRADES. (LIBERTY/MAPLE LEAF ONLY)

3/4 Gel Coated Fiberglass Cap with Automotive Glass Windshield	Designer Bedspread with Matching Pillows	Two Full-Depth Gliding Drawers under Dinette
Power Stabilizer System	Pull-Out Faucet	LCI ONEControl® Smart Phone App
Liberty/Maple Leaf Graphics	Residential Light over Dinette	Roller Shades
Slam Latch Baggage Doors	Hide-A-Bed Sofa	Electric Fireplace
Enclosed/Heated Gate Valves	Fantastic Fan with Remote	Central Control Panel
Security Light	Solid Surface Kitchen Countertop	

#### LIBERTY/MAPLE LEAF EXPRESS PACK (REQUIRED)

Frameless Windows	50 Amp Service with Second	Griddle and Side Table
riailleless willuows	Air Conditioner Pren	Griddle alla Side lable

#### **LIBERTY/MAPLE LEAF OPTIONS**

Second 15K BTU Roof Air	Theater Seats	200 Watt Solar Panel and 30 Amp
Conditioner Installed	(IPO Hide-a-Bed Sofa)	MPPT Control Charger
12V 10 Cu. Ft. Refrigerator	CSA Canadian Compliance - Inc. CSA	MEP Fee (REPLACES RVIA)

#### **SELECT EDITION PACKAGE**

Alumicage Construction	Ducted Furnace and Air Conditioner (N/A 17BLSE, 20SE)	60" x 80" Queen Mattress with Cover (N/A 17BLSE - 54" x 80")
Vacuum Bonded Walls with Azdel Composite (Interior and Exterior)	AM/FM/HDMI/USB/ Bluetooth Stereo	Oven with 3-Burner Cooktop (N/A 17BLSE)
Radial Tires with Silver Steel Wheels	Freedom Solar Ready	Double Door Refrigerator
Spare Tire	Interior/Exterior Speakers	U-Tensil Drawer (N/A 17BL)
Detachable Power Cord	Pet Leash and Bottle Opener	Microwave
Power Awning	Tufflex PVC Roofing	USB Ports
Tinted Safety Glass Windows	6 Gal. DSI Gas/Electric Water Heater	Bath Skylight
Front Diamond Plate	LED Interior Lighting	Friction Hinge Entry Door
E-Z Lube® Axles	Night Shades	RVIA
Heated/Enclosed Underbelly	Wear-Resistant Vinyl Flooring Throughout	81" Interior Height
Full Walk-On Roof	Hidden Hinge Cabinetry	Winterize Ready Kit
AIR 360+ Amplified Omnidirectiona with optional 4G LTE Gateway Add-O	Stainless Steel Sink	

## **LEISURE PACKAGE**

Power Tongue Jack	LED Awning Light
	Power Tongue Jack

#### **ADDITIONAL OPTIONS**

50 Amp Service with Second Air Conditioner Prep	12V 10 Cu. Ft. Refrigerator	CSA Canadian Compliance - Inc. CSA
200 Watt Solar Panel and 30 Amp MPPT Control Charger	15K BTU Roof Air Conditioner	MEP Fee (REPLACES RVIA)

Second 15K BTU Roof Air Conditioner Installed

GVWR (Gross Vehicle Weight Rating) - is the maximum permissible weight of the unit when fully loaded. It includes all weights, inclusive of all fluids, occupants, cargo optional equipment and accessories. For safety and product performance do NOT exceed the GVWR.

GCWR (Gross Combined Weight Rating) - Is the maximum permissible loaded weight of your motor home and any towed trailer or towed vehicle. Actual GCWR of this vehicle may be limited by the sum of the GWWR and the installed hitch receiver maximum capacity rating; see hitch rating label for detail.

GAWR (Gross Axle Weight Rating) - is the maximum permissible weight, including cargo, fluids, optional equipment and accessories that can be safely supported by each axle.

UVW (Unloaded Vehicle Weight)\* - is the typical weight of the unit as manufactured at the factory. It includes all weight at the unit a safe(s), including full fuel, all fluids and LP Gas. The UVW does not include cargo, fresh potable water, additional optional equipment or dealer installed water, additional optional equipment or dealer installed vehicle weight of the actual unit and the cargo carrying UVW (Unloaded Vehicle Weight)\* - is the typical weight of the unit as manufactured at the factory. It includes all weight at the units axie(s), including full fuel, all fluids and LP Gas. The UVW does not include cargo, fresh potable acidy from the control of the desired water, additional optional equipment or dealer installed accessories.

\*Estimated Average based on standard build optional eaving our facilities.

equipment.

CCC (Cargo Carrying Capacity)\*\*- is the amount of weight available for fresh potable water, cargo, passengers, additional optional equipment and accessories. CCC is equal to GVMYR minus UVM. Available CCC should accommodate fresh potable water (8.3 lbs per gallon). Before filling the fresh water tank, empty the black and gray tanks to provide for more cargo capacity.

The load capacity of your unit is designated by nne load capacity or your unit is designated by weight, not by volume, so you cannot necessarily use all available space when loading your unit. Actual lowing capacity is dependent upon your particular loading and towing circumstances, which includes the GVWR, GAWR and GCWR as well as adequate trailer brakes. Please refer to the Operator's Manual of your vehicle for further towing information.

All information contained in this brochure is believed to be accurate at the time of publication. However, during the model year, it may be necessary to make revisions and Forest River, Inc., reserves the right to make all such changes without notice, including prices, colors, materials, equipment and specifications as well as the addition of new models and the discontinuance of models shown in this brochure. Therefore, please consult with your Forest River dealer and confirm the existence of any materials, design or specifications that are material to your purchase decision. ©2023 Freedom Express by Coachmen, a Division of Forest River, Inc., a Berkshire Hathaway company. All Rights Reserved. 8/23.

#### YOUR COACHMEN FREEDOM EXPRESS DEALER





24/7 EMERGENCY

















