

# **39FKTS**

The 39FKTS is the perfect family destination unit. With spacious sleeping areas, a large living room and abundant storage you are sure to have a great time relaxing!



**39FKTS with Fawn decor** (Shown with optional free standing dinette)

## *39MKTS*

The Catalina 39MKTS is a triple slide couples camper. It has opposing slides in the living area and kitchen to give you even more space! This is your future home away from home.

C B B H



-unus

# 39RLTS

Enjoy your space and want to feel right at home? Then our largest, open concept living area and contemporary layout, the 39RLTS, is for you. The multi-functional island kitchen enhances all your dinner preparation and entertaining needs. With the luxury king size bed, added bedroom storage, and standard washer/dryer prep, the 39RLTS provides all the comforts for when you want to getaway.





### **SUPERIOR STANDARDS**



**Pleated Night Shades** 



Designer Bedroom with Quilted Bedspread, Pillow Shams, Serta Mattress and Custom Headboard



Platinum and Charcoal Exterior





Skylight Above Tub/Shower



**Metal Drawer Guides** 



**Real Wood, Screwed Cabinet** Fascia with Lumber Core Stiles, **NOT Stapled Particle Board** Like Most Brands.



Solid Thermofoil Countertop with Waterfall Edge



40BHTS Exterior Camp Kitchen

### **CUSTOMER VALUE PACKAGE**




Stainless Steel **Appliance Package** 



Multimedia DVD/CD Radio with USB Input



Dual Sink Covers/Cutting **Board Combination** 



Four (4) Stabilizer Jacks



**Kitchen Wall Border** 



**Ceiling Fan in Living Area** 



Solar Panel Prep



10 Gal. DSI Gas/Electric Water Heater



Serta<sup>®</sup> Sleep System Mattress



ABS Tank Cover



Fiberglass Shower with **Sliding Door** 



Antenna with Interior and **Exterior Hook-Ups** 







Two (2) 30 Lbs. LP Tanks w/

## STANDARD AND OPTIONAL FEATURES

#### **Exterior Standard Features**

- Cambered structural steel I-beam frame
- 3/8" Fully decked walk-on roof
- 2" X 3" longitudinal floor joists on approximately 12" centers
- Residential in-floor ducted heat
- 84" Ceiling height destination trailers
- One-piece, seamless, rubber roof material with 12 year warranty
- Easy-Trac electric slide out(s)
- Wall studs on 16" centers
- 1/2" Plywood dinette, bed and bunk platforms
- Roof rafters, constructed of residential-style tapered 5" trusses
- 5/8" Tongue & groove plywood floor decking
- R-7 fiberglass insulation in sidewall, roof & floor
- .024" Aluminum exterior skin with .030 Skirt metal
- Dark tinted (G-20) black framed windows w/safety glass
- Swing arm entry assist handle at main entry
- Radius entry steps
- Superlube™ easy maintenance axles 🤐
- Silver e-coat wheels
- Painted bumper w/drain hose carrier and end caps
- Radius-cornered fiberglass entrance door
- Painted bottom radius skirting
- Amber patio light w/inside switch
- Baggage doors are lockable and radius-cornered
- Grab handle at second entry (per floorplan)
- Rain guttering, molded w/drip spouts
- Polished aluminum fender skirts
- Large bay front windows

#### **Interior Standard Features**

- Grace Cherry interior wood
- Tile look linoleum flooring
- Jack knife convertible sofa with pillows
- Residential furniture
- TV antenna with signal booster
- Cable hook-up with RG-6 coax cabling
- Valance and decorative curtains
- Solid doors throughout all units
- Large dinette tabletop

- Night shades in living area and bedroom
- Single piece thermofoil countertop with Waterfall edge
- Full sized residential refrigerator
- 3-Burner range w/ 9,000 BTU superburner™
- Range hood w/light and exhaust fan
- Microwave oven
- Convenient breakfast bar in all models
- Polished aluminum fender skirts
- Kitchen drawers with full extension metal ball bearing drawer guides
- Easy-view extra large picture window at dinette
- Residential style lighting above dinette w/ wall
  - lyle lighting above unlette w/
- sconces • Silverware drawer
- Under-bed storage, bed lifts easily on gas struts
- Designer decorative headboard
- Skylight above bath and shower
- Shower with glass doors
- Marine toilet with foot flush
- Large sink in bathroom
- Medicine cabinet w/ mirror
- Bathroom exhaust fan
- LED lighting in living room

#### Standard Heat, Water and Power Equipment

- Roto-cast holding tanks
- Washer/dryer prep (39MKTS, 39RLTS, 40FKDS, 40TSWD)
- Auto-ignition furnace with wall thermostat
- 110V G.F.C.I. Protected exterior receptacle
- 50-Amp electric service
- 12V demand water pump
- Systems monitor panel
- Hook-up for city water
- Double 30-lb. propane gas bottles w/ regulator
- Water heater by-pass winterization kit

### **<u>Customer Value Package</u>** (Mandatory Option)

- 13.5K BTU ducted A/C
- 10-Gal. electronic ignition (DSI) gas/electric water heater
- Serta<sup>®</sup> Sleep System mattress

- Decorative wall border in the kitchen
- Multi-Media DVD/CD Radio w/ USB input jack
- TV antenna w/ cable interior/exterior hook-ups
- 30 Lb. propane gas bottles (2) w/ABS cover
- ABS shower surround
- Stainless Steel appliance package
- Sink covers/cutting boards combination (2)
- Stabilizer jacks (4)
- Living room ceiling fan with wall switch

### Additional Options

- 15K BTU ducted A/C
- Second 13.5 BTU A/C
- Heated-enclosed underbelly (N/A non-self contained option)
- Non-Self contained (house type toilet, fresh water tank and pump, no black and gray tanks with a direct dump.)
- Power electric awning with LED
- 32" Flat screen living room TV (must order swing arm bracket)
- Mounted telescoping TV swing arm bracket
- Spare tire w/ carrier & cover
- Full size exterior camp kitchen (40BHTS only)
- Tri-fold hide-a-bed sofa

• Living room fireplace

• Bar stools (2)

Range cover

Detachable hitch

only)

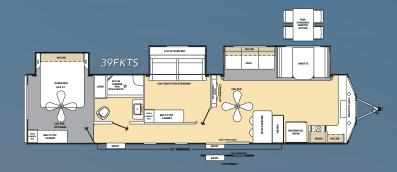
- Free standing dinette w/ extension and chairs
- Outside marine-grade speakers
- Master bedroom ceiling fan with wall switch

More wattage for your cottage audio upgrade
Recliner IPO rocker chair (each) (39MKTS, 39RLTS

• State Seal (Nebraska, Oregon, Washington)

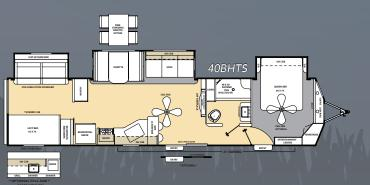
• Coach-Net Roadside assistance

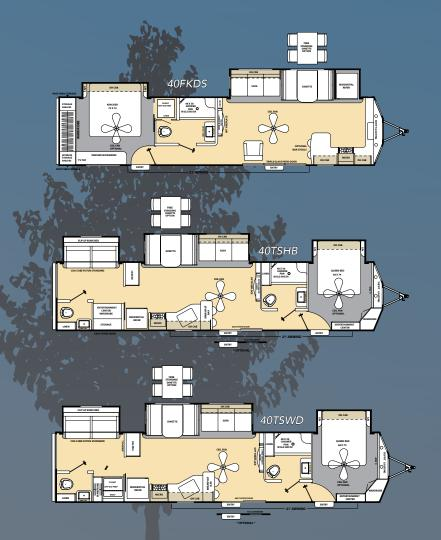
## **FLOORPLANS**











#### **SPECIFICATIONS**

MODEL	39FKTS	39MKTS	39RLTS	40BHTS	40FKDS	40TSHB	40TSWD
UVW	9,540	9,410	9,762	9,670	9,060*	9,740	9,740
Carrying Capacity	1,460	1,590	1,238	1,330	1,940*	1,260	1,260
GVWR	11,000	11,000	11,000	11,000	11,000	11,000	11,000
Hitch Weight	1,110	1,330	1,494	1,130	1,200*	1,190	1,190
Exterior Height (Includes A/C)	11' 8"	11' 8"	11′ 8″	11' 8"	11' 8"	11' 8"	11' 8″
Fresh Water Capacity (gal.)	46	46	44	46	46	46	46
Grey Water Capacity (gal.)	80	80	80	80 ***	80	80	80
Waste Water Capacity (gal.)	40	30	30	40	30	70	70
Awning Length	21′	15′	18′	21′	21′	21′	21′
Wheel Size	15″	15"	15"	15″	15″	15"	15″
Exterior Length	40' 9"	40' 9"	40′ 9″	40′ 9″	40′ 9″	40′ 9″	40′ 9″
Exterior Width	96″	96″	96"	96″	96″	96″	96″
Interior Height (Coach)	84″	84"	84"	84"	84″	84"	84"
Axles	5200 lbs.						

\*Estimated \*\*\*110 with Camp Kitchen

Please see back cover for more information regarding weights



#### Big benefits for new owners

Coachmen is proud to sponsor the largest manufacturer sponsored camping club in North America ... Coachmen Owners' Association (COA). COA provides a broad breadth of value propositions for our owners including: planned trips/ tours and rallies at bulk rate discounts, free trip routing, free campground directory, free Easy RVing magazine, theme park discounts, fuel discounts, mail forwarding, a dedicated COA web site, local and state club activities and Caravan Chapter membership opportunities. Most importantly, COA enhances the Coachmen ownership and RV lifestyle experience. Every new Coachmen RV buyer is eligible for a 1 Year **FREE** membership in the Coachmen Owners' Association. It all adds up to an easy ownership experience!

#### Travel Easy<sup>™</sup> Roadside Assistance

RVing is easier with Coachmen's Travel Easy™ Roadside Assistance provided **FREE** the first year of ownership to those who purchase a New Coachmen RV. Administered



Travel Easy

All information contained in this brochure is believed to be accurate at the time of publication. However, during the model year, it may be necessary to make revisions and Forest River, Inc., reserves the right to make all such changes without notice, including prices, colors, materials, equipment and specifications as well as the addition of new models and the discontinuance of models shown in this brochure. Therefore, please consult with your Forest River, Inc., dealer and confirm the existence of any materials, design or specifications that are material to your purchase decision.

To learn more about Coachmen RV and our products and see how Coachmen is leading the great outdoors, visit www.coachmenrv.com







A Berkshire Hathaway company.



Forest River, Inc. encourages our customers to purchase their Forest River products from a local dealership whenever possible for the following reasons:

- Forest River, Inc. dealers are independently owned and operated businesses so priority service and scheduling is at their discretion and is often provided to customers that purchased their unit at that dealership.
- 2) Purchasing locally allows customers to establish meaningful relationships with a dealer, enhancing the RV experience through assistance with product questions, user tips or RV regulations for your state or country, and much more!
- 3) Canadian customers must meet requirements to bring an RV purchased out of the country to their home. These requirements may involve additional inspections and certifications, taxes and fees. Your local Canadian Dealer is a professional at meeting these requirements.
- 4) Scheduling timely warranty repairs and adjustments through a local dealership provides far greater flexibility and convenience to you, the customer!

It is the goal of Forest River, Inc. that all of our RV owners fully enjoy the RV experience and that customer satisfaction meets or exceeds their expectations!

GVWR (Gross Vehicle Weight Rating) - is the maximum permissible weight of the unit when fully loaded. It includes all weights, inclusive of all fluids, cargo, optional equipment and accessories. For safety and product performance do NOT exceed the GVWR.

GAWR (Gross Axle Weight Rating) - is the maximum permissible weight, including cargo, fluids, optional equipment and accessories that can be safely supported by a combination of all axles.

UVW (Unloaded Vehicle Weight)\* - is the typical weight of the unit as manufactured at the factory. It includes all weight at the unit's axle(s) and tongue or pin and LP Gas. The UVW does not include cargo, fresh potable water, additional optional equipment or dealer installed accessories.

\*Estimated Average based on standard build optional equipment.

CCC (Cargo Carrying Capacity)\*\* - is the amount of weight available for fresh potable water, cargo, additional optional equipment and accessories. CCC is equal to GVWR minus UVW. Available CCC should accommodate fresh potable water (8.3 lbs per gallon). Before filling the fresh water tank, empty the black and gray tanks to provide for more cargo capacity.

\*\* Estimated average based on standard build optional equipment

Each Forest River RV is weighed at the manufacturing facility prior to shipping. A label identifying the unloaded vehicle weight of the actual unit and the cargo carrying capacity is applied to every Forest River RV prior to leaving our facilities. The load capacity of your unit is designated by weight, not by volume, so you cannot necessarily use all available space when loading your unit.

#### YOUR CATALINA DEALER