QUALITY

Winnebago RVs are designed and built around you, with superior craftsmanship, advanced manufacturing technologies and steel-focused construction to enhance safety and reliability.

INNOVATION

From groundbreaking RVs to game-changing features to the spacious floorplans made possible by our SmartSpace™ design, our heritage is unrivaled for continuous industry firsts in vehicle technology and design.

SERVICE

Our carefully chosen dealers are supported by factory training and our advanced parts supply system, while owners benefit from excellent real-world customer support as well as 24/7 access to online technical information.

BELONGING

Winnebago owners are a connected community – some of the friendliest, most knowledgeable and welcoming RVers you'll find anywhere.









BUILT FOR EXTENDED OFF-GRID STAYS



POWER WITH INTELLIGENCE

The Winnebago® x EcoFlow® 5-in-1 Power Hub Pro** streamlines power management and optimizes energy performance while also saving space and reducing weight. System includes:

Inverter - Inverts 48V DC battery power to 120V AC for use with appliances and outlets, up to 3600W output

Inverter Charger - Inverts 120V AC shore power to 48V DC to charge the lithium house battery, up to 3000W input

DC-DC Converter - Converts 48V DC battery power to 12V DC power for RV appliances like water pumps, lighting, and accessories, up to 1000W output

MPPT Solar Charger - Boosts DC solar power to charge the lithium house battery

Alternator Charger - Boosts DC alternator power to charge the lithium house battery

SEASON-EXTENDING INSULATION

When the temperature drops, the adventure continues, thanks to multi-layer gap-free 3M™ Thinsulate™ insulation coverage engineered and optimized for the Revel. Paired with honeycomb composite flooring for an added thermal break, comfort is yours.***



MORE FUN THANKS TO THE SUN

To provide additional off-grid energy, and lessen daily power loss from lights, water pumps, the refrigerator and other electrical devices, the Revel is equipped with 210W solar panels, with an option to add up to 1,600W through portable solar panels.



HYDRONIC HEATING SYSTEM

The Revel is equipped with multi-zone heating and ambient sensors so you can control temperature in the front lounge and bedroom with added convenience of timers and setting schedules.



POWER WITH MUSCLE

Our best-in-class Lithionics® GTO battery has up to 16,800Wh capacity and provides ample power for off-grid adventures. The large capacity means less time charging and searching for shore power.



CHARGE WHILE YOU DRIVE

By simultaneously pulling from dual alternators, this system optimizes high speed charging and provides enough power to run an air conditioner and/or charge batteries at idle. With just 2 hours of driving, the 48V high-output alternator allows you to fully charge both batteries.

*Up to seven days of boondocking capability based on a full charge. Actual boondocking capability varies with conditions such as external environment, vehicle use, vehicle maintenance, and battery age and health.



The Lithionics® external battery management system (BMS) streamlines communication between all of the different charging components for optimal charging. It also includes safety features to regulate and shut off the batteries if any issues arise.



WATER ON THE GO

The Revel's new industry-leading 35 gallon freshwater tank is custom designed and molded by Winnebago to make the most of every square inch. Includes an independent heat loop sensor to help prevent freezing when temps drop below 40 degrees.

^{**}Winnebago® x EcoFlow® 5-in-1 Power Hub Pro is exclusive to Winnebago motorhomes. ***Winnebago recommends following the winter use guidelines and winterization procedures outlined in your own's manual whenever camping in freezing conditions.







Take It Off-Road

Giving you the robust power you need for backcountry adventures, the Revel is built on the all-wheel-drive Mercedes-Benz® Sprinter chassis with a 4-cylinder turbo diesel engine and an overdrive transmission delivering over 330 foot-pounds of torque. Nothing will hold you back.



Prepare For Adventure

When exploration calls, you need your stuff. And the Revel gives you the storage solutions you need to bring it along. The van-top cargo area not only has custom side rails to make sure everything stays safe and secure on the go, but a rear mounted ladder makes access simple and easy.



Light Up The Night

The urge to explore doesn't end when the sun goes down. The Revel comes equipped with dual light bars that throw out 22,000 lumens. So no matter how remote your travels take you, you can safely see the trail ahead.



Ready For Anything

The road less traveled isn't always the smoothest one. So to give you all the trail-grabbing grit you want, check out the custom performance wheel and BF Goodrich® all-terrain tire package. Plus, you can take advantage of the optional RAPTOR® protective coating to make your rig even more durable.













Comfort. Convenience. Cool.

Kick Back In Comfort

Whether the Revel is your homebase for ski, surf or sand, the modern multi-functional lounge delivers. Recline and relax in versatile split seating. A new wall-mounted table gives you the space you need to work remotely, relax with your crew or serve up an off-grid worthy feast.

Cook Where You Want

An improved galley absolutely shines with more counter space, a portable cooktop, and plenty of storage. Keep the door open or take the cooktop out to the exterior drop down table for some al fresco action. Revamped cabinets with compression latches ensure doors and drawers stay put and reduce off-road noise.

No Ordinary Wet Bath

Maximizing comfort and convenience, the bath doubles as a gear closet with a removable shelf and collapsible bins for greater customization. The new middle-split door allows more room to move. And just outside the bath is a new thermal privacy curtain, so you can block off the sleeping area to create two separate living spaces.

Sleep Is Just The Beginning

In compact camper vans, multi-functional space is the key to comfort and convenience. The Revel's power lift bed sports our innovative WinnSleep® mattress technology to create a cozy, comfortable sleep space. And below the power lift bed? An upgraded gear garage with flexibility and durability to store all your gear, including new cabinet storage and multiple L-track bases.









One of the best parts of owning a Winnebago product is the community of owners. Explore upcoming ownerorganized events and join GoLife Community groups to connect with Winnebago owners. Then you never have to go alone.



The GoLife Perks program helps you maximize your RVing experience through access to special offers and discounts that make the RV lifestyle more affordable. With offers on tires, campsites, gear and more, members can save hundreds of dollars per year, allowing you to go more for less.







Get the inside scoop from fellow adventurers. Hear from Winnebago owners on topics like winter camping and how to RV with kids, recommendations on destinations, routes and gear, and how-to guides like choosing tires, you're sure to find stories that will help you imagine how you'll go.

The Winnebago App

Adding to the perks of ownership, our app gives you easy access to how-to guides and videos, owner manuals and finding service, even if you're offline. We're here for you wherever you go.

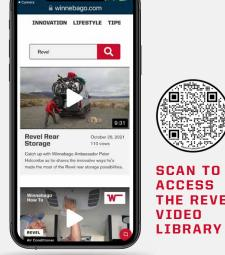


What do you need to know before you go?

And how does that cassette toilet work again?

You'll find the answers to these and many more questions in the Revel Video Library, a collection of informative and how-to videos that explains pretty much everything you need to know about the Revel.

From adjusting seats and lowering (or raising) the bed, to operating major systems, to plumbing and electrical basics - it's all here in the Revel Video Library.





WINNEBAGO

Specifications

WEIGHTS & MEASURES	44E
Exterior Length	19'7"
Exterior Height ¹	10'
Exterior Width	7'5"
Awning Length	9'5"
Interior Height	6'3"
Interior Width	5'9.5"
Freshwater Tank Capacity ² (gal.)	35
Water Heater Capacity (gal.)	Continuous
Cassette Toilet² (gal.)	5
Holding Tank Capacity - Gray ² (gal.)	21
Fuel Capacity (gal.)	24.5
GCWR ³ (lbs.)	13,930
GVWR (lbs.)	9,050
GAWR - Front (lbs.)	4,409
GAWR - Rear (lbs.)	5,359
Wheelbase	144"
Sleeps ⁵	5

Optional Package Upgrade

Interior package upgrade includes Overlander interior décor, removable Chilewich® floor mats (cab and coach), and insulated window coverings

Chassis

Mercedes-Benz® AWD Sprinter Chassis 2.0L high-output, turbo-diesel 4-cylinder, 9-speed automatic transmission w/overdrive

4-wheel ABS brakes

LED high performance headlamps Trailer hitch³ 5.000-lb, drawbar/500-lb, maximum vertical tongue weight

7-pin trailer wiring harness connector Spare tire

OPTIONAL EOUIPMENT

Customized performance wheels and BF Goodrich® T/A® KO2 all-terrain tires

Cab Conveniences

Heated steering wheel

MBUX® touchscreen multimedia infotainment system w/navigation, Wi-Fi hotspot, intelligent voice control, and rear camera

Mercedes me connect vehicle app

Heated cab seats w/single in-board armrest, adjustable lumbar support, adjustable headrest and slide, swivel, and recline

Airbags driver and passenger 3-point seat belts

DISTRONIC PLUS® (adaptive cruise control)

Power assist steering w/tilt and telescoping wheel Power mirrors w/defrost and turn signals

Power door lock w/remote control

Power windows

12-volt powerpoints Sunvisors

Applique package

Rain sensor w/integrated wet wiper system

Auto headlamps w/high beam assist

Active braking assist

Active lane keeping assist Blind spot assist

Attention assist (driver alert)

Traffic sign assist

Dash charging station (wireless, 12V, and USB charge points)

Digital rearview mirror

Folding privacy shades for front and cab door

Interior

LED ceiling lights

Tinted dual-pane euro acrylic windows w/cassette

Front overhead cabinet shelf (cab area)

Systems monitor panel

Deluxe powered ventilator fan w/rain cover RAM® Tough-Track™ mounts throughout

Entry door assist handle w/Ram® Tough-Track™

Roof wiring access port

Heavy duty vinyl flooring throughout Below floor storage (lounge)

Forward facing lounge seat w/two integrated 3-point seat belts w/forward, recline, and slide

adiustments Adjustable, removable table w/storage behind

lounge seat 120V, 12V, USB-A, and USB-C charging ports

OPTIONAL EQUIPMENT 30" x 65" Front cab air mattress w/support base. cordless pump, repair kit, and storage bag

Gallev

High pressure laminate countertop Portable single burner induction cooktop 3.0 cu. ft. (12V) single door compressor-driven refrigerator/freezer

Spice rack

Galley drawer w/counter extension cover (induction cooktop storage)

Stainless-steel sink w/single control faucet and pullout sprayer

Bath

31" x 26" Wet bath

Shower w/wall surround (1) removable shelf

Dual control faucet w/flexible showerhead

Removable clothes rod

Powered roof vent

Robe hooks Shower curtain

Tissue holder

Swiveling cassette toilet

Split bath door w/privacy panel extension (2) collapsible storage containers

Bedroom

Powered roof vent w/rain cover (N/A w/air conditioner

Reading lights

Power lift bed w/WinnSleep® technology and molded pockets w/zip storage below

Under-bed gear garage storage w/strategically placed L-track tie downs

(2) pocket storage nets

Exterior

Side screen door w/magnetic closure

Rear screen door w/blackout panel Porch light w/interior switch

Driver side service light w/interior switch

Fold-down exterior table

Rear mud guards Rear mounted ladder

Luggage rack w/custom side rails and front faring off-road lighting

Tubular alumninum running boards w/ground effect lighting, clearance lighting, and integrated pet leash attachment

OPTIONAL EOUIPMENT

Rack mounted powered patio awning w/Bluetooth®

Heating & Cooling System

Hydronic heating system w/multi-zone heating and LED touchscreen panel

OPTIONAL EQUIPMENT 13.500 BTU A/C

Electrical System

AC/DC load center/converter Coach battery disconnect system

Automatic dual-battery charge control 30-amp. SmartPlug® power cord

Winnebago Power MAX (8.4kWh Lithionics® lithiumion battery w/dual alternator charging capability, Bluetooth® control and pack heating system, EcoFlow® Power Hub Pro (5-in-1 power management controller [3,600-watt inverter, inverter charger, DC-DC converter, MPPT solar charger and alternator charger], touchscreen interface, and 210-watts of solar

OPTIONAL EQUIPMENT

(1) additional 8.4kWh Lithionics® lithium-ion battery

Plumbing

Water center control panel includes all control valves, connection points, and exterior wash **station** (located inside right rear door)

10' sewer hose

On-demand water pump

Heated gray water holding tank (below floor)

Heated freshwater holding tank

Galley drain pump

Winterization package w/labeled valves, courtesy lights, and siphon tube

Safety

LP, smoke, and carbon monoxide detectors Fire extinguisher Ground fault interrupter

Warranty⁴

12-month/24.000-mile basic warranty*

FOOTNOTES

*See your dealer for complete warranty information. All information is based upon the most recent data available. Visit the Winnebago web page - www.winnebago.com - for the most current product information.

- 1. The height of each model is measured to the top of the tallest standard feature and is based on the curb weight of a typically equipped unit. The actual height of your vehicle may vary by several inches depending on chassis or equipment variations. Contact your dealer for further information.
- 2. Capacities are based on measurements prior to tank installation. Slight capacity variations can result upon installation.
- 3. Actual towing capacity is dependent on your particular loading and towing circumstances which includes the GVWR, GAWR, and GCWR as well as adequate trailer brakes. Refer to the chassis operator's manual of your motorhome for further towing information.
- 4. See separate chassis warranty
- 5. Sleeping capacity is the maximum based on a specific floorplan

n/a Not Available

Not all items available in combination. See dealer for details. Because features, specifications, equipment, and options may vary from those highlighted here, the buyer is responsible for confirming with the dealer the features, specifications, equipment, and options included on their specific vehicle. In addition, Winnebago's program of continuous product improvement may result in changes to vehicle specifications, equipment, model availability, and price without notice. Winnebago recommends following the winter use guidelines and winterization procedures outlined in your owner's manual whenever camping in freezing conditions.

EXTERTORS







Selenite WITH GRAPHICS + RAPTOR®


Stealth Grav

DECOR

Overlander



Solstice



Renderings shown. Actual product may vary.

Selenite


FLOORPLAN





Other exterior colors available: Stone Grey and Silver Grey.

All-in-One Lounge Seating Gear Closet and Wet Bath with Integrated 3-pt Seat Belts 31" x 26" i-Function Door Power Lift Bed with Gear Garage Below Integrated/ 49" x 79" L-track



Dotted lines denote overhead storage area. Magenta dashed lines denote cross coach private bath area. Floorplans are representations only and are subject to change. Please contact a certified Winnebago dealer for more information.