VIA





WHY VIA?

Mercedes-Benz® Sprinter chassis

Powered patio awning with LED lighting and metal wrap

New 9" touch screen Infotainment Center with Rand McNally RV GPS

Ultraleather™ furniture

Available Mobileye® collision avoidance system

Available Deluxe FROLI® sleep system

MCD solar/blackout roller shades

Threshold™ Quiet RV entrance door

Available JBL® Premium Audio System

Tankless water heater (25P)



The Diesel Dynamo

Nimble. Peppy. Stylish. As the most compact and efficient Class A diesel motorhome in North America, the Via® is a power-packed, 25-foot coach built on a Mercedes-Benz® Sprinter cowl chassis. The interior takes its design cues from the bold exterior, incorporating features such as a waterfall countertop into a completely

redesigned galley. Entertain family and friends in the 25P with a new dinette that seats six, or take advantage of the versatility of a Flex Bed in the 25T that converts into a king bed or two twin beds in seconds. Say yes to fun and adventure in the go-anywhere Via.







Freedom and flexibility are yours in the 25T with a slideout holding the TrueComfort+ Sofa and a movable pedestal table. In the 25P the BenchMark® dinette includes built-in footrests so it is equally suitable for dining or lounging to watch the HDTV. You'll find the HDTV in both floorplans is positioned to be viewed comfortably from the dinette and the swivel cab seats with additional entertainment provided by a CD/DVD stereo system with Bluetooth®. The entire coach is designed for ease of use and that starts with the OnePlace® systems center. Here you'll find controls for all key systems, including tank levels, water heater switch, battery condition gauge, and a water pump switch. Upgrade to dual-pane windows for added thermal efficiency.































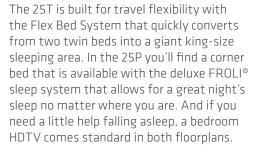
The 25P galley is a feast for the eyes with a waterfall countertop, glass heat shield, and two-tone cabinet doors. An extra-wide countertop in the 25T provides more workspace and allows for a wider window for more natural light and a better view. The microwave/convection oven gives you the flexibility to heat food quickly while also crisping and browning like a traditional oven. You'll also have a two-burner range and a two-door refrigerator/freezer at your disposal to make any meal your heart desires.























Take to the open road with the smooth, peppy, fuel-efficient performance of the Mercedes-Benz Sprinter cowl chassis. It meets today's highest safety standards and is available with the Mobileye collision avoidance system for advanced stopping power when it senses danger. Turn-by-turn navigation is provided by the Rand McNally RV GPS that is built into the Infotainment Center with a 9" touch screen. This robust system includes split screen touch controls for the AM/FM stereo, available SiriusXM® radio, and any Bluetooth connected devices. Give the system even more power by adding the JBL® premium audio speaker system.










Your Via is blessed with a surprising amount of exterior storage space, including a large lighted compartment for your oversized items as well as a storage compartment with straps to secure a pair of golf bags (25P). Glide in and out of the Via through the Threshold Quiet RV entrance door that features a sliding screen door with double seals for a quiet ride. Outside, spend time relaxing beneath the powered patio awning with LED lighting and enjoy the fruits of your travels.























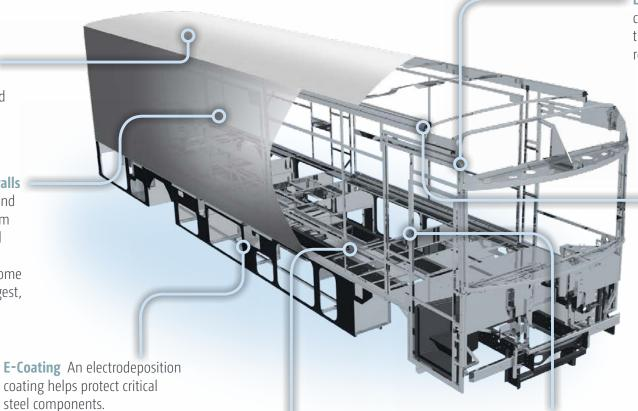




Fiberglass Roof The crowned, one-piece fiberglass roof is backed by a 10-year limited parts-and-labor roof skin warranty.

Thermo-Panel® Sidewalls

By layering fiberglass and high-density block foam insulation with welded aluminum support structures, we create some of the industry's strongest, most durable and lightweight sidewalls.



Laser-Cut Tubing Precision laser cutters create precise joints in structural steel that are stronger and require less welding.

Interlocking Joints Specially engineered interlocking joints connect the floor, sidewalls and roof where competitors often rely on simple screws to bear the weight.

Embedded Steel Metal substructures embedded into the sidewall provide solid attachment points to keep cabinets and appliances mounted securely in place.

Solid Framework Structural extruded aluminum creates an extremely strong and solid structural framework.



Every coach—from our smallest Class C to our largest diesel-pusher model—is built to Winnebago's® legendary SuperStructure® construction design. It's a process developed and refined over more than 50 years of building some of the strongest, most durable coaches in the industry.



Honeycomb











Ultraleather Feature Fabric Vinyl Flooring Bed Cover Laminate Countertop





High-Gloss Marbella





Zinc











Ultraleather Feature Fabric Vinyl Flooring Bed Cover Laminate Countertop











Tidewater











Ultraleather Feature Fabric Bed Cover Vinyl Flooring Laminate Countertop





High-Gloss Marbella





Arrow





Aosta Cherry



High-Gloss Marbella





Choose from five full-body paint options.







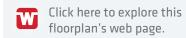


Choose from five full-body paint options.



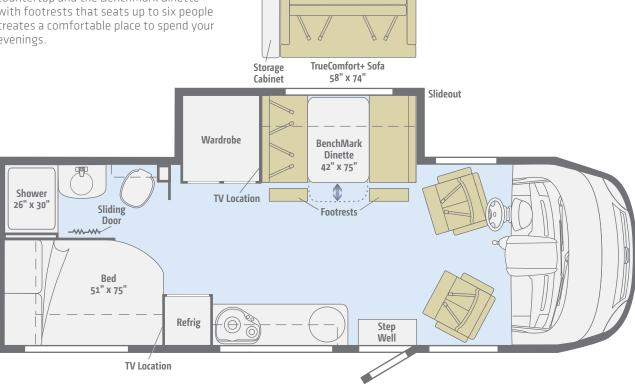






25P

An expanded galley with a waterfall countertop and the BenchMark dinette with footrests that seats up to six people creates a comfortable place to spend your evenings.





Standard Ultraleather

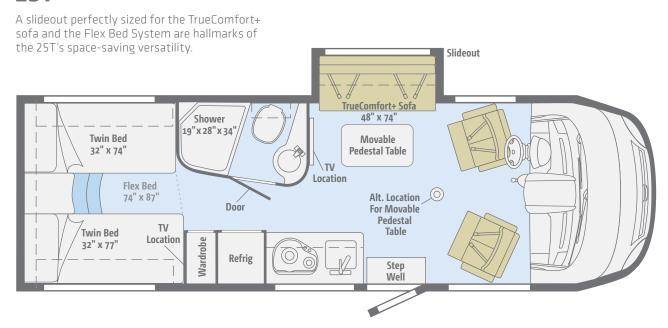
Vinyl

Dimensions shown are for sleeping space only and may vary due to styling differences. Dashed lines denote overhead storage areas. Floorplans and specifications are also available online at WinnebagoInd.com.





25T







WEIGHTS & MEASURES

Length
Exterior Height ¹
Exterior Width ²
Exterior Storage ³ (cu. ft.)
Awning Length
Interior Height
Interior Width
Freshwater Tank Capacity ⁴ (gal.)
Water Heater Capacity (gal.)
Holding Tank Capacity - Black/Gray ⁴ (gal.)
LP Capacity ⁵ (gal.)
Fuel Capacity (gal.)
GCWR ⁶ (lbs.)
GVWR (lbs.)
GAWR - Front (lbs.)
GAWR - Rear (lbs.)
Wheelbase

Available Deluxe Package

Polished stainless steel rocker panel trim, chrome exhaust tip, rearview mirrors and door handles, assist handle

Mercedes-Benz® Sprinter F50 Chassis

3.0L 6-cylinder, 188-hp, turbo-diesel engine, 5-speed automatic Tip Shift transmission, 220-amp alternator

Trailer Hitch⁵ 5,000-lb. drawbar/500-lb. maximum vertical tongue weight w/7-pin connector

Stainless steel wheel liners Slideroom lock system

OPTIONAL EQUIPMENT

Alcoa forged aluminum alloy wheels
Two-point electric stabilizing jack

25P	25T
25'5"	25'5"
10'10"	10'10"
7'6"	7'6"
70	92
16'	16'
6'5"	6'5"
7'3"	7'3"
29	28
Continuous	6
34/40	36/36
13	13
26.4	26.4
15,250	15,250
11,030	11,030
4,410	4,410
7,720	7,720
170"	170"

Cab Conveniences

Large Screen Infotainment Center with Rand McNally RV GPS 9" touch screen color monitor w/split screen function, Rand McNally RV GPS safe & easy routing, amenities & tools, trips & content, turn-by-turn voice guidance, AM/FM radio w/handheld remote, Sirius XM™ (subscription not included), iPod®/iPhone® audio integration, Bluetooth,™ USB, color rearview camera

Cab Seats armrests, adjustable lumbar support, headrest, swivel/slide, recline

Cab lounge seat cushions

Power steering w/tilt wheel

Power door lock w/remote for main entry door

3-point seat belts

Dash appliqué package

Removable 1-piece fitted carpet liner

12-volt powerpoints

Power mirrors w/defrost and built-in sideview video camera system

Cruise control

Chassis/house battery radio power switch Sunvisors

Front wraparound curtain Rearview monitor system

OPTIONAL EOUIPMENT

Mobileye® collision avoidance system

JBL premium audio tuned 180-watt DSP amplifier with 5 speakers including subwoofer

Interior

OnePlace® systems center

Soft vinyl ceiling

Stereo System AM/FM, alarm clock, CD/DVD player, Bluetooth,™ input jack

28" HDTV (25T) **32" HDTV** (25P)

Satellite system ready

LED ceiling lights

MCD solar/blackout roller shades

Amplified digital TV antenna system

Roof vent w/powered ventilator fan (galley) (25T)

Powered ventilator fan w/rain cover, electric lift, remote w/LCD screen, thermostat operation w/exhaust airflow (galley) (25P)

Vinyl flooring throughout

Dual USB charger

OPTIONAL EQUIPMENT

Satellite TV antenna system

Dual-pane coach windows w/built-in screen and shade

Galley

Microwave/convection oven w/touch control

2-burner range top w/glass cover

Norcold® double-door refrigerator/freezer

Stainless steel sink w/glass cover

Laminate countertops

Decorative backsplash

Water filtration system (cold water only)

Bath

Shower 26"x30" (25P)

Shower 19"x28"x34" (25T)

Flexible showerhead

Retractable, self-cleaning shower screen

Skylight

Toilet w/foot pedal and sprayer

Mirror

Powered roof vent (25P)

Powered ventilator fan w/rain cover, electric lift, remote w/LCD screen, thermostat operation w/exhaust airflow (25T)

Molded laminate sink (25P)

Stainless steel sink (25T)

Tissue holder

Towel bar(s) (25P)

Towel ring(s) (25T)

Bedroom

Flex Bed System twin beds/king bed w/foam mattress, pillows w/shams, and access to storage below (25T)

Double bed w/headboard, foam mattress, mattress cover, pillow shams (25P)

24" HDTV

Room divider curtain

OPTIONAL EQUIPMENT

Froli® deluxe sleep system

Exterior

Premium high-gloss sidewall skin

Powered patio awning w/LED lighting and metal wrap

Threshold™ Ouiet RV entrance door

Retractable screen door

Automatic entrance door steps

Lighted storage compartment (in select compartments)

Mud flaps (rear)

Porch light w/interior switch





Stepwell light w/interior switch

Golf bag storage compartment w/framework and straps to secure two golf bags (25P)

Lower front protective mask

OPTIONAL EQUIPMENT

Driver-side door w/power lock and power window

Heating & Cooling System

14,800 BTU air conditioner w/heat pump **20,000 BTU low-profile furnace**

Electrical System

Service Center cable TV input, 30-amp. power cord, portable satellite dish hook-up

AC/DC load center, 45-amp. converter/charger

Auxiliary start circuit

Battery disconnect system (coach)

2 deep-cycle, Group 24 RV batteries Automatic dual-battery charge control

3,600-watt Cummins Onan® MicroQuiet™ LP generator

1,000-watt DC/AC inverter

Exterior AC duplex receptacle

OPTIONAL EQUIPMENT

3,200-watt Cummins Onan diesel generator 100-watt solar panel/battery charger

Plumbing System

Service Center color-coded labels, city water hookup/tank diverter fill, drainage valves, 10' sewer hose, exterior wash station w/lighted pump switch

TrueLevel™ holding tank monitoring system

Tankless water heater w/recirculation pump
(25P)

6-gallon water heater w/electric ignition, 110-volt/LP (25T)

 $\textbf{Winterization Package} \ \text{w/siphon tube}$

On-demand water pump

Permanent-mount LP tank w/remote fill

Water tank fill w/lockable door

Heated drainage system

Sewage pump macerator (25T)

Holding tank flush system

OPTIONAL EQUIPMENT

Tankless water heater w/recirculation pump (25T)

Safety

Child seat tether anchor (25P)

LP, smoke, and carbon monoxide detectors

10 BC fire extinguisher

Ground fault interrupter

High-mount brake lamps

Daytime running lights

Fog lights

Warranty⁷

12-month/15,000-mile basic limited warranty⁸ 36-month/36,000-mile limited warranty on structure⁸

10-year limited parts-and-labor warranty on roof skin $^{\!8}$

EUUTNUTE

- The height of each model is measured to the top of the tallest standard feature and is based on the curb weight of a typically equipped unit. The actual height of your vehicle may vary by several inches depending on chassis or equipment variations. Please contact your dealer for further information.
- Floorplans feature a wide-body design over 96." In making your purchase
 decision, you should be aware that some states restrict access on some or all
 state roads to 96" in body width. Before making your purchase decision, you
 should confirm the road usage laws in the states of interest to you.
- 3. The load capacity of your motorhome is designated by weight, not by volume, so you cannot necessarily use all available space when loading your motorhome
- Capacities are based on measurements prior to tank installation. Slight capacity variations can result due to installation applications.
- Capacities shown are tank manufacturer's listed water capacity (W.C.) Actual filled LP capacity is 80% of listing due to overfilling prevention device on tank.
- Actual towing capacity is dependent upon your particular loading and towing circumstances, which includes the GVWR, GAWR and GCWR as well as adequate trailer brakes. Please refer to the Operator's Manual of your vehicle for further towing information.
- 7. See separate chassis warranty.
- 8. See your dealer for complete warranty information.

NA Not Available

Not all items available in combination. See dealer for details.

Winnebago's® continuing program of product improvement makes specifications, equipment, model availability, and prices subject to change without notice. Published content reflects the most current product information at time of printing. Please consult your dealer for individual vehicle features and specifications.













Let us host Adventure



WGOAdventures.com

Connect with Winnebago (Click one of the following)









Show your Winnebago love with high-quality gifts and wearables.









Apparel | Gifts | Parts | Gear WinnebagoOutdoor.com

Find your style







Welcome to GoLife!

Visit our lifestyle blog for motorhome news, personal travelogues, and community stories. **WinnebagoLife.com**



PROGRAM PROGRAM

We back our motorhomes with best-in-class support both before and after the sale:

- 12-month/15,000-mile basic limited warranty
- 36-month/36,000-mile limited warranty on structure
- 10-year limited parts-and-labor warranty on fiberglass roof
- Complimentary 24-hour roadside assistance program



- TripSaver® Fast Track
 Parts guarantees that
 in-stock warranty parts
 ship directly to your
 dealer within 24 hours
- National dealer service network

For more information: WGOService.com







Join the Club, Join the Fun

Here's the perfect way to begin your life on the road as the owner of a new Winnebago – by joining the exclusive WIT Club. Start your adventure with other fun-loving WIT Club members from across the country and get the most out of your new Winnebago motorhome.



Members enjoy:

- Caravans and rallies
- Newsletters
- Local and state group activities
- RV travel benefits

See more at WITClub.com



Grand National Rally

Each year, thousands of Winnebago owners descend upon Forest City, Iowa. Rally-goers enjoy an unforgettable week reconnecting with friends, taking tours, participating in activities, and more. Join the adventure next July!

WINNEBAGO

CONTACT US

GENERAL INQUIRIES

Corporate Switchboard (641) 585-3535

CURRENT PRODUCT OWNER AND SERVICE-RELATED INQUIRIES

(800) 537-1885 or@winnebagoind.com

NEW VEHICLE SALES INQUIRIES

sales@winnebagoind.com

FAX

(641) 585-6966

POSTAL ADDRESS

Winnebago Industries, Inc. P.O. Box 152 Forest City, IA 50436

STREET ADDRESS

Winnebago Industries, Inc. 605 West Crystal Lake Road Forest City, IA 50436