
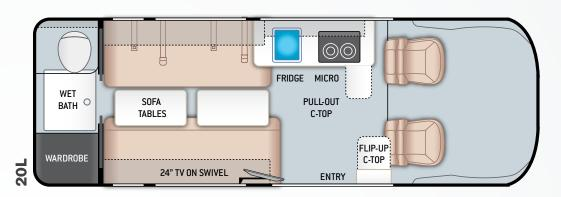
# **SEQUENCE**







CHARCOAL PARTIAL PAINT


SILVER PARTIAL PAINT

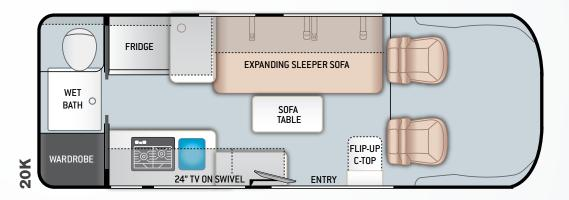


MIAMI DECOR



MIAMI MODERN CABINETRY







Thinking about buying a new coach? Have a question about one of our motorhomes? Trying to find a dealer near you?

Our Coach Link support team is here to help you in your purchase of a new motorhome! This dynamic team focuses directly on helping you find the answers you need to help get you behind the wheel of one of our great new motorhomes. Call 800.860.5658 or visit us online at thormotorcoach.com.

## Featured Highlights

#### **CONSTRUCTION & EXTERIOR**

- ◆ RAM ProMaster® 3500 Window Van
- Thule® Lateral Arm Power Patio Awning with Integrated LED Lighting
- Thule® Roof Ladder and Roof Rack System
- Thule® Bike Rack
- · Sliding Door with Opening Window
- Sliding Screen Door for Entryway
- · Side Steps for Cab and Entry Doors
- \* 3.500-lb. Trailer Hitch with 5-pin Connector

#### **AUTOMOTIVE & COCKPIT**

- Pioneer® 7" Touchscreen Dash Radio with Apple CarPlay™ & Android Auto™
- · Back-up Monitor
- Deluxe Heated/Remote Exterior Mirrors
- Power Windows & Door Locks
- Keyless Entry System
- Cruise Control

- Tilt Leather Steering Wheel with Audio Buttons to Control Dash Radio
- Map Light
- Sunvisors
- 3-Piece Windshield Privacy Shades
- Drink Holders
- · Leatherette Swivel Captain's Chairs
- · Cockpit Floor Mats
- Driver & Passenger Air Bags
- Aluminum Wheels
- Dash Appliqué

#### INTERIOR

- · Residential Vinyl Flooring
- Metal Entry Grab Handle
- · Soft Touch Vinyl Ceiling
- Welformed Interior Wall Panels
- \* TecnoForm® S.p.A. Euro-Style Cabinets with Nickel Finish Hardware
- LED Lighting
- Premium Window Privacy Roller Shades

#### **KITCHEN**

- Single Door 12-volt Electric Refrigerator with Stainless Steel Door Inserts
- Two Burner Gas Cooktop with Glass Cover
- Solid Surface Countertop
- Pop-up Outlet
- Pull-out Countertop Extension
- Glass Protective Cover & Task Lighting Above Cooktop
- Convection Microwave Oven
- · Stainless Steel Single Bowl Sink with Cover & Single Handle Kitchen Faucet with Pull-down Sprayer
- 12-volt Ceiling Vent with Switch

#### BEDROOM & BATHROOM

- · Pedestal Table Base in Bedroom
- Pocket Doors at Bathroom Entry
- · Plastic Foot Flush Toilet
- · Power Bath Vent with Wall Switch

- . Shower with Deluxe Curtain
- Twin Beds with Froli® Sleep System and Adjustable Headrests (20L)

### ENTERTAINMENT

- 24" TV in the Living Area
- USB Charging Ports in the Living Area
- Winegard® ConnecT™ 2.0 WiFi / 4G / TV Antenna
- Cable TV Ready
- HD/DSS Satellite Ready

#### **ELECTRICAL & PLUMBING**

- Onan® RV QG 2800 Gas Generator
- 30-amp Shoreline Power Cord
- Automatic Shoreline-to-Generator Transfer Switch
- · Battery Disconnect Switch
- Two (2) Group 31 AGM House Batteries
- Rapid Camp+® Multiplex Wiring Control

- 190-watt Solar Charging with Solar Controller
- 1.000-watt Inverter
- \* 11,000 BTU Low-Profile Air Conditioner
- ◆ Truma® Combi Eco Hydronic Furnace & Water Heating System
- Holding Tanks with Heat Pads
- 360° Siphon® RV Holding Tank Vent Cap
- · Black Tank Flush System
- 1" Fresh Water Tank Drain
- Outside Shower
- Exterior LP Connection
- Pop-up Outlet in Living Room (20K)
- USB Charger in Bedside Storage (20K)

#### **ELECTRICAL & PLUMBING**

Power Pack Electrical System

For a complete listing of available features. visit thormotorcoach.com/sequence.

	20L	20K
Chassis	RAM ProMaster®	RAM ProMaster®
Gross Vehicle (GVWR)	9,350	9,350
Gross Combined (GCWR)	11,500	11,500
Wheel Base	159"	159"
Exterior Length (w/o ladder)	20'-11"	20'-11"
Exterior Height (w/AC)	9'-5"	9'-5"
Exterior Width (w/o mirrors)	80.3"	80.3"
Interior Height (living area)	75"	75"
Awning Size	12'	12'
Fuel (gal)	24	24
LPG (lbs)	20	20
Fresh/Waste/Gray Water (gal)	26 / 13.5 / 13.3	26 / 13.5 / 13.3
Water Heater (gal)	2.64	2.64
Furnace (BTUs)	14,300	14,300
Hitch Weight Rating (lbs)	3,500	3,500





IMPORTANT-PLEASE READ: This brochure reflects product design, fabrication, material, components and specifications at the date of printing, which date is disclosed below. Please visit us online at ThorMotorCoach.com or consult with your selling dealership for the latest in standards, options, specification and technical information. Photographs in the brochure may depict optional equipment or may only be available in certain floor plans. Components, appliances and the chassis may have been manufactured in a calendar year before the vehicle's designated model year. All capacities are approximate. The actual length of the vehicle may differ from that indicated in the brochure due to variances in the manufacturing processes and/or installed components. All dry weights are based on standard model features and do not include optional features or equipment. Component part and appliance manufacturers issue limited warranties covering portions of the vehicle not covered under the limited warranty we issue. Copyright Thor Motor Coach, Inc. © OH 09/01/2019











