



### What's the Hottest Toyhauler? Toyhaulers.

It's all about ATTITUDE: Attitude offers exceptional innovation, function, and design to meet your expectation for a fun-filled adventure. Whether you play in the dunes with toys, camp in the wild or enjoy the beach, the Attitude is right for you. Eclipse RV built Attitude with you in mind. We offer our customers the ultimate value. Our customer's needs and desires were collectively gathered to create the best toyhauler in the industry. We offer choices, whether it be a lightweight 18-foot toyhauler or a 39-plus-foot luxurious widebody. We have our customers to thank for our growing success: friends are referring friends!





## The Leader in Toyhaulers

Interior Fabric Options:



Fantasy

Chestnut



Platinum

Birch

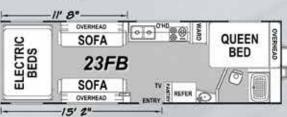
Interior Wood Options:

Walnut











# - Standard Features -

100" Body Design (N/A 25FS, 27SA) 102" Body Design (25FS, 27SA only) 15" Chrome Wheels

Cabinets Screwed Together Double Radius Entry Door Step Deluxe Futon on Electric Bed Electric Beds(2)

(23FB, 24FS, 25FS, 27SA) Exterior Shower Floors - 2" Framed Fold Up Sofa's w/Skirting - Steel (2) Front & Rear Gray Fiberglass

LED Flood Lights: Doorside (2) Rear (2) LED Running Lights Lights: Porch, & Hitch

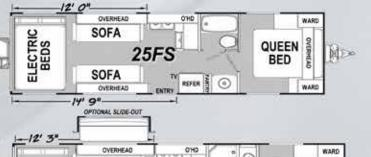
LP Tanks - (2) 20 LBS (19FB, 1 Tank) Mini Blinds

Oven / Microwave / Range Hood Pillow Top Mattress w/Bedspread Powder Coated Chassis Pull Out Faucet (N/A on 19FB) Radius Entry Door Ramp Door - 7', Vacuum Bonded Refrigerator - Large, Double Door Rubber Roof - Seamless, 1-Piece Self-Adjusting Brakes

Self-Adjusting Brakes
Stabilizer Jacks - Rear (2)
Stainless Steel Galley Sink
Stereo AMFM CD w/Outside Speakers
Tie Downs

Tinted Windows, X-Large Water Heater - Gas DSI , 6 Gal





N/A / N/A / /

Optional Upgrades

100 Gal Fresh Water

AJC 15K BTU JPO 13.5K

A/C Living Room - 13.5K BTU

A/C Living Room - 15K 8TU


Aluminum Wheels - 15"

Att-A-Lounge Att.A.Lounge - High Clearance Black Tank Flush Chair - One Extra NA NA / NA / / V V NIA V NIA NIA NIA Dinette IPO Solv willay With Dinette IPO Sofii / / NIA / NIA NIA NIA ectric Awming wrLight NIA NIA / NIA / / xterior TV Bracket & Hookups ront Power Jack enerator - Portable leated Enclosed Tanks LEO Light Bar LP Tanks - Dust 30 LBS edicine Cabinet - Wood/Mirror Picated Shades amp Door Patio Fence Slide-Out Living Room (Doorside) Solar Panel - 10 Watt Spare Tire & Carrier Stabilizer Jacks - Front hermo Pane Windows TV Antenna TV Bedroom TV Living Room USB Charger

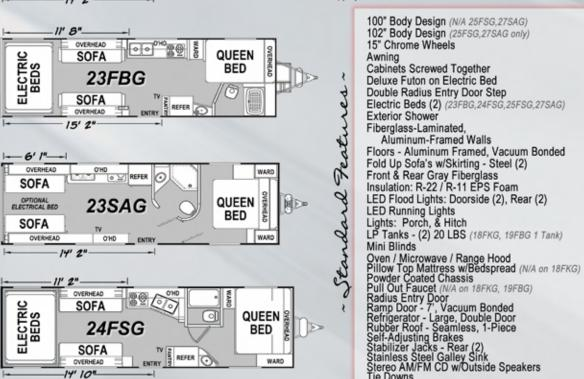
Optional Upgrades 18FKG 19FBG 21SAG 23FBG 23SAG 24FSG 25FSG 27SAG N/A ✓ STD ✓ STD STD STD ✓ ✓ STD ✓ STD STD STD STD A/C Living Room - 13.5K BTU A/C Living Room - 15K BTU ✓ ✓ N/A ✓ N/A N/A N/A N/A A/C 15K BTU /PO 13.5K N/A N/A / N/A / / N/A N/A / N/A / STD STD 1 1 1 1 1 1 1 1 1 1 1 1 1 1 Aluminum Wheels - 15" N/A N/A / / / Aluminum Wheels - 15" Deluxe N/A N/A N/A / N/A / / N/A N/A N/A ✓ N/A ✓ / / / / / / / / Bunk Ladder 1 1 1 1 1 1 1 1 Carpet Kit Chair - One Extra N/A / / N/A / N/A N/A N/A V N/A N/A V N/A V Chairs - 2 IPO Sofa w/Bay Wdw N/A Z Z N/A Z N/A N/A N/A 1 1 1 1 1 1 1 1 . . . . . . . . . Deluxe Fender Skirts ✓ N/A N/A ✓ N/A ✓ ✓ ✓ Dinette IPO Sofa w/Bay Wdv Prive-on Metal Wheel Well 1 1 1 1 1 1 DVD Player / / / / STD / / Electric Awning w/Light 1 1 1 1 1 1 1 1 ✓ ✓ M/A ✓ M/A M/A M/A Electric Bed (One lectric Bed (2nd) N/A N/A N/A N/A N/A N/A N/A N/A Z N/A Z Electric Bed / Dinette Exterior TV Bracket & Hookups / / / / STD / / Fuel Station - 36 Gal Seperator - 4.0 ONAN w/Transfer Sw N/A / / / STD / Generator - Portable V V N/A V N/A N/A N/A N/A Gray Exterior leated Enclosed Tanks 1 1 1 1 1 1 1 1 LED Lights - Interior 1 1 1 1 1 1 1 1 1 1 1 1 1 1 1 1 LED Light Bar LP Tanks - Dual 30 LBS 1 1 1 1 1 1 1 1 1 Medicine Cabinet - Wood/Mirror N/A / N/A / N/A / / N/A N/A N/A / N/A / N/A N/A / Medicine Cabinet - Plastic/Mirror 1 1 1 1 1 1 1 1 1 1 1 1 1 1 1 1 1 Ramp Door Patio Fence Skylight Over Tub N/A N/A / N/A / / Slide-Out Living Room (Doorside) N/A N/A N/A N/A N/A N/A Solar Panel - 10 Watt Solar Panel - 160 Watt Spare Tire & Carrier 1 1 1 1 1 1 1 1 Stabilizer Jacks - Front Tie-Downs - 2 Extra 1 1 1 1 1 1 1 1 TV Antenna / / / / STD / / 1 1 1 1 1 TV Living Room / / / / STD / / TV Living Room - X-Large N/A N/A / / / / / /

> 1 1 1 1 1 1 1 1 1 1 1 1 1 1

1 1 1 1 1 1 1 1

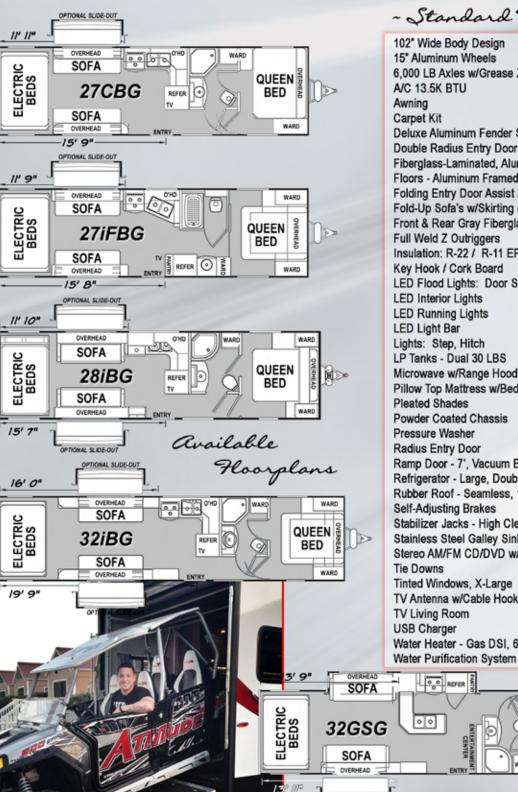


QUEEN



Tinted Windows, X-Large Water Heater - Gas DSI , 6 Gal

ELECTRIC BEDS



OF STREET, STATISHOUS



6,000 LB Axles w/Grease Zerk Fittings Deluxe Aluminum Fender Skirts Double Radius Entry Door Step Fiberglass-Laminated, Aluminum-Framed Walls Floors - Aluminum Framed, Vacuum Bonded Folding Entry Door Assist Handle Fold-Up Sofa's w/Skirting (2) Front & Rear Gray Fiberglass Insulation: R-22 / R-11 EPS Foam LED Flood Lights: Door Side (2), Rear (2) Microwave w/Range Hood, Oven Pillow Top Mattress w/Bedspread, Shams Ramp Door - 7', Vacuum Bonded Refrigerator - Large, Double Door Rubber Roof - Seamless, 1-Piece Stabilizer Jacks - High Clearance (4) Stainless Steel Galley Sink w/Pull-Out Faucet Stereo AM/FM CD/DVD w/Outside Speakers TV Antenna w/Cable Hook-Up Water Heater - Gas DSI, 6 Gal Water Purification System

QUEEN 8

BED

12.		20	)ide	Li	te
Pptional Upgrades	27C8G	27iFBG	28i8G	32iBG	32GS
150 Gal Fresh Water	1	1	1	-	1
50 Amp Service	N/A	N/A	1	1	1
AJC 15K BTU IPO 13.5K	1	1	1	1	1
A/C Bedroom - 13.5K BTU	N/A	N/A	1	1	1
Add A Wall	1	1	1	1	1
Aluminum Wheels - 15" Deluxe	1	1	1	-	1
Aluminum Wheels - 16" Deluxe	1	1	1	1	N/A
Att-A-Lounge	1	1	1	1	1
Att-A-Lounge - High Clearance	-	-	-	-	1
Black Tank Flush	1	1	1	-	1
Carpet Kit - Upgraded	1	-	1	-	1
Ceiling Fan	1	1	1	-	-
Chairs - 2 IPO Sofe w/Bay Wdw	1	1	1	1	1
Chairs - Two Extra	N/A	N/A	N/A	-	N/A
CSA Canada	-	1	1	-	1
Dinette IPO Sofa w/Bay Wdw	1	-	1	-	N/A
Drive-on Metal Wheel Well	-	-	-	-	N/A
Electric Awning w/Light	-	-	-	-	-
Electric Bed / Dinette	1	-	-	-	-
Electric Beds (2) w/Bunk Ladder	-	-	-	-	-
Exterior TV Bracket & Hookups	1	1	-	/	-
Frameless Windows	-	-	-	-	-
Front Power Jack	-	-	-	-	-
Fuel Station - 36 Gal	-	-	-	-	-
Fuel Station - 51 Gal Split	-	-	-	-	7
Generator - 4.0 ONAN w/Transfer Switch	-	-	1	-	1
Generator - 5.5 ONAN w/Transfer Switch	N/A	N/A	-	-	-
Gray Exterior	/	-	-	-	-
Heated Enclosed Tanks	-	-	-	-	-
Kicker Stereo System w/Touchscreen	1	-	-	-	-
Ramp Door Patio Fence	-	-	-	-	<u> </u>
Rear Table & Legs	N/A	N/A	N/A	-	-
Refrigerator - X-Large	-	N/A	/	-	-
Skylight Over Shower	-	/	-	-	-
Slide-Out Living Room (Doorside)	N/A	N/A	-	-	-
	nin.	- MA	-	-	STD
Slide-Out Living Room (Roadside)	_	<u> </u>	N/A	N/A	N/A
Sliding Glass Tub Door Solar Panel - 10 Watt	N/A	-	W/A		
	1	_	_	1	1
Solar Panel - 160 Watt	-	-	-	-	1
Solid Surface Galley Top w/Covers	_	<u> </u>	-	1	1
Spare Tire & Carrier	-	<u> </u>	-	1	1
Thermo Pane Windows	1	1	-	1	-
Tie-Downs - 2 Extra	1	4	1	1	N/A
TV Bedroom	-	-	-	-	-
TV Living Room - X-Large	-	-	-	/	1
TV Living Room - 2X-Large	N/A	N/A	N/A	N/A	1
TV Living Room - 3X-Large	N/A	N/A	N/A	N/A	1
Walk on Roof w/Folding Ladder	-	-	1	1	1
Water Heater - Gas DSI / Electric, 10 Gal	1	1	1	1	1
Winterize  Attitude Premier Package		m LP Tan Electric Fib		et, Front	
					0-11

Centurion Package

Walk on Roof w/Folding Ladder

Glass Laug Bowl w/Deluze Faucet, Solid

Surface Lang Top (Most Include Solid

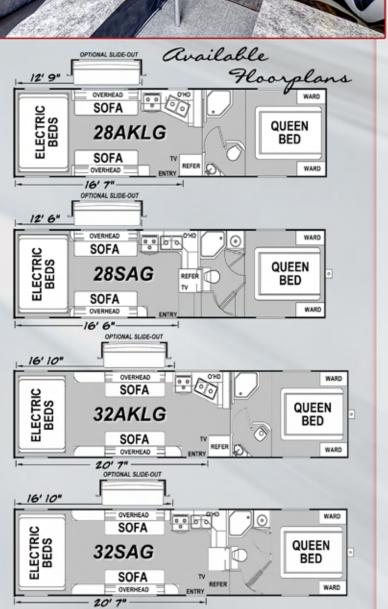
Surface Galley Opt) - Black or Brown

Wide Lite

5th Wheels

Optional Upgrades 28AKLG 28SAG 32AKLG 32SAG 150 Gallon Fresh Water 50 Amp Service 1 AJC 15K BTU IPO 13.5K 1 1 / A/C Bedroom - 13.5K BTU 1 Add A Wall 1 1 1 Att-A-Lounge 1 1 1 Att-A-Lounge - High Clearance 1 1 / Black Tank Flush / 1 1 Carpet Kit - Upgraded 1 1 1 Ceiling Fan / / / Central Vacuum System -/ Chairs - 2 IPO Sofa w/Bay Wdw --1 1 CSA Canada 1 1 1 1 Dinette IPO Sofa w/Bay Wdw / Drive-on Metal Wheel Wel 1 1 1 1 Electric Awning w/Light 1 / Electric Bed / Dinette 1 1 1 Electric Beds (2) w/Bunk Ladder -1 Exterior TV Bracket & Hookups 1 1 1 Fuel Station - 36 Gal 1 / Fuel Station - 51 Gal Split 1 1 Frameless Windows / 1 / Generator - 4.0 ONAN w/Transfer Switch -Generator - 5.5 ONAN w/Transfer Switch 1 1 1 Gray Exterior -1 / Heated Enclosed Tanks 1 -/ Kicker Stereo System w/Touchscreen 1 1 / Ramp Door Patio Fence 1 1 1 Rear Fiberglass Cap (Gray) 1 1 1 Rear Table & Legs N/A N/A / Refrigerator - X-Large 1 1 1 1 Skylight over Shower 1 1 / Slide-Out Living Room (Roadside) Slide-Out Wardrobe N/A 1 N/A Solid Surface Galley Top w/Covers ---Spare Tire & Carrier / -/ Solar Panel - 10 Watt ---Solar Panel - 160 Watt 1 1 1 Thermo Pane Windows 1 / Tie-Downs - 2 Extra / / TV Bedroom 1 1 / 1 TV Living Room - X-Large Walk on Roof w/Folding Ladder 1 -1 Water Heater - Gas DSI / Electric, 6 Gal 1 -1 Water Heater - Gas DSI, 10 Gal --1 -1 1 /

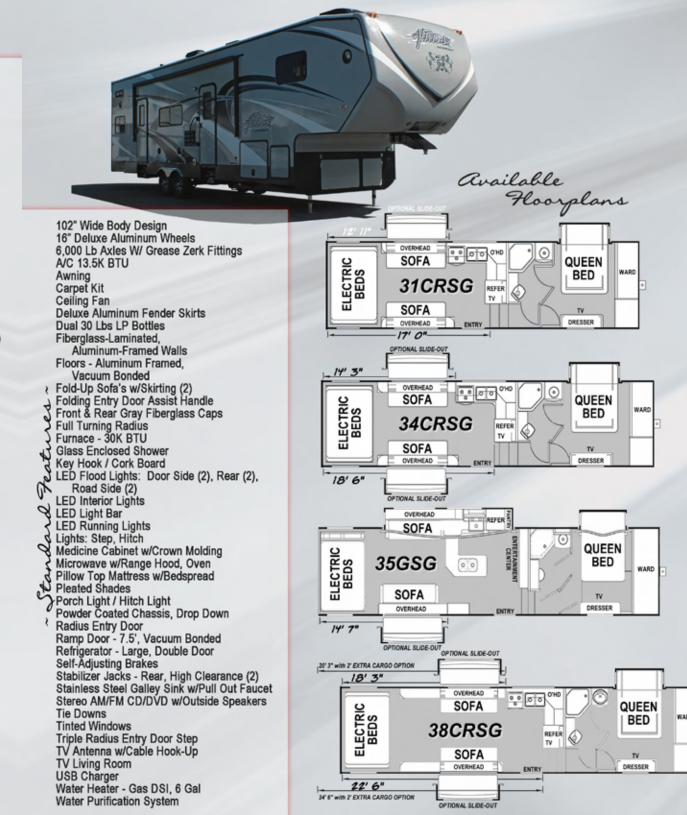




#### ~ Standard Features ~

102" Wide Body Design 16" Deluxe Aluminum Wheels 6,000 Lb Axles w/Grease Zerk Fittings A/C 13.5K BTU Carpet Kit Deluxe Aluminum Fender Skirts Fiberglass-Laminated. Aluminum-Framed Walls Floors - Aluminum Framed. Vacuum Bonded Fold-Up Sofa's w/Skirting (2) Folding Entry Door Assist Handle Front Fiberglass Cap (Gray) Furnace - 30K BTU Insulation: R-22 / R-11 EPS Foam Key Hook / Cork Board LED Flood Lights: Door Side (2), Rear (2) LED Interior Lights LED Light Bar LED Running Lights Lights: Step, Hitch LP Tanks - Dual 30 LBS Medicine Cabinet w/Crown Molding Microwave w/Range Hood, Oven Pillow Top Mattress w/Bedspread, Shams Pleated Shades Powder Coated Chassis Pressure Washer Refrigerator - Large, Double Door Radius Entry Door Ramp Door - 7', Vacuum Bonded Rubber Roof - Seamless, 1-Piece Self-Adjusting Brakes Stabilizer Jacks - Rear. High Clearance (2) Stainless Steel Galley Sink w/Pull-Out Faucet Stereo AM/FM CD/DVD w/Outside Speakers Tie Downs Tinted Windows, X-Large Triple Radius Entry Door Step TV Antenna w/Cable Hook-Up TV Living Room USB Charger Water Heater - Gas DSI, 6 Gal

Water Purification System



Wide Body 5th Wheels

Optional Upgrades 150 Gallon Fresh Water 2' of Extra Cargo N/A N/A N/A A/C 15K BTU IPO 13.5K 1 ---A/C Bedroom - 13.5K BTU -1 1 / Add A Wall 1 -Black Tank Flush / -1 / -Carpet Kit - Upgraded -/ Central Vacuum System 1 -1 -Chair - One Extra N/A N/A 1 -Chairs - 2 Extra N/A N/A N/A -Chairs - 2 IPO Sofa w/Bay Wdw 1 1 1 -CSA Canada -1 1 Dinette IPO Sofa w/Bay Wdw 1 -N/A 1 Double Att-A-Lounge / -1 1 Electric Awning w/Light 1 -Electric Beds (2) w/Bunk Ladder, Hi-Clear. / -/ -Electric Bed / Dinette 1 1 1 Electric Ramp Door Lift --Exterior TV Bracket & Hookups ---1 Folding Ladder / -1 Frameless Windows -1 1 Fuel Station - 36 Gal -/ -1 Fuel Station - 51 Gal Split 1 1 1 1 Generator - 5.5 ONAN w/Transfer Switch -1 -1 **Gray Exterior** 1 -Heated Enclosed Tanks 1 / -/ Kicker Stereo System w/Touchscreen / 1 1 -Ramp Door Patio Fence 1 1 N/A Rear Table & Legs ~ --Refrigerator - X-Large 1 1 1 Slide-Out Living Room (Doorside) N/A -/ Slide-Out Living Room (Roadside) STD -/ -Solar Panel - 10 Watt 1 1 1 Solar Panel - 160 Watt / 1 1 -Solid Surface Galley Top w/Covers 1 1 --Spare Tire & Carrier / 1 / -Thermo Pane Windows 1 1 1 1 N/A Tie-Downs - 2 Extra TV Bedoom - X-Large 1 -1 1 TV Living Room - X-Large / -/ / TV Living Room - 2X-Large TV Living Room - 3X-Large N/A N/A N/A -Water Heater - Gas DSI / Electric, 6 Gal -1 1 Water Heater - Gas DSI, 10 Gal / -/ -Water Heater - Gas DSI / Electric, 10 Gal / -/ / -1 Glass Lavy Bowl w/Deluxe Faucet, Solid Surface Lave Top (Must Include Solid Centurion Package Surface Galley Opt) - Black or Brown Countertops Available



Features. 16" Deluxe Aluminum Rims A/C Bedroom - 13.5K BTU A/C Living Room - 15K BTU **Decorative Slide Treatments** Deluxe Aluminum Fender Skirts Deluxe Futon on Electric Bed Double J Sofa w/Dual Recliners (39TSG) Double J Sofa w/Single Recliner (33G2S) **Dual Windows Cargo Area** 

Standard

102" Wide Body Design

Att-A-Lounge w/Table Black Tank Flush

Built-In Air Compressor

Central Vacuum System

Electric Awning w/Light

Enclosed Under Belly

Exterior Shower

Electric Bed - 2nd Gen Queen Size

Front & Rear Gray Fiberglass Caps

Generator - 5.5 ONAN w/Transfer Switch

Entry Swing-Out Assist Handle

Floors - Aluminum Framed.

Fuel Station - 51 Gal Split

Heavy Duty Flooring in Garage

Interior Grab Handle - Wood

Vacuum Bonded

Folding Side Ladder

Front Cap Lights

In-Floor Storage

Furnace - 30K BTU

50 AMP Service

Add-A-Wall

Carpet Kit

Kicker Stereo System w/Touchscreen LED Flood Lights: Doorside (2), Rear (2) Roadside (2) LED Lights - Interior LED Light Bar **LED Running Lights** Lights: Step, Hitch LP Tanks - Dual 30 LBS Medicine Cabinet w/Crown Molding Microwave w/Range Hood, Oven **Outside Speakers** 

Pleated Shades Powder Coated Chassis, Drop Down Radius Entry Door Ramp Door - 7.5', Vacuum Bonded Refrigerator - X-Large, Double Door Rubber Roof - Seamless, 1-Piece

Self-Adjusting Brakes Shower - Glass Enclosed Sliding Glass Door (39TSG only) Solid Surface Galley Top w/Covers Spare Tire w/Carrier Stabilizer Jacks - Electric, Front/Rear Storage - Oversized w/Slam Latches Tie Downs Tinted Windows, X-Large Triple Radius Entry Door Step TV Antenna w/ Cable Hook-Up TV Living Room - 3X-Large w/Remote TV Swing Out Bracket - Living Room **USB** Charger Walk On Roof Water Heater - Gas DSI, 10 Gal

Ramp Door Patio Fence



Eclipse Recreational Vehicles Inc. strongly encourages our retail customer to purchase from their local dealership whenever possible.

> Our Dealers are as a rule, independently owned and operated businesses. Outside of those customers they personally sold products to, they are not contractually obligated to perform warranty service of Eclipse products that were purchased elsewhere. There may be an occasion that you would be required to return to the point of purchase to satisfy warranty requirements

Although many dealerships will eventually service products not purchased at their place of business, they will usually take care of their customers and other Eclipse customers who are traveling away from their local dealer as they would their own.

Local purchases allow a customer to establish a relationship with a dealer close to home. This relationship provides the customer with a convenient location for service and support from a local dealer.

The opportunity for a thorough inspection (PDI) and product orientation is an additional benefit of buying from your local dealer, further providing the opportunity for refresher courses and the ability to get questions answered much more conveniently.

For our Canadian customer, there are also requirements which must be met to bring an RV purchased out of the country to their home. Although not insurmountable, these requirements may involve such things as additional inspections and verifications. Your local Canadian Dealer is a professional at meeting these requirements.

Eclipse Recreational Vehicles, Inc.'s goal is for all RV Owners to fully enjoy their RV experience. In light of this goal, and considering the advantages of buying local, we encourage you to be thorough when determining what product to purchase and which dealer to purchase it from, as both are key to your ultimate satisfaction and the realization of our dreams.



Specs Filling

<u></u>	moto e GVWR	Dry	Hitch	Axle	Exterior	O.A.	Fresh	Gray	Black	LP
Metal	GVWK	Weight	Weight	Weight	Height	Length	Water	Water	Water	Capacity
19FB	7500	5540	660	4880	11'-6"	26'-1"	54 Gal.	50 Gal.	50 Gal.	20#
21SA	9900	6550	880	5670	11'-8"	27'-9"	104 Gal.	50 Gal.	50 Gal.	40#
23FB	9900	6575	720	5855	11'-6"	30'-1"	54 Gal.	50 Gal.	50 Gal.	40#
23SA	9900	6428	913	5515	11'-8"	29'-3"	104 Gal.	50 Gal.	50 Gal.	40#
24FS	9900	6700	1020	5680	11'-8"	29'-3"	104 Gal.	50 Gal.	50 Gal.	40#
25FS	9900	TBD	TBD	TBD	11'-8"	30'-8"	104 Gal.	50 Gal.	50 Gal.	40#
27SA	9900	6940	915	6025	11'-8"	31-10"	104 Gal.	50 Gal.	50 Gal.	40#

#### Pro-Lite

18FKG	7500	4900	590	4310	11'-6"	23'-9"	54 Gal.	50 Gal.	50 Gal.	20#
19FBG	7500	5240	680	4560	11'-6"	26'-1"	54 Gal.	50 Gal.	50 Gal.	20#
21SAG	9900	6120	890	5230	11'-8"	27'-9"	104 Gal.	50 Gal.	50 Gal.	40#
23FBG	9900	5960	690	5270	11'-6"	30'-1"	54 Gal.	50 Gal.	50 Gal.	40#
23SAG	9900	6140	970	5170	11'-8"	29'-3"	104 Gal.	50 Gal.	50 Gal.	40#
24FSG	9900	6450	1040	5410	11'-8"	29'-3"	104 Gal.	50 Gal.	50 Gal.	40#
25FSG	9900	6760	1080	5680	11'-8"	30'-8"	104 Gal.	50 Gal.	50 Gal.	40#
27SAG	9900	6808	985	5823	11'-8"	31-10"	104 Gal.	50 Gal.	50 Gal.	40#

#### Wide Lite

27CBG	9900	7230	1025	6205	11'-8"	32'-2"	104 Gal.	50 Gal.	50 Gal.	60#
27iFBG	9900	7310	1180	6130	11'-8"	32'-0"	104 Gal.	50 Gal.	50 Gal.	60#
28iBG	9900	7280	1060	6220	11'-8"	33'-4"	104 Gal.	50 Gal.	50 Gal.	60#
32iBG	13000	8495	1390	7105	11'-8"	37'-4"	104 Gal.	50 Gal.	50 Gal.	60#
32GSG	13500	9390	1470	7920	12'-1"	37'-4"	104 Gal.	50 Gal.	50 Gal.	60#

#### Wile Lite 5th Wheel

28AKLG	11900	8915	2015	6900	12'-9"	31'-6"	126 Gal.	40 Gal.	40 Gal.	60#
28SAG	11900	8755	2035	6720	12'-9"	31'-6"	126 Gal.	40 Gal.	40 Gal.	60#
32AKLG	13500	9385	2255	7130	12'-9"	35'-6"	126 Gal.	40 Gal.	40 Gal.	60#
32SAG	13500	9180	2160	7020	12'-9"	35'-6"	126 Gal.	40 Gal.	40 Gal.	60#

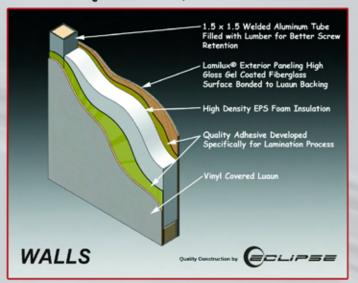
## Wide Body 5th Wheel

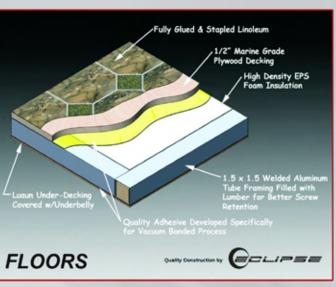
	0									
31CRSG	14000	10490	2810	7680	13'	34'-11"	126 Gal.	50 Gal.	40 Gal.	60#
34CRSG	15000	11280	3590	7690	13'	36'-5"	126 Gal.	50 Gal.	40 Gal.	60#
35GSG	16500	12540	3260	9280	13'	39'-8"	126 Gal.	50 Gal.	40 Gal.	60#
38CRSG	17000	11785	3790	7960	13'	40'-5"	126 Gal.	50 Gal.	40 Gal.	60#

#### Garage 5th Wheel

garage	Garage Sth Wheel													
33G2S	16500	12515	2910	9605	13'	39'-6"	130 Gal.	50&40 Gal.	40 Gal.	60#				
39TSG	18000	13980	3100	10880	13'	43'-4"	130 Gal.	40&40 Gal.	45 Gal.	60#				

#### Fiberglass-Laminated, Aluminum-Framed





Aluminum Framed, Vacuum Bonded





Manufactured by Eclipse Recreational Vehicles, Inc.

3016 Kansas Ave., #14 Riverside, CA 92507 (951) 684-6868 www.EclipseRVMfg.com





All product data, graphics and photography in this brochure were as accurate as possible at press time. Subsequent refinements during the model year may be evident in the actual product. Eclipse RV, Inc. reserves the right to change prices, colors, materials, equipment and specifications without notice as well as to add, modify or discontinue models shown in promotional materials and/or on its website. Unloaded vehicle weight and carrying capacities will vary upon optional equipment.

Your Local Eclipse Dealer is: