

2015 OCTANE AND SEISMIC BY JAYCO









This 1986 brochure cover inspired our 2015 literature.

# BUILT TO COPPERATURE AWORLD OF FUN



TRAVEL TRAILERS

#### **Octane Super Lite**

One of the industry's lightest toy haulers — PAGE 4

#### Octane

A hard-core, toy-toting travel trailer — PAGE 4

FIFTH WHEELS

#### Seismic Wave

Our all-new, value-packed crossover — PAGE 8

#### Seismic

Jayco's most luxurious crossover — PAGE 10

For 45 years, Jayco has helped create generations of family fun, and over the course of that time, fun still looks remarkably the same. From campfires to fishing, from relaxing to eating, fun has the same feel generations later—and all with a Jayco RV nearby. Today, we're the largest family-owned RV manufacturer in the world, and our promise is to continually strive to build family-friendly products that will outlast just about everything but your memories. Join us in our generations of family fun.

**On the cover:** The 1986 brochure artwork, illustrated by Tim MacDonald, was part of a successful ad campaign. These illustrations inspired the 2015 Jayco brochure covers, which are live re-creations of Tim's artwork.



The best toys deliver the most fun, which is why the 2015 Jayco toy hauler lineup packs a radical list of amenities. For 2015, the Octane travel trailer and the Seismic fifth wheel deliver more cargo amenities than any other toy hauler, making these versatile models a toy in themselves.

#### **OPEN FOR FUN**





Scan this QR code to watch how Jayco delivers Generations of Family Fun or visit www.GenerationsOfFamilyFun.com.

#### TRAVEL THE UNBEATEN PATH

Your toy hauler needs to be tough enough to handle whatever the road throws at it. That's where the MOR/ryde suspension system\* comes in. Replacing typical steel equalizers, MOR/ryde uses rubber springs to create a smooth ride while helping isolate road shock. E-Z Lube axles and Dexter Nev-R-Adjust brakes make sure you get to where you're going — safely.

\* Not available on Octane Super Lite



## **Octane**

**Toy-toting travel trailers** 

With seven floorplans and so many standard features in two of the industry's lightest toy haulers, we prefer to call the 2015 Octane a fun hauler.

RIGHT: Octane Super Lite | FAR RIGHT: Octane







## OCTANE INTERIOR DÉCOR CHOICES

SAHARA



METAL



STEEL

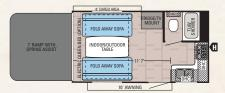






#### OCTANE SUPER LITE FLOORPLANS

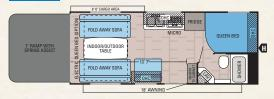
#### OPTIONS: A, B



#### OCTANE SUPER LITE | 161

Ext. Length: 20' 7" Ext. Height: 134" Unloaded Wt. (lbs.): 3,815 Sleeps: 2-4

#### OPTIONS: A, B



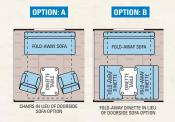
#### OCTANE SUPER LITE | 222

Ext. Length: 26' 4" Ext. Height: 133" Unloaded Wt. (lbs.): 4,795 Sleeps: 3-6



#### OCTANE SUPER LITE | 273

Ext. Length: 30' 10" Ext. Height: 141" Unloaded Wt. (lbs.): 5,710 Sleeps: 3-6



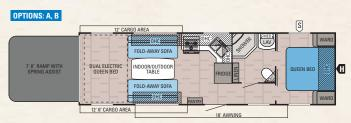
#### **OCTANE SPECIFICATIONS**

#### **OCTANE FLOORPLANS**



#### OCTANE | T26Y

Ext. Length: 30' 7" Ext. Height: 147" Unloaded Wt. (lbs.): 6,220 Sleeps: 7-8



#### OCTANE | T31B

Ext. Length: 33' 7" Ext. Height: 149" Unloaded Wt. (lbs.): 6,805 Sleeps: 7-8



#### OCTANE | T32C

Ext. Length: 34' 11" Ext. Height: 150" Unloaded Wt. (lbs.): 8,130 Sleeps: 7-8



#### OCTANE | T32E

Ext. Length: 35' 3" Ext. Height: 149" Unloaded Wt. (lbs.): 7,935 Sleeps: 7-8

| MODELS |           | DIMENSIONS                   |                   |                           |                    | WEIGHTS (LB                     | TANKS (GALS.)       |                                |                            |  |      |       |
|--------|-----------|------------------------------|-------------------|---------------------------|--------------------|---------------------------------|---------------------|--------------------------------|----------------------------|--|------|-------|
| MODEL  | FLOORPLAN | EXTERIOR<br>TRAVEL<br>LENGTH | EXTERIOR<br>WIDTH | EXT. HEIGHT<br>(WITH A/C) | INTERIOR<br>HEIGHT | UNLOADED<br>VEHICLE<br>WEIGHT * | DRY HITCH<br>WEIGHT | GROSS VEHICLE<br>WEIGHT RATING | CARGO CARRYING<br>CAPACITY | FRESH<br>(INCLUDES<br>WATER<br>HEATER) | GRAY | BLACK |
| OCTANE | 161       | 20' 7"                       | 102"              | 134"                      | 89"                | 3,815                           | 572                 | 7,000                          | 3,185                      | 59                                     | 28   | 45    |
| SUPER  | 222       | 26' 4"                       | 102"              | 133"                      | 89"                | 4,795                           | 690                 | 8,000                          | 3,205                      | 56                                     | 45   | 45    |
| LITE   | 273       | 30' 10"                      | 102"              | 141"                      | 89"                | 5,710                           | 930                 | 9,950                          | 4,240                      | 59                                     | 45   | 45    |
| OCTANE | T26Y      | 30' 7"                       | 102"              | 147"                      | 99"                | 6,220                           | 870                 | 10,900                         | 4,680                      | 102                                    | 45   | 45    |
|        | T31B      | 33' 7"                       | 102"              | 149"                      | 94"                | 6,805                           | 1,075               | 11,950                         | 5,145                      | 102                                    | 45   | 45    |
|        | T32C      | 34' 11"                      | 102"              | 150"                      | 94"                | 8,130                           | 1,410               | 12,250                         | 4,120                      | 102                                    | 45   | 45    |
|        | T32E      | 35' 3"                       | 102"              | 149"                      | 94"                | 7,935                           | 1,345               | 12,250                         | 4,315                      | 102                                    | 45   | 45    |

\* The weights of certain options and/or option packages are not included in the UVW listed in the specification charts.

Unloaded Vehicle Weight (UVW): Sometimes referred to as "Dry Weight," UVW means the typical weight of this trailer as built at the factory. The UVW, as used in product literature and other promotional materials, does not include cargo, fresh water, propane, options or dealer-installed accessories

Gross Vehicle Weight Rating (GVWR): GVWR means the maximum permissible weight of the trailer, including the UVW plus passengers, personal items, all cargo, fluids, options, and dealer-installed accessories. The GVWR is equal to or greater than the sum of the UVW and the CCC.

Cargo Carrying Capacity (CCC): CCC means the maximum weight of all passengers, personal items, food, fresh water, propane, tools, other cargo and dealer-installed accessories that can be carried by the trailer. CCC is equal to or less than GVWR minus UVW. The addition of options will decrease the CCC.

Hitch Weight (HW): The hitch weight, as used in product literature and other promotional materials, does not include cargo, fresh water, propane gas, options or dealer-installed accessories. The addition of these types of items will either add to or subtract from the stated hitch weight.

It is important for your safety and enjoyment that your tow vehicle be adequately sized and equipped to tow and handle the GWWR of the RV you select. Review weights and rating of your tow vehicle and consult a competent advisor for questions or advice. Whether you are new to RVing or a veteran, get a feel for the performance of your tow vehicle before heading out on the roadways. When you tow an RV, you must drive differently than when you drive a single vehicle. Practice hooking up, driving, backing up and braking in a safe environment or seek out professional instruction. Jayco affixes a weight label to each RV which lists weight information for that vehicle. See specifications chart above.

#### OCTANE SUPER LITE STANDARDS & OPTIONS

#### STANDARD EXTERIOR EQUIPMENT

.024 mesa crimp exterior aluminum Fiberglass, radius-profile front wall 2", unitized, laminated floor with welded, tubular aluminum frame and block-foam insulation 102"-wide-body construction

I-Class cambered structural-steel I-beams Magnum Truss Roof System

G20 dark-tinted, safety-glass windows Marine-grade exterior speakers (2)

Nitrogen-filled radial tires

E-Z Lube axles

Dexter Nev-R-Adjust brakes

Spare tire and carrier

RVQ grill hook-up

Diamond-plated panel on front

30-amp power service

Double 20-lb. propane bottles with regulator

Battery tray on A-frame

Systems monitor panel

Outside shower

Black tank flush

Water heater bypass system

Water system winterization kit

LED taillights

#### STANDARD INTERIOR EQUIPMENT

Espresso wood cabinetry Ball bearing drawer guides, 75-lb. capacity

with full-drawer extension Stainless-steel appliances

2-burner range

Deep double-bowl sink with cutting board cover (1)

Auto-ignition furnace with wall thermostat Indoor/outdoor dinette table

Command center (select models)

USB charging port

Crank-up digital TV antenna with signal booster Vinyl flooring throughout

Pleated night shades

ABS tub/shower surround

Glass shower door (select models)

Marine toilet with foot flush

Air conditioner ducts in front bedroom (select models)

Under-bed storage with gas struts

Fold-away sleeper/sofas (2)

#### STANDARD RAMP & CARGO EQUIPMENT

Radius-cornered ramp door, 2,500-lb. capacity, 96" wide ramp door opening High-intensity rear ramp lights (2) Bar-lock latches and keyed ramp door locks Flush floor-mounted tie-down rings anchored to frame, 2,500-lb. capacity each Garage vent ports

#### **CUSTOMER VALUE PACKAGE**

Aluminum rims

Stabilizer jacks (4)

Patio awning with adjustable pitch

18-gal./hr. quick-recover gas/electric

DSI water heater

13,500-BTU air conditioner with wall thermostat

6 cu. ft. refrigerator

Convection microwave

Sony Xplod AM/FM/CD stereo system

with two speakers

Bathroom power vent

#### OPTIONS

Customer Value Package with 15,000-BTU A/C Enclosed underbelly

Electric patio awning with adjustable pitch

3,500-lb. electric tongue jack

Heritage Mocha raised-panel cabinet doors

(in lieu of Espresso)

Fuel station with 24-gal. tank

Self-contained 3,500-watt generator

Retractable screen wall

Removable carpet in cargo area

Fold-away dinette in lieu of doorside sofa Free-standing table with two black chairs

in lieu of doorside sofa (n/a with Sahara décor option)

Power bed in cargo bay

Sony Xplod subwoofer and amplifier

#### OCTANE STANDARDS & OPTIONS

#### STANDARD EXTERIOR EQUIPMENT

Laminated fiberglass sidewalls 2", unitized, laminated floor with welded, tubular aluminum frame and block-foam insulation

102"-wide-body construction

I-Class cambered structural-steel I-beams

Magnum Truss Roof System

G20 dark-tinted, safety-glass windows Sony marine-grade exterior speakers (2)

MOR/ryde CRE 3000 rubber axle equalizer

Nitrogen-filled radial tires

E-Z Lube axles

Dexter Nev-R-Adjust brakes

Spare tire and carrier

RVQ grill hook-up

Triple-tread entrance step

Lockable baggage doors, insulated and

Diamond-plated panel on front

30-amp power service

Cable and satellite TV prepped

Double 30-lb. propane bottles with regulator Generator prep with 19-gal. fuel tank

Double battery tray on A-frame

Systems monitor panel

Outside shower

Black tank flush

Water heater bypass system

Water system winterization kit

LED taillights

#### STANDARD INTERIOR EQUIPMENT

spresso wood cabinetry

Ball bearing drawer guides, 75-lb. capacity

with full-drawer extension Stainless-steel appliances

3-burner range with 9,000-BTU SuperBurner

and piezo igniter

Deep double-bowl sink with cutting

board cover (1)

Auto-ignition furnace with wall thermostat

Indoor/outdoor dinette table

Command center USB charging port

Crank-up digital TV antenna with signal booster

Vinyl flooring throughout Pleated night shades throughout

ABS tub/shower surround

Glass shower door (select models)

Marine toilet with foot flush

Fold-away sleeper/sofas (2) (select models)

#### **STANDARD RAMP & CARGO EQUIPMENT**

Radius-cornered ramp door, 2,500-lb. capacity,

96" wide ramp door opening

High-intensity rear ramp lights (2) Bar-lock latches and keyed locks

on ramp door

Flush floor-mounted tie-down rings anchored

to frame, 2,500-lb. capacity each Welded-steel floor storage compartment

Garage vent ports

Overhead storage cabinets

Dual retractable electric queen bunk beds Retractable screen wall

**CUSTOMER VALUE PACKAGE** 

Stabilizer jacks (4)

Electric patio awning with adjustable pitch

Transition ramp

3,500-lb. electric tongue jack

Fuel station with 24-gal. tank

18-gal./hr. quick-recover gas/electric

DSI water heater

13,500-BTU air conditioner with wall thermostat

8 cu. ft. double-door refrigerator

Convection microwave

Bi-fold range cover

Sony Xplod AM/FM/CD stereo system with four speakers, subwoofer and amplifier

Bathroom power vent

Skylight in tub/shower

Customer Value Package with 15,000-BTU A/C

Heritage Mocha raised-panel cabinet doors

(in lieu of Espresso)

32" LED TV

4,000-watt generator with auto-changeover switch

ToyLok retractable security cable

Removable carpet in cargo area

Party Deck with folding rails

Fold-away dinette in lieu of doorside sofa

(select models)

Free-standing table with two black chairs

in lieu of doorside sofa (select models)

(n/a with Sahara décor option) Front-to-rear flip sofas in lieu of bottom


rear electric queen bunk bed (n/a with

Party Deck option) Center-facing flip sofas in lieu of bottom rear electric queen bed



#### AN AMPED-UP STEREO SYSTEM

We didn't toy around with Octane's entertainment features, packing a Sony Xplod stereo system, four speakers (two on Octane Super Lite), a subwoofer and an amplifier into our Customer Value Package. (The subwoofer and amplifier are optional on Octane Super Lite.)



# Seismic Wave

The value-packed crossover

Pack the toys without breaking the bank. The all-new Seismic Wave answers demand for a value-packed yet feature-filled crossover. Our newest addition boasts an impressive list of features, like theater seats,\* solid-surface countertops\* and MCD roller night shades.











LEFT: SOUND SYSTEM SOUND BAR RIGHT: CUSTOMER VALUE PACKAGE THEATER SEATING

#### SEISMIC WAVE STANDARDS AND OPTIONS

#### STANDARD EXTERIOR EQUIPMENT

High-gloss fiberglass sidewalls

Fiberglass front cap with Jayco logo

3/8" roof decking on 5" crowned wood truss rafters (R-30)

5/8" tongue-and-groove plywood main floor decking

10" I-Class cambered structural-steel I-beams

Heat reflective foil insulation in living area, bedroom, slideout floors

One-piece seamless roof membrane

Climate Shield insulation package (see package details)

Magnum Truss Roof System

MOR/ryde CRE 3000 rubber axle equalizer

16" nitrogen-filled radial tires

E-Z Lube axles

Dexter Nev-R-Adjust brakes

30" x 72" radius-cornered entrance door with step light

G20-tinted, automotive, frameless windows

Metal slam-latch lockable baggage doors, insulated

and radius-cornered

Exterior TV hook-up in basement area

Marine-grade Sony exterior speakers (2)

Heated, enclosed outside utility center

Double 30-lb. propane bottles

Triple battery compartment and disconnect switch for 3 batteries

Generator prep with 27-gal. fuel tank

24-gal. fuel station with command center gauge

146-gal. fresh water capacity

Black holding tank sprayer and sewer hose compartment

Water system winterization kit

Outside shower

LED taillights

#### STANDARD INTERIOR EQUIPMENT

Residential-style, pre-drilled and screwed Amish-crafted cabinet construction with hidden hinges

Ball bearing drawer guides, 75-lb. capacity

3-burner stainless-steel range-top with 9,000-BTU SuperBurner and piezo igniter

Oversized 21" oven

Under-mounted, stainless-steel sink and sink covers (2)

Water heater bypass system

Water purification system

USB charging port in kitchen

Premium sound system with Blu-ray disc player, sound bar

and Bluetooth 40,000-BTU furnace, auto-ignition and black digital thermostat

Shower with surround Denver Mattress Advanced queen-sized (60" x 80") pillowtop mattress

Gas-strut, under-bed storage Walk-in closet with triple-sliding mirrors (select models)

MCD blackout roller shades in living room

TV prep in bedroom

Bedroom wired and framed for second 15,000-BTU air conditioner

#### STANDARD RAMP AND CARGO EQUIPMENT

Vacuum-bonded, laminated, 2" garage floor, fully insulated with block foam

Hinged spring-assist, radius-cornered ramp door, 2,500-lb. capacity, 93 3/8"-wide opening with anti-slip, non-skid flooring

High-intensity, flush-mounted ramp lights (2)

12"-wide tread plate splash guard

Tuff-ply, rubberized garage floor liner

Flush floor-mounted tie-down rings, anchored to frame,

2,500-lb. capacity each

Steel backers in floor for wheel chocks

24" x 72" garage door with step light

Patio door with screen (select models)

Black pull-down retractable screen wall/privacy curtain

Vinyl snap-on window coverings

Power queen beds with convertible sofas

Washer/dryer prep

Cargo bay wired and framed for 15,000-BTU air conditioner

Vent ports, tinted power roof vent and closeable, directional air conditioner ducts

Sony Mechless stereo with built-in Bluetooth

#### CUSTOMER VALUE PACKAGE (MANDATORY)

Heated, insulated and enclosed holding tanks

Aluminum rims

Spare tire with carrier

Folding roof ladder

Electric awning

Security lights (2)

Bi-fold range cover

Solid-surface kitchen countertops

20-gal./hr. quick-recovery gas/electric auto-ignition water heater

Whisper Quiet 15,000-BTU air conditioner

TV entertainment system with 40" TV

Theater seating

Bath skylight

Bathroom power vent

Customer Value Package with 15,000-BTU A/C and heat pump

Dual-pane, frameless, tinted, safety-glass windows

5,500-watt generator with auto changeover switch

MOR/ryde pin box

6-point electric automatic-leveling system

Party deck with folding rails and awning

2nd 12V electric awning with LED lights (select models)


Convection microwave with oven in lieu of cooktop and drawers

32" LED HDTV in bedroom

2nd 15,000-BTU air conditioner in bedroom

15,000-BTU air conditioner in cargo area

Removable carpet in cargo area



# **Seismic**

The luxury crossover

The 2015 Jayco Seismic is more than just a toy hauler. It's a luxury fifth wheel. Comfort seekers will enjoy solid-surface counters and a heart-pounding entertainment system, while toy enthusiasts will love the 6-point leveling system that packs a 30,000-lb. lifting capacity.









#### SEISMIC STANDARDS AND OPTIONS

#### STANDARD EXTERIOR EQUIPMENT

High-gloss fiberglass sidewalls

Fiberglass front cap with Jayco logo

Integrated LED front cap docking light

3/8" roof decking on 5" crowned wood truss rafters (R-30)

5/8" tongue-and-groove plywood main floor decking

12" I-Class cambered structural-steel I-beams

Heat reflective foil insulation in living area, bedroom, slideout floors and pass-thru storage compartment

One-piece seamless roof membrane

Climate Shield insulation package (see package details)

Magnum Truss Roof System

Wide-stance landing gear

6-point automatic-leveling system

MOR/ryde pin box

MOR/ryde CRE 3000 rubber axle equalizer

16" nitrogen-filled radial tires

F-7 Luhe axles

Dexter Nev-R-Adjust brakes

30" x 72" radius-cornered entrance door with LED step light,

oversized window and keyless entry

Second 12V electric awning

Hand-held remote for awning, slideouts and patio lights

G20-tinted, automotive, frameless windows

Stor-Galore basement storage

Metal slam-latch lockable baggage doors, insulated

and radius-cornered

Exterior TV hook-up in basement area

Marine-grade exterior Sony speakers (2)

Heated, enclosed Uni-Dock utility center

5,500-watt generator with auto-changeover switch Triple 30-lb. propane bottles with regulator and slide tray

Triple battery compartment and disconnect switch for 3 batteries

24-gal. fuel station with command center gauge

148-gal. fresh water capacity

Black holding tank sprayer and sewer hose compartment

Water system winterization kit

Outside shower

LED taillights

#### STANDARD INTERIOR EQUIPMENT

Residential-style, pre-drilled and screwed Amish-crafted cabinet construction with hidden hinges

Ball bearing drawer guides, 75-lb. capacity

Stainless-steel appliances

3-burner, stainless-steel range-top with 9,000-BTU SuperBurner

30" residential-style stainless-steel microwave oven

Oversized 21" oven

High-gloss, solid-surface countertops with under-mounted

stainless-steel sink and sink covers (2)

Toe-kick kitchen accent lighting

LED recessed lighting package

Water heater bypass system

Water purification system

USB charging port in kitchen

Premium sound system with Blu-ray disc player, sound bar and Bluetooth

40,000-BTU furnace, auto-ignition and black digital thermostat

Radius shower with colored surround

Denver Mattress Advanced queen-sized (60" x 80") pillowtop mattress Gas-strut, under-bed storage

Walk-in closet with triple-sliding mirrors (select models)

MCD blackout roller shades in main living area

32" LED HDTV/ cable jacks in bedroom

Bedroom wired and framed for second air conditioner

#### STANDARD RAMP AND CARGO EQUIPMENT

Vacuum-bonded, laminated, 2" garage floor, fully insulated with block foam

Hinged spring-assist, radius-cornered ramp door, 2,500-lb. capacity,

93 3/8"-wide opening with anti-slip, non-skid flooring

High-intensity, flush-mounted ramp lights (2) 18"-wide tread plate splash guard

Tuff-ply, rubberized garage floor liner

Welded steel, beaver-tail storage in garage floor

Flush floor-mounted tie-down rings, anchored to frame,

2,500-lb. capacity each

Steel backers in floor area for wheel chocks

30" x 72" garage door with LED step light

Patio door with screen (select models)

Premium coach/cargo passage door with window

and LED light strip (select models)

Black retractable screen wall/privacy curtain

Vinyl snap-on window covering

Power queen beds with convertible sofas

Touchscreen entertainment system with DVD and Bluetooth

Washer/dryer prep

Cargo bay wired and framed for air conditioner

Vent ports, tinted power roof vent and closeable, directional air conditioner ducts

#### **CUSTOMER VALUE PACKAGE (MANDATORY)**

Heated, insulated and enclosed holding tanks

Aluminum rims

16" spare tire with carrier

Folding roof ladder

Electric patio awning

Security lights (2)

12-gal. gas/electric auto-ignition water heater

Whisper Quiet 15,000-BTU air conditioner

Home theatre system with 50" HDTV

Bath skylight

Bathroom power vent

Customer Value Package with 15,000-BTU A/C and heat pump Premium Paint Package

Dual-pane, frameless, tinted, safety-glass windows

Party Deck with folding rails, electric awning and remote control

Slideout awnings (2)

Slideout awnings (3)

Convection microwave with oven in lieu of cooktop and drawers

12 cu. ft. refrigerator

Fireplace (3902)

Swivel chair (1) in cargo area

Swivel chairs (2) in cargo area

2nd 15,000-BTU air conditioner in bedroom

15,000-BTU air conditioner in cargo area

Forward- and rear-facing sofa beds Removable carpet in cargo area

#### **SEISMIC WAVE FLOORPLANS**



#### SEISMIC WAVE | 310W

Ext. Lgth: 36' 5" Ext. Ht: 162" Unloaded Wt (lbs.): 11,215 Sleeps: 6



#### SEISMIC WAVE | 352W

Ext. Lgth: 37' 4" Ext. Ht: 162" Unloaded Wt (lbs.): 11,435 Sleeps: 6



#### SEISMIC WAVE | 320W

Ext. Lgth: 35' 5" Ext. Ht: 162" Unloaded Wt (lbs.): 10,975 Sleeps: 6



#### SEISMIC WAVE | 362W

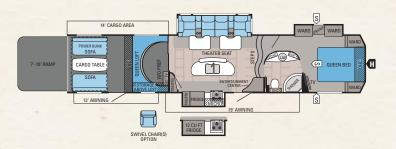
Ext. Lgth: TBD Ext. Ht: TBD Unloaded Wt (lbs.): TBD Sleeps: 6

#### SFISMIC FLOORPLANS



#### SEISMIC FULL-PROFILE | 3902

Ext. Lgth: 42' 2" Ext. Ht: 159" Unloaded Wt (lbs.): 14,065 Sleeps: 7



#### SEISMIC FULL-PROFILE | 3914

Ext. Lgth: 42' 10" Ext. Ht: 159" Unloaded Wt (lbs.): 14,200 Sleeps: 8



#### SEISMIC FULL-PROFILE | 3912

Ext. Lgth: 42' 7" Ext. Ht: 160" Unloaded Wt (lbs.): 14,480 Sleeps: 8

#### **SEISMIC WAVE SPECIFICATIONS**

|   | MODELS    | DIMENSIONS                    |                   |                           |   |                    | WEIGHTS (LE                     | TANKS (GALS.)       |                                |                               |  |      |       |
|---|-----------|-------------------------------|-------------------|---------------------------|---|--------------------|---------------------------------|---------------------|--------------------------------|-------------------------------|--|------|-------|
|   | FLOORPLAN | EXTERIOR<br>TRAVEL<br>LENGTH* | EXTERIOR<br>WIDTH | EXT. HEIGHT<br>(WITH A/C) | EXT. HEIGHT<br>(WITH OPT.<br>BEDROOM A/C) | INTERIOR<br>HEIGHT | UNLOADED<br>VEHICLE<br>WEIGHT** | DRY HITCH<br>WEIGHT | GROSS VEHICLE<br>WEIGHT RATING | CARGO<br>CARRYING<br>CAPACITY | FRESH<br>(INCLUDES<br>WATER<br>HEATER) | GRAY | BLACK |
| - | 310W      | 36' 5"                        | 102"              | 162"                      | 162"                                      | 103"               | 11,215                          | 2,480               | 15,750                         | 4,535                         | 146                                    | 87   | 50    |
|   | 320W      | 35' 5"                        | 102"              | 162"                      | 162"                                      | 103"               | 10,975                          | 2,270               | 15,500                         | 4,525                         | 146                                    | 87   | 50    |
|   | 352W      | 37' 4"                        | 102"              | 162"                      | 162"                                      | 103"               | 11,435                          | 2,570               | 15,950                         | 4,515                         | 146                                    | 87   | 50    |
|   | 362W      | TBD                           | 102"              | TBD                       | TBD                                       | 103"               | TBD                             | TBD                 | TBD                            | TBD                           | TBD                                    | TBD  | TBD   |

#### **SEISMIC SPECIFICATIONS**

| MODELS               | DIMENSIO                      | NS                   |                           |   |                      | WEIGHTS (L                      | TANKS (GALS.)           |                                |                               |  |                      |                  |
|----------------------|-------------------------------|----------------------|---------------------------|---|----------------------|---------------------------------|-------------------------|--------------------------------|-------------------------------|--|----------------------|------------------|
| FLOORPLAN            | EXTERIOR<br>TRAVEL<br>LENGTH* | EXTERIOR<br>WIDTH    | EXT. HEIGHT<br>(WITH A/C) | EXT. HEIGHT<br>(WITH OPT.<br>BEDROOM A/C) | INTERIOR<br>HEIGHT   | UNLOADED<br>VEHICLE<br>WEIGHT** | DRY HITCH<br>WEIGHT     | GROSS VEHICLE<br>WEIGHT RATING | CARGO<br>CARRYING<br>CAPACITY | FRESH<br>(INCLUDES<br>WATER<br>HEATER) | GRAY                 | BLACK            |
| 3902<br>3912<br>3914 | 42' 2"<br>42' 7"<br>42' 10"   | 102"<br>102"<br>102" | 159"<br>160"<br>159"      | 159"<br>160"<br>159"                      | 103"<br>103"<br>103" | 14,065<br>14,480<br>14,200      | 3,185<br>3,160<br>3,270 | 19,000<br>19,000<br>19,000     | 4,935<br>4,520<br>4,800       | 148<br>148<br>148                      | 122.5<br>122.5<br>87 | 50<br>82.6<br>50 |

<sup>\*</sup>Distance from the pin box to the bumper; total exterior length may be longer. \*\*The weights of certain options and/or option packages are not included in the UVW listed above.

Unloaded Vehicle Weight (UVW): Sometimes referred to as "Dry Weight," UVW means the typical weight of this trailer as built at the factory. The UVW, as used in product literature and other promotional materials, does not include cargo, fresh water, propane, options or dealer-installed accessories

Gross Vehicle Weight Rating (GVWR): GVWR means the maximum permissible weight of the trailer, including the UVW plus passengers, personal items, all cargo, fluids, options, and dealer-installed accessories. The GVWR is equal to or greater than the sum of the UVW and the CCC.

Cargo Carrying Capacity (CCC): CCC means the maximum weight of all passengers, personal items, food, fresh water, propane, tools, other cargo and dealer-installed accessories that can be carried by the trailer. CCC is equal to or less than GWMR minus UWW. The addition of options will decrease the CCC.

**Hitch Weight (HW):** The hitch weight, as used in product literature and other promotional materials, does not include cargo, fresh water, propane gas, options or dealer-installed accessories. The addition of these types of items will either add to or subtract from the stated hitch weight.

It is important for your safety and enjoyment that your tow vehicle be adequately sized and equipped to tow and handle the GWR of the RV you select. Review weights and rating of your tow vehicle and consult a competent advisor for questions or advice. Whether you are new to RVing or a veteran, get a feel for the performance of your tow vehicle before heading out on the roadways. When you tow an RV, you must drive differently than when you drive a single vehicle. Practice hooking up, driving, backing up and braking in a safe environment or seek out professional instruction. Jayco affixes a weight label to each RV which lists weight information for that vehicle. See specifications chart above.

### SEISMIC WAVE AND SEISMIC INTERIOR DÉCOR CHOICES

#### FOIL



#### SADDLE



#### STEEL



#### **SEISMIC EXTERIOR CHOICES**



STANDARD GRAPHICS PACKAGE OPTIONAL PREMIUM PAINT PACKAGE

# WE START WITH ONE OF THE INDUSTRY'S

foundations

Full-width outriggers: We build on full-width outriggers that are spaced 4-6 feet apart (vs. 8 ft.) to better support the weight of the wall.



Jayco builds on custom-sized frames, designed specifically for each floorplan. Other manufacturers use stock frames, modifying and welding the frame to fit.

I-Class cambered structural-steel I-beams: Jayco uses a unique molded, one-piece design to prevent unit from twisting; competing three-piece I-beams can warp over time at the welded seams.

#### – so that we can build the industry's most reliable RV









# CLIMATESHIELD

#### **Extend your camping season**

with the Jayco Climate Shield, featured on Seismic. Designed for efficient heating and cooling, Climate Shield protects against extreme heat and extreme freezing — even when temperatures hit a high of 100° F or a low of 0° F.

LIVING ROOM

**KITCHEN** 

**BATHROOM** 

**HOLDING TANK** 

**BEDROOM** 





















#### **UNIT AREA**

All vertical walls

Behind front cap

Roof

Main floor

Slide floor

Bedroom floor

Inside open pin box

Enclosed drop-frame overhang

#### TYPE OF INSULATION

Block foam

Fiberglass insulation

Fiberglass insulation + foil

Fiberglass insulation + foil

Fiberglass insulation + foil

Foil

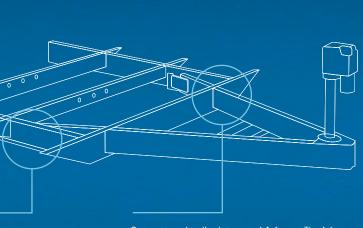
Foil



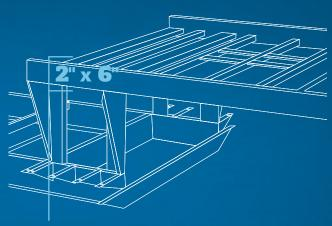
#### extra measures for extra warmth

- 1 In the upper area of the fifth wheel floorplan, Jayco uses a double layer of fiberglass insulation behind the front cap, along with Flexfoil and fiberglass insulation in the floor, to provide extra warmth where it's needed most — in the bedroom.
- 2 Jayco's aerodynamic front cap is engineered to withstand the rigors of the road. This gel-coated fiberglass cap features more support with 1/4" plywood bracing, not typically found on other fifth wheels.

<sup>\*</sup> Seismic was tested in 0° F and 100° F weather over an extended period of time in a controlled environment and all functions of the coach were fully operational. Testing cannot account for natural elements, such as wind or moisture. In actual use, unit may not perform as tested. In addition, outside components are subject to freezing and require steps to properly insulate. Jayco's warranty does not cover damage caused by freezing.



Octane travel trailer integrated A-frame: The A-frame runs through the main frame, preventing the hitch from buckling like competing tack-welded frames.



Seismic fifth wheel frame: The frame over the truck bed is built on superior 2"x 6" tube perimeter structure to better support the bedroom sidewalls. Some fifth wheels have a smaller frame, and these manufacturers may add a sidewall support seam to compensate for expansion joints.



#### THE MAGNUM TRUSS ROOF SYSTEM

#### **50** percent stronger

In a side-by-side comparison test, Jayco's exclusive Magnum Truss Roof System withstood 4,500 lbs. — 50 percent more than other roofs. The difference?

- 3 Jayco uses 5" crowned wood trusses (4 1/2" on Octane), solid-wood studs and oversized nail plates to maximize the roof's load capacity.
- Then, we screw down 3/8" roof decking at every seam, a process that is more durable than stapled construction.
- 5 Finally, our one-piece, sidewall-wrapped DiFlex II material provides the ultimate in leak protection.

#### WALL CONSTRUCTION

#### vacuum-bonded walls

- (5) Using 144 tons of pressure for 16-18 minutes, Octane and Seismic feature durable, vacuum-bonded walls, while smooth, high-gloss fiberglass exteriors provide long-lasting appeal (n/a Octane Super Lite).
- Welded aluminum framing gives our toy haulers a durable, lightweight structure.

#### **GARAGE CONSTRUCTION**

#### fortified for your toys

- Octane and Seismic are among only a few toy haulers in the industry with vacuum-bonded, block foam-insulated, 2" garage floors, delivering added durability for your heavy toys.
- D-rings, rated for 2,500 lbs., are mounted through the vacuum-bonded floor and bolted to a steel plate attached to the frame. Some manufacturers don't add this extra reinforcement.



**Bumper-to-front limited warranty\*** 

# Jayco

Generations of family fun.

# FAMILY **FULL**starts with peace of mind

At Jayco, we build our RVs to handle every adventure, then we back our products with an industry-leading 2-year limited warranty. You won't find a better warranty in the business because the only strings we attach are those that deliver the ultimate in reliability. That's the Jayco difference. So go explore. We have the warranty that will follow you anywhere.

\*For a copy of our 2-year limited warranty with full terms and conditions, please contact your local Jayco dealer.

# FREE Roadside Assistance

Travel worry-free with Jayco's Customer First Roadside Assistance program, yours at no cost during the first year of ownership. This program is offered through Coach-Net, the country's largest RV emergency road service, and gives you immediate access to assistance.

# **CCO**advantage\*

## Jayco's long-term commitment to generations of family fun



Scan this QR code with your smartphone to watch a video about our efforts and the impact we're making on our planet.

ecoadvantage.jayco.com

#### The fun starts with your local Jayco dealer

Your local dealer

From giving advice to selling and servicing products, we consider our loyal dealers the glue in our family bond. Establishing a solid relationship with your local Jayco dealer is a key component in the enjoyment of your new Jayco. By purchasing from a local dealer, you will have a convenient location for sales, parts and service support. We hope you consider them a part of your camping family.

#### **Follow Jayco**







Jayco, Inc., P.O. Box 460, Middlebury, IN 46540, www.jayco.com See dealer for further information and prices. All information in this brochure is the latest available at the time of publication approval. Jayco reserves the right to make changes and to discontinue models without notice or obligation. Photos in this brochure may show optional equipment and props for photography purposes. RVs built for sale in Canada may differ to conform to Canadian codes. ©2014 Jayco, Inc. 15-TYHL-PL 1014-80K Printed in U.S.A.