

asure-Wa

FREEDOM

year 🔹

PLEASURE-WAY INDUSTRIES LTD • WWW.PLEASUREWAY.COM • 1.800.364.0189 e @Pleasureway1
f facebook.com/PWIndustries



CALIFORNIA CALIFORNIA

.



Pleasure-Way Industries Ltd. is once again very proud to be the recipient of the RVDA Quality Circle Award for 2014. Pleasure-Way received marks well above the motorized industry average a fifth consecutive year.

I believe this prestigious award speaks volumes for us as a company. We are proud to be regarded so highly in our field. This award reinforces our core company values of hard work, superior quality, excellence in manufacturing and top-notch customer service. Without the commitment of our valuable and skilled employees, who really are the cornerstone of our company, we wouldn't be able to achieve our goals of producing only the highest quality motorhomes.

Dean Rumpel



302 Portage Avenue Saskatoon, SK Canada S7J 4C6 Toll Free: 800.364.0189

www.pleasureway.com

©Pleasure-Way Industries Ltd. 2013 All Rights Reserved



Pleasure-Way Industries was voted their favorite brand of Class B Motorhome receiving the Gold Readers Choice Award, the only class B maker to receive gold in 2014.

"We are proud to be recognized by Motorhome Magazine readers, they are a large consumer group of well informed and avid RVers. Earning this award as the best brand of Class B motorhome is significant and a real achievement." says Pleasure-Way CEO Dean Rumpel. "We would like to thank the readers for choosing us"

Experience Life... ...The Pleasure-Way

TR

Company Profile

The cornerstone of Pleasure-Way Industries Ltd. was built upon my father's old-fashioned work ethic, pride in craftsmanship and a "customer comes first" approach to business.



Pean Rumpel Dean Rumpel

My name is Dean Rumpel and I am CEO of Pleasure-Way Industries Ltd. I have been involved with the company and have worked my way up through the ranks since Pleasure-Way first began. My family has been invested in the RV industry and lifestyle since 1968, when my father, Merv Rumpel, opened his own RV dealership. In 1986, he decided that he could build a better, higher quality camper van than what he was seeing in the market and Pleasure-Way Industries was born. The idea of building a camper van was not new but his vision of a luxury product with innovative features and superior manufacturing processes lead to the company's humble beginnings.

The cornerstone of Pleasure-Way Industries Ltd. was built upon my father's old-fashioned work ethic, pride in craftsmanship and a "customer comes first" approach to business. We are proud to follow these principles today. Even now, 29 years later, we do not mass produce our motorhomes on assembly lines as each motorhome is hand-crafted and custom-fitted to exacting standards and quality inspections. At Pleasure-Way, we know that quality takes time. It is not a race for us to see who can build the most in the least time, rather, we strive to build the perfect coach for our customers. As a result, we are proud of each and every one of the 12,000 motorhomes we have built and we continue to stand behind our work.

Over thirty percent of our employees have been with us for ten years or more, some have been with us over 20 years, and some have even been with us since the beginning. They all take great pride in what they do and the role they play in making our motorhomes unsurpassed in the industry. Their dedication and commitment to quality is evident in every detail in our coaches and in our incomparable customer service.

I am proud to say that Pleasure-Way is still a family owned and operated company with three generations involved in the production of our motorhomes. You won't find voice mail here; whether you are a current or potential customer, if you have a question we will find the right person for you to talk to and you may even find yourself talking with me!

Pleasure-Way

Contents











- ii Company Profile
- 5 Pleasure-Way Standard Features
- 11 Construction
- 17 Custom Cabinetry
- 23 Stall Installation

- 29 Quality Control
- 31 A Pleasure-Way Lifestyle
- 33 Coach Specifications
- 34 Chassis Specifications
- B/C Warranty Information

Plateau XL

Features AT A GLANCE

- Ultraleather[®] fabric
- · Multiplex wiring c/w dimmable LED lighting
- · Spyder digital tank, LP and battery monitoring system
- · Custom milled maple cabinet doors
- · Power sofa/daybed
- Murphy bed 60" X 74"
- · Opening skylight with screen and blackout blind
- Fantastic vent fan
- · 6 foot 8 inch interior standing height
- 13' power awning
- 16,000 BTU LP furnace
- 13,500 BTU roof air conditioner
- Tankless water heater
- · 6.7 cubic foot 3-way fridge
- · Convection microwave
- · Corian[®] countertops and backsplash



Quality and craftsmanship you can rely on.





170 inch wheel base

Pleasure-Way

Finishing Options Finish your RV to suit your individual needs and desires. I'll just say our van is everything we had hoped it would be. Convenient and easy to drive and park. Dependable, really just needs routine maintenance. Fun! Folks always stop and ask us about it.

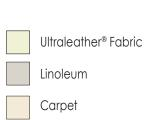
Ron N



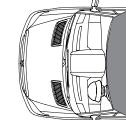
Plateau XL







Pleasure-Way Prestige Floorplan



Correction Closer Cl

Page 3 | Pleasure-Way Industries



Case Former

Plateau XL

More Features

- Stainless steel sinks with single lever faucets
- Flush mount two burner stove with glass
 cover
- Walk-in shower with Corian[®] walls and glass door
- Shower skylight
- Residential style china bowl toilet
- Corian[®] vanity and back splash
- Jack digital TV antenna with range finder
- 32"LED LCD TV and Blu-ray player
- · LP BBQ tee
- 2.5 KW LP generator
- · Welded steel cabin superstructure
- Moulded one piece fiberglass roof, sides, front and rear cap
- Power side entry step
- Two exterior storage compartments
- Driver and passenger swivel seats
- Driver and passenger Ultraleather®
- In-dash Navigation, Bluetooth, AM/FM, and USB
- Dash AC, cruise control and keyless remote entry
- · Power windows, door locks and side mirrors
- 18 U.S. gallon LP tank
- 170" wheelbase Mercedes-Benz cab chassis
- 3.0L V6 turbo diesel
- 5 speed automatic transmission
- Hitch and wiring and 5,000 lb tow capacity
- · Rear view backup camera



See the Difference Quality Makes

Cool Comfort

Ultraleather's innovative strengthening technology makes this luxurious supple fabric exceptionally durable and stain resistant. Ultraleather® was engineered to meet the growing demand for environmental responsibility. However, it also offers the following advantages:

- exceeds heavy-duty industry abrasion standards by 13 times
- scratch, nick and blemish resistant
- stays cooler than genuine leather in warm climates
- void of plasticizers, heavy metal, formaldehyde, and pyroxylin
- cleans effortlessly with soap and water
- pet hair doesn't penetrate and weave in like regular fabric.

The Beauty of Dupont Corian®

Dupont Corian® has a rich, sleek look, much like granite and quartz, but has a number of advantages over these very heavy surfaces. Dupont Corian® is easy to clean, hygienic and extremely stain resistant because it is nonporous so bacteria and stains do not penetrate its surface. Dupont Corian® is hand-crafted and assembled in our on-site mill shop. After the initial shape has been cut on our CNC Router, the lengthy process of transforming the Corian® into counter tops, back splashes and shower surrounds begins. Each individual piece of Corian® is hand-sanded three different times with varying degrees of grit sandpaper. This process is followed by two intense sessions of hand



polishing to achieve the beautifully deep and rich seamless solid surface look that conforms to our exacting standards. This is an extremely labour intensive process. On average, we spend a total of sixteen hours hand-sanding and polishing the Corian[®] surfaces in our motorhomes.

Electrical Technology

In all current models, Pleasure-Way uses multiplex wiring. This wiring system provides power to a common distribution center which is controlled by centralized switch panels that connect to the control center via cat5 network wiring. Multiplex wiring reduces the number of individual switches and combines them into three contemporary switch panels to control multiple functions of the coach. For example, when you enter the coach you are able to turn on all the lights at once with a master light switch. You may also dim the interior lights by pressing and holding the switch to your desired lighting level.

Multiplex wiring reduces about 40 percent of the 12 volt wiring harness. In the case of the Plateau XL, over 500 feet of wire and hundreds of individual wiring connections have been eliminated.

Optional Electric Techology

Due to the increased demand for off-grid camping, Pleasure-Way has introduced a solar package from GoPower! by Carmanah as an option on all models. A roof mounted collector panel and integrated charging system allow for extended use of 12VDC systems when not plugged into shore power or running the generator. The solar system constantly provides power to the coach battery which maximizes coach battery use and overall battery health and vitality.





LED Lighting

At Pleasure-Way, we predominantly use recessed LED lighting technology throughout our motorhomes. Not only do LED lights save on battery life, but they do not produce heat like regular incandescent or halogen lights. LED lights are cool to the touch, energy efficient and provide a clean and stylish appearance. Going the extra mile, Pleasure-Way takes the additional time to recess and enclose the wiring harness for the LED lights in the rear upper cabinetry. This provides a clean interior cabinet and maximizes available space.



Optional Phantom® Residential Screen Door.

The new Phantom screen door is available on the Plateau TS &FL. The Phantom aluminum framed retractable screen door allows fresh air in and keeps insects out. The screen door features a positive latching system and retracts out of the way when not in use.



Blum® and Hafele® Hardware

Like many luxury homes, Pleasure-Way uses Blum® European

cabinet hinges and Hafele® door stays. Blum® European hidden hinges provide a clean, contemporary exterior appearance and superior quality backed by a lifetime warranty. Hafele® adjustable door stays gives you precise control of the cabinet door opening. You can adjust the door stay to allow the cabinet door to stay open at any degree of opening and ensure your door



will never fall when you least expect it. Other examples of our commitment to quality are the use of metal full extension ball bearing drawer glides, baltic birch seven ply plywood drawer boxes and positive catch cupboard and drawer latches.

The Science of Sleeping

Pleasure-Way takes a three-tiered approach to ensure your good night's sleep. We combine a base layer of medium density foam topped with a minimum three inches of visco-elastic memory foam, which is further topped with Dacron helping insulate the foam resulting in a cooler bed and smoother Ultraleather® finish. Visco-elastic memory foam conforms to your individual curves to relieve pressure points. Imagine being completely supported and embraced as you sleep. Rather than sleeping on your side and feeling pressure on your shoulders, hips and knees, imagine being comfortably supported on a perfect surface that supports and conforms to all parts of your body. Pressure points are eliminated as they become evenly distributed across your side. You spend a third of your life sleeping, so don't settle for anything less than the best quality sleep.



Lexor - TS

Features AT A GLANCE

- Dometic 3-way 4.9 cubic ft. fridge
- 11,000 BTU roof air conditioner
- 13 ft. power awning
- Multiplex wiring c/w dimmable LED lighting
- Power Sofa c/w memory foam and Ultraleather[®]
- 2 burner LP flush mount stove
- Convection microwave
- Corian[®] countertops
- Stainless steel sinks
- 16,000 BTU LP furnace
- Fantastic vent fan
- Tankless water heater
- Color coded plumbing lines
- Dual coach batteries

Pleasure-Way



D

D

ILEDOOR-TH

Dodge Ram Promaster

Discover the freedom and live the dream!





159 inch wheel base

Pleasure-Way


Finishing Options Finish your RV to suit your individual needs and desires.

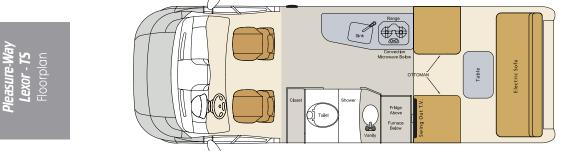




Great things come in small packages.









Ultraleather® Fabric

Linoleum

Carpet



Lexor - TS

More Features

- Rear view backup camera
- 6 ft. 3 in. interior standing height
- Custom milled solid maple doors
- Queen size 76" X 73" bed
- 24" LED, LCD TV and Blu-Ray Player
- Private enclosed bathroom with shower, sink and vanity
- Thetford china bowl toilet
- Solar panel
- Exterior utility shower
- LP BBQ tee connection
- Onan 2.8 KW gas generator
- In-dash Navigation
- Dodge Ram Promaster 159" wheelbase
- 3.6 liter V6 Pentastar
- Front wheel drive, 6 speed transmission
- Chassis AC, cruise control and keyless remote entry
- Power windows, door locks and side mirrors



With Pleasure-Way's Five Year Freedom Warranty you can rest easy knowing you are protected for the next five years. Enjoy the freedom, security and reliability you deserve for a long time to come.

Pleasure-Way

Construction

You will not find an assembly line at Pleasure-Way Industries Ltd. We do not use this popular and timesaving method of manufacturing. We refuse to sacrifice fit, finish, quality and safety for time and cost savings.

At Pleasure-Way Industries, we give each motorhome we build the meticulous care and attention it deserves. On average, it takes six weeks and over four hundred man hours to finish just one Pleasure-Way motorhome! Pleasure-Way's unique construction process strays very far away from most recreational vehicles manufacturers that mass produce thousands of coaches in a fraction of the time.

The construction of Pleasure-Way motorhomes involves measuring, constructing and hand-fitting custom made parts onto each individual chassis. Why you ask? The answer is simple. Even though all chassis of a particular make and model, such as Ford, Mercedes or Chevrolet, appear to be identical to each other, there can be slight tolerance differences in the body by up to a quarter of an inch! This can greatly affect the fit and finish of each individual component of the motorhome. That is why at Pleasure-Way we hand fit and trim each individual part, from running boards to wall partitions, to perfectly fit each particular coach. Once the specific piece has been custom fit, it will be serialized with that particular coach's chassis vehicle identification number and it will be installed later in the production process to that exact unit.

The first phase of the construction of a Pleasure-Way motorhome begins in the welding/metal fabrication department. Here, the skilled team of fabricators precisely weld tubular steel to create the floors, roofs and side walls of the motorhome. The level of steel fabrication varies depending on the chassis and the coach design. From reinforcing cut-outs on the Mercedes-Benz uni-body chassis to the complete steel-framed super body of the Plateau XL, the time spent in this first phase of construction exceeds fifty hours per motorhome. As a comparison, an average class C motorhome that is mass produced is completely assembled and ready to paint in 2.5 days.

Once the welding process has been completed, the fibreglass department takes over and hand fits each customized piece of fibreglass to its specific coach. Each fibreglass component is formed into a mold, which first is sprayed with a paintable gel coat, and then a mixture of resin and fibreglass is sprayed into the mold to the precise thickness required for the strength and structural









integrity of that piece. After the fibreglass has been sprayed into the mold, a trained team will methodically hand roll the entire part to ensure that there are no air pockets and the fibreglass is uniform throughout the part. This time-consuming process further ensures that each component meets or exceeds our high quality standards.

Bonding fibreglass to either steel or fibreglass components is regarded as a superior technique realtive to other forms of fastening. Fibreglass is bonded to steel using a product called Sika Flex. This special adhesive ensures a higher standard of structural strength and allows fibreglass components, such as our one-piece molded Pursuit roof, to be attached to the body without having to use multiple fasteners. By eliminating the process of screwing exterior parts to the chassis, Pleasure-Way has eliminated potential entry points for water leaks that typically plague the recreational vehicle industry.

Another distinguishing feature you will find in Pleasure-Way Industries Ltd.'s production process is our use of Glasurit automotive paint on all of our surfaces. Glasurit is commonly found on such famous automotive brands as Rolls Royce, Bently and Mercedes-Benz. This product is far superior to the more common and far more economical gelcoat finishes typically found throughout the recreational vehicle industry. Therefore, at Pleasure-Way, every part, such as the fibreglass running boards, must be sanded by hand to ensure the proper paint procedures are being met to produce that perfect paint finish you expect to see on a luxury vehicle. Each piece is sanded, primed, painted and finally clear coated by hand to achieve this high-end, luxurious result. Even what are commonly considered to be the less consequential parts of a motorhome, such as exterior vents and hatches, are all painted to match the exterior of our coaches.

Attention to detail and our commitment to quality and safety (as well as our refusal to compromise quality for cost and time savings) set Pleasure-Way Motorhomes above the rest. We refuse to settle for less than the best so why should you?






Plateau TS

Features AT A GLANCE

- Large kitchen, serving area to passenger side door
- Corian[®] countertop
- Power sofa c/w memory foam
- Two-stage sliding door
- 13 ft. power awning
- Large 6 cubic foot 3-way fridge/freezer
- Convection microwave
- 16,000 BTU furnace
- Ultra-leather upholstery
- Excellent fuel economy
- Full body paint
- Exterior shower
- 5000 lb. rated hitch and wiring
- In-dash navigation system
- Back up camera

Pleasure-Way

Ultraleather® upholstery



Photoson-To





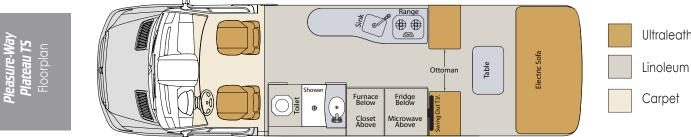


18 -22 est mpg hwy

Pleasure-Way Finishing Options

Finish your RV to suit your individual needs and desires.











Plateau TS

More Features

- Private enclosed bathroom c/w Corian[®] counter top and vanity
- Recessed LED lighting
- Hand crafted Maple cabinetry
- Pass through storage under sofa
- 2.5 KW LP generator
- Exterior mount spare tire carrier
- Mercedes-Benz 2.1 liter 4 cylinder
 7 speed transmission
- Optional 3.0 liter 6 cylinder
 5 speed transmission
- Multi-function steering wheel c/w trip calculator
- Blind spot monitoring
- Collision prevention assist
- · High beam assist
- · Lane keeping assist
- Fog lamps
- · LED/LCD TV c/w Blu-ray Player
- 11,000 BTU Penguin roof air
- Thetford china bowl toilet
- Low profile Fan-Tastic fan
- A driver's dream
- Water heater bypass setup
- Baltic Birch drawers c/w full extension ball bearing glides



With Pleasure-Way's Five Year Freedom Warranty you can rest easy knowing you are protected for the next five years. Enjoy the freedom, security and reliability you deserve for a long time to come.

A Touch of Closs

Pleasure-Way

Custom Cabinetry

Beautiful, hand-crafted cabinetry is one of our hallmarks at Pleasure-Way Industries Ltd. We create our custom cabinetry in our on-site mill shop. Here, our skilled crafts people transform raw hard wood maple into exquisite fluted crown moldings and stunning stile and rail maple doors. Our mill shop team place raw maple planks through a rip saw to create the individual strips of maple in the exact widths that are required to make our solid maple doors. After the maple has been ripped, it is placed through a moulder which shapes the maple to the appropriate thickness and profile and then we cut them to the exact measurement required for each individual motorhome. The maple strips are then run through a shaper to create the mortise and tennon joints. The strips are then glued together by hand forming the door and clamped until they have dried. Once the maple door has dried and passed our quality control, it is placed through a door sander to ensure its correct thickness. It is then ready for the final finishing stage, in which the maple cabinet door is hand-sanded, hand-stained and lacquered. Each door recieves three coats of stain and two coats of lacquer. All of our high quality stains and lacquers are water-based, which is better for the environment, as well as being safer for our employees and consumers.

Our exquisite, hand-crafted cabinetry is very labour intensive to create. On average, it takes over twenty-two hours to finish just one set of cabinet doors for each and every coach we produce.



"Beautiful, hand-crafted cabinetry is one of our hallmarks at Pleasure-Way Industries Ltd. "



Plateau FL

Features

AT A GLANCE

- Large kitchen, serving area to passenger side door
- Corian[®] countertop
- · Power sofa c/w memory foam
- Two-stage sliding door
- 13 ft. power awning
- 3.8 cubic foot 3-way fridge/freezer
- Convection microwave
- 16,000 BTU furnace
- Ultraleather® upholstery
- Excellent fuel economy
- Full body paint
- 5000 lb. rated hitch and wiring
- In-dash navigation system
- Back up camera
- Private enclosed bathroom c/w Corian[®] counter top and vanity
- Recessed LED lighting







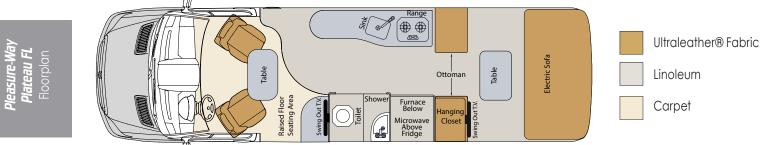
13ft power awning

Pleasure-Way

Finishing Options Finish your RV to suit your individual needs and desires.

Plateau FL









Plateau FL More Features

AT A GLANCE

- Hand crafted Maple cabinetry
- Pass through storage under sofa
- 2.5 KW LP generator
- Exterior mount spare tire carrier
- Mercedes-Benz 2.1 liter 4 cylinder
 7 speed transmission
- Optional 3.0 liter 6 cylinder
 5 speed transmission
- Multi-function steering wheel c/w trip calculator
- Blind spot monitoring
- · Collision prevention assist
- · High beam assist
- · Lane keeping assist
- Fog lamps
- · LED/LCD TV c/w Blu-ray Player
- 11,000 BTU Penguin roof air
- Thetford china bowl toilet
- Low profile Fan-Tastic fan
- A driver's dream
- Water heater bypass setup
- Baltic Birch drawers c/w full
 extension ball bearing glides



With Pleasure-Way's Five Year Freedom Warranty you can rest easy knowing you are protected for the next five years. Enjoy the freedom, security and reliability you deserve for a long time to come.

Created not Manufactured





The Art of

Stall Installation

Most recreational vehicles are built on assembly lines, with the interiors and cabinetry being stapled together in a menagerie of paneling and wooden sticks. The walls and roof are typically installed last. Many of these recreational vehicles feature a meagre twelve-month warranty.

Pleasure-Way motorhomes are not built on an assembly line; rather they are built in stalls, where one dedicated cabinet craftsman will build and install the entire coach cabinetry himself. Each of our cabinet craftsmen will build on the same chassis make and model for several years to refine and master his craft before moving onto different chassis and coach floor plans.

Every Pleasure-Way motorhome is built in its own stall where one of our skilled craftspeople will hand-fit, measure and template the individual pieces into the interior masterpiece you see. As a result, our custom cabinets precisely hug the interior walls of our motorhomes. Due to our meticulous hand-fitting and measuring process, our cabinets fit perfectly. We do not need to use plastic moldings to hide the gaps and cracks commonly found in many recreational vehicles. At Pleasure-Way, we are proud to say that we build our motorhomes to last and our manufacturing process reflects that. We cannot imagine using a process that employs staples as a way to adhere surfaces and cabinetry; indeed, our manufacturing process is entirely staplefree. Wall partitions, end gables and upper cabinets are all screwed together and fastened with steel angle brackets for superior strength and quality. Cabinets are anchored into the coach floor and wall blocking that is adhered to the inside wall to ensure their strength. This extra step adds stability to the cabinetry and it also helps to ensure a more peaceful, rattle-free ride!

Finishing - it's in the details

Most interior trim pieces, such as crown, fluted and corner mouldings, are perfected in our mill shop. Each piece is milled from solid hard wood maple then sanded, stained and lacquered with the same attention to detail as our cabinet doors. When attaching the final trim pieces, our finishing department team will glue and nail the trim into place, then meticulously blend the minute nail holes with the matching wax fill. At Pleasure-Way, we know that quality and excellence take time and we do not believe in sacrificing quality for economy. We are not afraid to take our time and do whatever it takes to create an outstanding motorhome.



Ascent

Features AT A GLANCE

- Outstanding maneuverability, parks and drives like a full size car
- Feature rich interior
- Power awning
- LED lighting
- In-dash navigation
- Luxurious Ultraleather[®] upholstery

-

- Back up camera
- Memory foam
- 5000 lb. hitch and wiring

Unparalleled design and legendary engineering





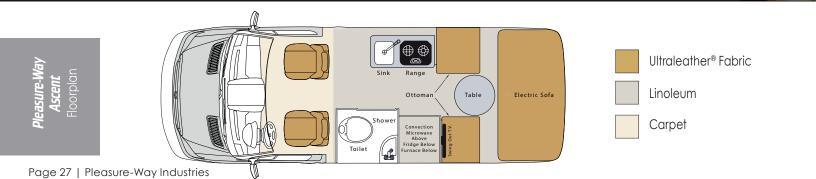
144 inch wheel base



Finishing Options Finish your RV to suit your individual needs and desires.



A Pleasure-Way to travel and a luxurious home on the road.





Ascent

More Features

- · Hand-crafted maple cabinetry
- Storage under sofa
- 2.5 KW LP generator
- Exterior mount spare tire carrier
- Mercedes-Benz 2.1 liter 4 cylinder 7 speed transmission
- Multi-function steering wheel c/w trip calculator
- Blind spot monitoring
- · Collision prevention assist
- · High beam assist
- Lane keeping assist
- Fog lamps
- LED/LCD TV c/w Blu-ray Player
- 11,000 BTU Penguin roof air
- Thetford china bowl toilet
- Low profile Fan-Tastic fan
- A driver's dream
- Water heater bypass setup
- Baltic birch drawers c/w full extension ball bearing glides



With Pleasure-Way's Five Year Freedom Warranty you can rest easy knowing you are protected for the next five years. Enjoy the freedom, security and reliability you deserve for a long time to come.

Pleasure-Way

Quality Control

Pleasure-Way Industries Ltd. has a very complex system of checks and balances, which serves to promote the highest level of quality control. Every craftsperson who has worked on any part of the construction of the motorhome signs off on a detailed work sheet confirming the work they have performed. Our quality control team audits every single coach we produce and every craftsman's work on that motorhome must meet our rigorous standards and testing. In the event that a deviance is found, the appropriate team member is called upon to correct the issue then sign off again to confirm that the matter has been resolved. This meticulous process holds all team members accountable for their work and allows us to quickly adapt to product changes or design improvements. Our most rigorous and arduous quality control system comes from our craftspeople themselves who take so much pride in their work that nothing but their best will do; that is how dedicated they are in creating the best motorhome possible!

The final stage of the quality control audit is a test drive. We do this to ensure that we are happy with the handling and ride of each coach. Once this is completed, we deliver each coach to the respective dealership via a flatbed transport truck. This ensures the delivery of the coach arrives in the premium condition you would expect and allows you to be the one to personally "break in" the chassis of the motorhome, rather than a third party delivery driver.

Pleasure-Way Industries Ltd. is so confident in the motorhomes we design and construct that we back them by the Pleasure-Way Freedom Five-Year limited coach warranty.





With Pleasure-Way's Five-Warranty you can rest easy are protected for the next





Seal Tech Water Leak Detection

As part of our complex testing regime, every coach is "seal tech" tested. We test the coach for water leaks by installing the seal tech machine. This machine pressurizes the inside of the motorhome forcing air to expand outward. Once this is in place, we spray a combination of water and soap over the entire exterior of the coach. If there are any water leaks, they are easily identified by large soap bubbles forming on the exterior of the coach. This critical procedure is part of the backbone of our quality control process.



Year Freedom knowing you five years."





Pleasure-Way

Lifestyle

Touring or travelling in a Class B RV affords some unique advantages over traditional RV'ing in a larger Class A, Class C or pull-type trailer. There are the more obvious advantages of stress-free driving, easy and accessible parking, and the ability to get into 'off the beaten track' locations. There are also a host of less obvious advantages and opportunities when travelling in a more compact and versatile Class B motorhome. Consider the ability to visit friends and relatives for family functions, reunions, graduations and weddings. You can pack up and go without making hotel reservations or inconveniencing your host. Imagine that you can show up for a family reunion and leave your Pleasure-Way in the drive, allowing you to enjoy festivities without having to drive to and from a hotel and without any major inconvenience to your host. You are bringing your own bedroom, bathroom, kitchen and lounge area to the party!

Whether you are a seasoned full-timer or a first-time newbie, something has drawn you into the RV lifestyle. Memories will be created, friends will be made and stories will be shared. RVing holds something different to each of us. Pleasure-Way is fortunate to have a wonderful group of people who have formed our Pleasure-Way Owner's Clubs. These clubs are based on the east and west coasts of the United States and western Canada. Regardless of where you live, owners from around North America have fallen in love with the Class B motorhome lifestyle and participate in our club rallies.



2007 Lexor TS Waterton National Park (Canada) Relaxing in a day-use area by the lake after a long day of hiking.

Here are some Pleasure-Way owners living the lifestyle...



2011 Excel TS Otona Florida Enjoying aweekend camping trip at at Ortona South ACOE campground!



2006 Plateau TS Slab City, California

December 2011: Life wouldn't be complete without sitting outside on a cool evening watching a spectacular sunset and the clouds changing colours after the sun goes down in the middle of the California desert. It really is a Dream Van! Life is so much better when you travel the Pleasure Way!





2014 Pursuit Valley of Fire State Park, Nevada Looking down from the Civilian Conservation Corps cabins at Valley of Fire State Park, Nevada

2013 Plateau TS Lake Crescent, Olympic National Park The lodge at Lake Crescent is one our favorite locations for a tasty lunch and a spectacular view



2014 Ascent Prince of Wales Hotel, Waterton Lakes National Park. The luxury of the Pleasure Way Ascent feels like a 5 star hotel!

Pleasure-Way COACH SPECIFICATIONS

COACH SPECIFICATIONS	ASCENT	PLATEAU TS	PLATEAU FL	PLATEAU XL	PROMASTER LEXOR	
MEMORY FOAM REAR CUSHIONS	V	V	V	V	V	
COPPER OR NATURAL MAPLE HARDWOOD CABINETRY	√	✓	✓	✓	√	
	√	✓	✓	✓	✓	
3-WAY FRIDGE/FREEZER 3.8 CU FT	✓		✓			
3-WAY FRIDGE/FREEZER TWO DOOR 6 CU FT		✓	î			
3-WAY FRIDGE/FREEZER 6.7 CU FT				✓		
3-WAY FRIDGE/FREEZER 5 CU FT	-				✓	
2.5 KW ONAN LP GENERATOR	✓	✓	✓	✓		
2.8 KW ONAN GAS GENERATOR					✓	
2 BURNER LP FLUSH MOUNT STOVE	✓	✓	✓	✓	✓	
MICROWAVE	√					
MICROWAVE/CONVECTION		✓	✓	✓	✓	
11 000 BTU ROOF MOUNT AIR CONDITIONER	√	✓	✓		✓	
13 500 BTU ROOF MOUNT AIR CONDITIONER				✓		
16 000 BTU AUTO-IGNITE FURNACE	√	✓	✓	✓	✓	
24 INCH FLATSCREEN TV WITH BLU-RAY PLAYER	√	✓	✓		✓	
32 INCH FLATSCREEN TV WITH BLU-RAY PLAYER				✓		
PRIVATE WET BATHROOM WITH SHOWER AND SINK	√	✓	✓		✓	
PRIVATE DRY BATHROOM WITH SEPARATE ENCLOSED SHOWER				✓		
HITCH AND WIRING	√	✓	✓	✓	✓	
POWER AWNING	√	✓	✓	✓	✓	
REAR POWER SOFA C/W TWO SEATBELTS	√	✓	✓		✓	
LED LIGHTING	√	✓	✓	✓	✓	
MULTIPLEX WIRING/DIMABLE LIGHTING	√	✓	✓	✓	✓	
SHURFLO DEMAND WATER SYSTEM	√	✓	✓	✓	√	
6 GAL SUBURBAN AUTO IGNITE WATER HEATER	√	✓	✓			
ON DEMAND WATER HEATER				✓	✓	
SINGLE COACH BATTERY	√	✓	✓	✓		
DUAL COACH BATTERY					√	
COACH BATTERY DISCONNECT	√	\checkmark	\checkmark	\checkmark	\checkmark	
45 AMP CONVERTER WITH CHARGE WIZARD	√	\checkmark	\checkmark	\checkmark	\checkmark	
FLIP UP COUNTER EXTENSION	√	\checkmark	✓		\checkmark	
LOW PROFILE FAN-TASTIC FAN	√	✓	✓	✓	✓	
WATER HEATER BYPASS	√	✓	✓			
LP CO AND SMOKE DETECTOR	√	✓	\checkmark	\checkmark	\checkmark	
5 LB FIRE EXTINGUISHER	√	✓	✓	\checkmark	✓	
MONITOR PANEL FOR HOLDING TANKS LP AND BATTERY	√	✓	✓	✓	✓	
EXTERIOR SHOWER	√	✓		✓	√	
HEMMED LOOSE LAY CARPET	~	\checkmark	\checkmark	\checkmark	\checkmark	
REAR DOOR PASS THROUGH STORAGE		✓	 ✓ 		✓	
CABLE TV HOOK UP	~	\checkmark	\checkmark	\checkmark	\checkmark	
JACK DIRECTIONAL DIGITAL ANTENAE C/W SIGNAL BOOSTER				✓		
WINEGARD DIRECTIONAL ANT. C/W SIGNAL BOOSTER	√	\checkmark	\checkmark		\checkmark	



MECEDES BENZ SPRINTER/SHORT WHEELBASE ASCENT MECEDES BENZ SPRINTER/LONG WHEELBASE PLATEAU SERIES MERCEDEZ CUT AWAY CHASSIS PLATEAU XL SERIES DODGE PROMASTER CHASSIS LEXOR SERIES

GVWR	8,550 LB/3,878KG	11,030 LB/5,003 KG	11,010 LB / 5003 KG	9,350 LB / 4,241 KG
		W DUAL REAR WHEEL	W DUAL REAR WHEEL	
STANDARD ENGINE	2.1L 4 CYL BLUE TEC TURBO DIESEL	2.1L 4 CYL BLUE TEC TURBO DIESEL	3.0L V6 BLUE TEC DIESEL	3.6L V6 PENTASTAR
OPTIONAL ENGINE	N/A	3.0L V6 BLUE TEC TURBO DIESEL	N/A	N/A
HP RATING	2.1L 4 CYLINDER-161 HP/3.0L V6-188HP	2.1L 4 CYLINDER-161 HP/3.0L V6-188HP	188 HP	283 HP
TORQUE RATING	2.1L 4 CYL-265 LB-FT @ 1,400-2,400 RPM	2.1L 4 CYL-265 LB-FT @ 1,400-2,400 RPM	325 FT LBS @	260 FT-LBS 1,400 - 2,400 RPM
OPTIONAL ENGINE TORQUE RATING	N/A	3.0L V6-325 LB-FT @ 1,400-2400 RPM	N/A	N/A
WHEELBASE	144 INCHES	170 INCHES	170 INCHES	159 INCHES
TRANSMISSION	7G-TRONIC + 7 SP AUTO	7G-TRONIC + 7 SP AUTO	5 SP AUTOMATIC	6 SP AUTOMATIC
OPTIONAL ENGINE TRANSMISISON	N/A	5 SP AUTO		
REAR AXLE RATIO	3:92 RATIO	4:18 RATIO	4:18 RATIO	N/A FRONT WHEEL DRIVE
FUEL TYPE /TANK CAPACITY	DIESEL/26 US GAL	DIESEL/26 US GAL	DIESEL/26 US GAL	GAS/24 US GAL
OCKING FUEL FILL	YES	YES	YES	YES
CHASSIS AIR CONDITIONING	YES	YES	YES	YES
POWER WINDOW, DOOR LOCKS, MIRRORS	YES	YES	YES	YES
REMOTE KEYLESS ENTRY	YES	YES	YES	YES
TEERING WHEEL POSITIONING	TILT AND TELESCOPIC	TILT AND TELESCOPIC	TILT AND TELESCOPIC	TELESCOPIC
BRAKING SYSTEM (4 WHEEL)	DISC BRAKES WITH ABS	DISC BRAKES WITH ABS	DISC BRAKES WITH ABS	DISC BRAKES WITH ABS
STABILITY AND TRACTION CONTROL	ADAPTIVE ELECTRONIC	ADAPTIVE ELECTRONIC	ADAPTIVE ELECTRONIC	ELECTRONIC STABILITY CTRL
IRE PRESSURE MONITORING	YES	NO	NO	YES
TRES (ALL SEASON)	LT245/75R/16	LT245/75R/16	LT245/75R/16	LT225/75R/16C
ALTERNATOR/CHASSIS BATTERY	14V 200 AMP/12V 100AH	14V 200 AMP/12V 100AH	14V 200 AMP/12V 100AH	220 AMP/12 V 95AH
AIR BAGS (DRIVER AND PASSENGER)	YES	YES	YES	YES
N-DASH NAVIGATION/AUDIO	YES	YES	YES	YES
REAR VIEW CAMERA SYSTEM	YES	YES	YES	YES
SWIVEL SEATING (DRIVER AND PASSENGER)	YES	YES	YES	NO
MART WHEEL FUNCTIONS	STANDARD	STANDARD	N/A	YES
MERCEDES COLLISION PREVENTION ASSIST	STANDARD	STANDARD	N/A	N/A
MERCEDES HIGH BEAM ASSIST	STANDARD	STANDARD	N/A	N/A
MERCEDES BLIND SPOT ASSIST	STANDARD	STANDARD	N/A	N/A
MERCEDES LANE KEEPING ASSIST	STANDARD	STANDARD	N/A	N/A

WEIGHTS AND MEASURES

	ASCENT	PLATEAU TS	PLATEAU FL	PLATEAU XL	LEXOR PROMASTER
LENGTH-BUMPER TO BUMPER	19 ' 7"/ 594CM	22' 9"/693CM	22' 9"/693CM	22' 9"/693 CM	20 ' 11"/637CM
LENGTH BUMPER TO REAR MOUNT SPARE	20 ' 9"/692CM	23' 11"/729CM	23' 11"/729CM	N/A	N/A
WIDTH WITH SIDE MIRRORS EXTENDED	7' 11"/241CM	7' 11 "/241CM	7' 11"/241CM	9'1.5"/278CM	8' 2.5"/250CM
OVERALL HEIGHT	9' 7"/292CM	9' 8"/295CM	9' 8"/295CM	11'/335CM	9' 3.5"/283CM
INTERIOR STANDING HEIGHT	6' 3"/190CM	6' 3"/190CM	6' 3"/190CM	6' 8"/203CM	6' 3"/190CM
FRESH WATER TANK CAPACITY	20 US GAL/75L	30 US GAL/113L	30 US GAL/113L	28 US GAL/106L	29 US GAL / 109L
GREY WATER TANK CAPACITY	15 US GAL/57L	35 US GAL/132L	35 US GAL/132L	30 US GAL/113L	20 US GAL/75L
BLACK WATER TANK CAPACITY	10 US GAL/38L	12 US GAL/45L	12 US GAL/45L	21 US GAL/79L	12 US GAL/45L
LP GAS TANK CAPACITY AT 80% FILL	10 US GAL/42LBS/38L	12 US GAL/45LBS/38L	12 US GAL/45LBS/38 L	18 US GAL/75LBS/68 L	5.9US GAL/24LBS/22.3 L
FUEL TYPE	DIESEL	DIESEL	DIESEL	DIESEL	GASOLINE
FUEL TANK CAPACITY	26 US GAL/98L	26 US GAL/98L	26 US GAL/98L	26 US GAL/100 L	24 US GAL/90 L
TOWING CAPACITY	5,000 LBS	5,000 LBS	5,000 LBS	5000 LBS	2,150 LBS
QUEEN BED SIZE	70"W X 72"L	70"W X 76"L	70"W X 76"L	60"W X 74"L	73"W X 76"L
DRIVERS SINGLE BED	24"W X 70"L	24"W X 76"L	24"W X 76"L	N/A	26"W X 74"L
PASSENGER SINGLE BED	24"W X 72"L	24"W X 76"L	24"W X 76"L	N/A	26"W X 69"L

* DUE TO OUR ONGOING COMMITMENT TO IMPROVEMENTS, PLEASURE-WAY RESERVES THE RIGHT TO MAKE PRODUCT CHANGES AT ANY TIME WITHOUT INCURRING OBLIGATIONS. VAN CHASSIS STANDARDS MAY ALSO CHANGE WITHOUT INCURRING ANY OBLIGATION.



WARRANTY

2015 Mercedes-Benz Warranty

Basic Limited Warranty - coverage 3 years or 36,000 miles / 60,000 kms Diesel Engine Limited Warranty - coverage for 5 years or 100,000 miles / 160,000 kms Mercedes-Benz Roadside Assistance

2015 Dodge Warranty USA

Basic Limited Warranty - coverage 3 years or 36,000 miles Powertrain Limited Warranty - coverage for 5 Years or 100,000 miles Roadside Assistance for 5 years or 100,000 miles

2015 Dodge Warranty Canada

3/60 Basic Warranty - coverage 3 years or 60,000 kms Powertrain Limited Warranty - coverage for 5 Years or 100,000 kms Roadside Assistance for 5 years or 100,000 kms

Pleasure-Way 5 Year Freedom Warranty

ear or 60,000 miles / 100,000 kms Limited Warranty

Pleasure-Way Industries Ltd. warranties the specified new 2015 Pleasure-Way Motorhome free from defects in material and craftsmanship, on portions manufactured by Pleasure-Way Industries Ltd. under normal use and service.

Please Note:

Due to our policy of continuous improvements, Pleasure-Way Industries Ltd. reserves the right to make product changes at any time without notice or incurring obligations whatsoever, including but not limited to; prices, styling, design, colors, construction, equipment, materials, and specifications. Some motorhomes depicted in the brochure may be shown with optional equipment. Please see your dealer for additional information or contact Pleasure-Way Industries Ltd. Estimated fuel consumption may vary depending on conditions and driving habits. Estimates are based on consumer feedback.

Pleasure-Way

302 PORTAGE AVENUE, SASKATOON, SASKATCHEWAN CANADA S7J 4C6 TEL: (800)364.0189 FAX: (800)934.7085

WWW.PLEASUREWAY.CON

