



LIKE NO OTHER ULTRA LITE ON EARTH









Aerolite celebrates its 20TH ANNIVERSARY with some of our finest features yet. King sized beds, porcelain toilets, spacious barreled ceilings and LED lighted power awnings take this RV to an entirely new level. Twenty years of refinement and innovation make Aerolite a true campground legend.





TRI-FOLD SOFA

Whether it's extra sleeping space or just a place to enjoy the show, this optional tri-fold deluxe sofa is both comfortable and convenient.



TOUCH CONTROL

Easily transform your living space with your convenience center that makes operating slide rooms, awnings, and lights easier than ever.



POWDER ROOM

Enjoy the conveniences of a handy detachable shower head, the durability of the decorative tub surround and the illumination of the extra large skylight.



THE MASTER

All Aerolite travel trailers feature king sized beds in the master bedroom. You'll find it's just what the doctor ordered after a long day of exploring your surroundings.

EXPANDED SPACE

Aerolite Expandable features floorplans that make the best use of space with multiple fold down tent beds for ultimate living and sleeping convenience.











INNOVATION IN SPACE

MULTI-PURPOSE REVOLUTION With a reputation founded on innovation, Aerolite's 20th Anniversary Edition continues to build on this rich heritage. Our unique multi-purpose area serves as a sleeping room with two retractable and height-adjustable bunks, a play space for the kids and the "four-legged" members of the family, or a storage spot with outside access when you're loading up and heading out.

AEROLITE STANDARDS AND OPTIONS

PREMIUM PACKAGE EXTERIOR FEATURES

13,500 BTU Ducted AC

Dark-Tinted Safety Glass Windows

Double/Triple Entry Steps

Entry Assist Handle

Easy Lube Axles

Exterior Shower

Front & Rear Stabilizer Jacks

LP Gas Quick Disconnect

Outside Speakers

Patio & Hitch Lights

Spare Tire & Carrier

Stabilitrack Suspension System

TV Antenna

PREMIUM PACKAGE INTERIOR FEATURES

12V Bath Exhaust Fan

3-Burner Range Top w/Oven

6 CU FT Double Door Refrigerator

6 GAL Gas/Electric DSI Water Heater

Bath Skylight

Beauflor® Flooring

Bedroom TV Hookup w/LCD Backer

Black Refrigerator Insert

Cable/Satellite TV Hookup w/Booster

Centralized Utility Panel

Microwave

Night Shades throughout Living Area

Residential Flip Sofa

Range Hood w/12V Fan/Light

Swivel Rockers (288, 294, 302)

20TH ANNIVERSARY EDITION PACKAGE

20th Anniversary Badging - Front & Door Side

20th Anniversary Sofa Pillows (2)

20th Anniversary Design Slideroom Center Block

Evolution Full-Body Color Scheme Graphics

Soft Touch Heavy Stitch Residential Furniture

Tri-Tone Colored Gelcoat Fiberglass Sidewalls

AEROLITE PACKAGE

Aluminum Wheels

Aztec Grey Gelcoat Exterior

Black Flush Tank (NA 174, 204, 224)

Crowned Interior Roof (NA 174, 204, 224)

King Bed (NA 174, 204, 224)

EMERALD PACKAGE

30# LP Gas Bottles

Battery Disconnect

Bluetooth Stereo

Painted Fiberglass Front Cap

Porcelain Toilet

Power Awning w/LED Lights

MANDATORY OPTIONS

20th Anniversary Edition Package

Aerolite Package

Aerolite Premium Package

Emerald Package (NA 174, 204, 224)

Heated & Enclosed Underbelly

Radial Tires

Tri-Fold Deluxe Sofa ipo Flip Sofa (272,282,294,302,315 and 326 only)

EXTERIOR OPTIONS

15,000 BTU AC (IPO 13,500)

2nd 13,500 BTU Non-Ducted Bedroom AC (302, 319, 326 only)

Power Tongue Jack (NA 174, 204, 224)

INTERIOR OPTIONS

2nd A/C PREP with 50 AMP service

(302, 319, 326 only/required)

29" Flat Screen TV (288 only)

32" LED Flat Screen TV (NA 174, 204, 224, 288, 302)

39" LED Flat Screen TV (302 only/required)

Free Standing Dinette and Chairs (272,

288, 294, 302-required on 302)

Solid Surface Countertops (NA 172, 204, 224)

DISCLAIMER: Product information is as accurate as possible as of the date of publication of this brochure. All features, floorplans, and specifications in this brochure are subject to change without notice. Please also consult Dutchmen's website at www.Dutchmen.com for more current product information and specifications. Tow Vehicle Disclaimer. CAUTION: Owners of Dutchmen recreational vehicles are solely responsible for the selection and proper use of tow vehicles. All customers should consult with a motor vehicle manufacturer or their dealer concerning the purchase and use of suitable tow vehicles for Dutchmen products. Dutchmen disclaims any liability or damages suffered as a result of the selection, operation, use or misuse of a tow vehicle. DUTCHMEN'S LIMITED WARRANTY DOES NOT COVER DAMAGE TO THE RECREATIONAL VEHICLE OR THE TOW VEHICLE AS A RESULT OF THE SELECTION, OPERATION, USE OR MISUSE OF THE TOW VEHICLE. REFERENCE DUTCHMEN MANUFACTURING OWNERS MANUAL FOR LIMITED WARRANTY DETAILS.

Launching Our 20th Anniversary Aerolite

Travel trailers boasting the height of smart design and comfortable on-the-go living.




POWER AWNING WITH LED LIGHT STRIP

Seek shelter from sun or drizzle at the touch of a button with Aerolite's electric awning, and enjoy nights outside with the attached ultra-bright LED light strip.

PAINTED LED-LIT FRONT CAP

Our front cap is LED lighted and also includes 30 pound LP tanks with cover and an optional power tongue jack.



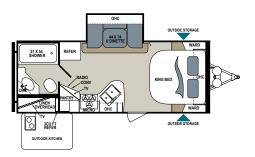


BATTERY DISCONNECT

Until your next journey, conserve your Aerolite's 12 volt battery life with this convenient single point shut-off switch.

ENCLOSED & HEATED UNDERBELLY

Aerolite's enclosed and heated underbelly prevents water tanks from freezing, and protects the tanks and floor from road damage.



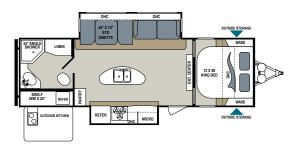
AEROLITE | 213RBSL

Ext. Length: 25' 8" Ext. Height: 11' 1" Average Shipping Weight: 4,973 Sleeps up to: 4



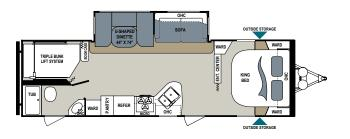
AEROLITE | 218RBSL

Ext. Length: 25' 2" Ext. Height: 10' 10" Average Shipping Weight: 5,204 Sleeps up to: 4



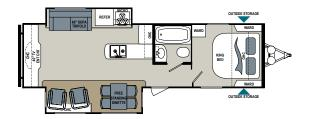
AEROLITE | 272RBSS

Ext. Length: 31'9" Ext. Height: 11'1" Average Shipping Weight: 6,600 Sleeps up to: 6



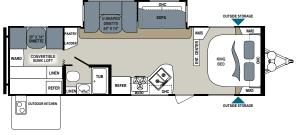
AEROLITE | 282DBHS

Ext. Length: 33' Ext. Height: 11'1" Average Shipping Weight: 6,210 Sleeps up to: 12



AEROLITE | 302RESL

Ext. Length: 34'5" Ext. Height: 11'3" Average Shipping Weight: 7,062 Sleeps up to: 4

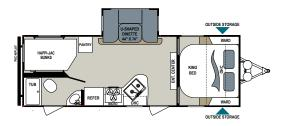


AEROLITE | 315BHSS

Ext. Length: 34' Ext. Height: 11' Average Shipping Weight: 6,460 Sleeps up to: 10

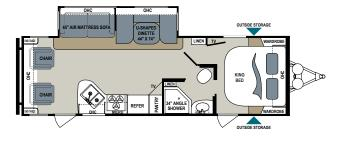
AEROLITE SPECIFICATIONS

MODEL	DIMENSIONS				WEIGHTS (LBS.)			TANKS (GALS.)		
MODEL	FLOORPLAN	*EXTERIOR TRAVEL LENGTH	EXTERIOR WIDTH	EXTERIOR HEIGHT (WITH A/C)	**AVERAGE SHIPPING WEIGHT	DRY HITCH WEIGHT	CARGO CARRYING CAPACITY	***FRESH WATER CAPACITY	GREY WATER CAPACITY	BLACK WATER CAPACITY
Travel Trailer	213RBSL	25' 8"	96"	11' 1"	4,973	547	1,627	52	39	28
	218RBSL	25' 2"	96"	10' 10"	5,204	520	2,396	52	39	28
	242BHSL	28' 6"	96"	11' 1"	5,510	720	1,090	52	39	28
	250KBHS	32' 1"	96"	11' 2"	6,148	788	1,452	52	39	28
	272RBSS	31' 9"	96"	11' 1"	6,600	890	3,080	52	67	28
	282DBHS	33'	96"	11' 1"	6,210	869	1,390	52	39	28
	288RLSS	31' 4"	96"	11'	6,139	787	1,461	52	39	28
	294RKSS	34' 2"	96"	11'	6,426	764	1,174	52	78	28
	302RESL	34' 5"	96"	11' 3"	7,062	854	2,618	52	56	28
	315BHSS	34'	96"	11'	6,460	840	1,140	52	39	28
	319BHSS	37' 7"	96"	11' 5"	8,339	1,168	1,341	52	56	56
	326BHSL	36' 11"	96"	11' 3"	7,610	1,066	2,070	52	39	28
Expandable	174E	18' 6"	96"	10'	3,191	287	659	52	39	28
	204ES	24' 6"	96"	10' 1"	4,281	567	2,319	52	39	28
	224ES	25' 11"	96"	9' 11"	4,536	608	2,064	52	39	28



AEROLITE | 242BHSL

Ext. Length: 28' 6" Ext. Height: 11' 1" Average Shipping Weight: 5,510 Sleeps up to: 10



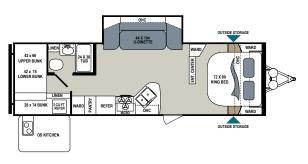
AEROLITE | 288RLSS

Ext. Length: 31' 4" Ext. Height: 11' Average Shipping Weight: 6,139 Sleeps up to: 6



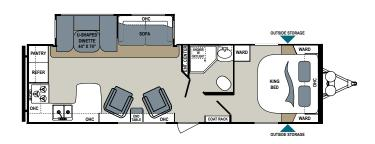
AEROLITE | 319BHSS

Ext. Length: 37' 7" Ext. Height: 11' 5" Average Shipping Weight: 8,339 Sleeps up to: 9



AEROLITE | 250KBHS

Ext. Length: 32' 1" Ext. Height: 11' 2" Average Shipping Weight: 6,148 Sleeps up to: 7



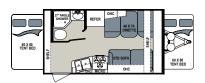
AEROLITE | 294RKSS

Ext. Length: 34' 2" Ext. Height: 11' Average Shipping Weight: 6,426 Sleeps up to: 6



AEROLITE | 326BHSL

Ext. Length: 36' 11" Ext. Height: 11' 3" Average Shipping Weight: 7,610 Sleeps up to: 11



AEROLITE EXPANDABLE | 174E

Ext. Length: 18' 6" Ext. Height: 10' Average Shipping Weight: 3,191 Sleeps up to: 8



AEROLITE EXPANDABLE | 224ES


Ext. Length: 25' 11" Ext. Height: 9' 11" Average Shipping Weight: 4,536 Sleeps up to: 10



AEROLITE EXPANDABLE | 204ES

Ext. Length: 24' 6" Ext. Height: 10' 1" Average Shipping Weight: 4,281 Sleeps up to: 8

AEROLITE DÉCOR





IJIKI RIO OTHER ULTIRA ILITE ON ILITERALITE ONI ILITERALITE ON ILITERALITE ON ILITERALITE ON ILITERALITE ONI IL

Dutchmen—A North American Campground Classic

Few manufacturers have built RVs for 25+ years, and only one has set the standard for innovation AND value. Dutchmen **IS** "A North American Campground Classic."



MORE STANDARD FEATURES MODEL VALUE

Dutchmen RVs turn more heads on the lot and in the campground than any other. Why? While other manufacturers offer features as options, Dutchmen tends to make those same features standard. Call it "bang for the buck", "more for your money", or simply "more value". We've built a reputation for bringing RV owners more standard features for less money over the years . . . and it's a reputation we plan to keep.



300 Dutchmen dealers across North America and the Industry Leading Service Center in Goshen, Indiana, combine for your peace of mind before, during, and after the sale.

Rest assured that no matter where your travels take you, the best-resourced RV manufacturing company in the world is behind you all the way.

Scan this QR Code for a **360 view** of the Aerolite interior.



www.dutchmen.com

Visit us online to see all of the Dutchmen brands, innovative models and spacious floorplans.

From giving advice to servicing products, we consider our loyal dealers the best resource for learning about Dutchmen products.

Your local dealer