# 2015 AMERICAN REVOLUTION®





# DRIVING YOUR PASSION

### INTEGRITY. REPUTATION. COMMITMENT.

At American Coach<sup>®</sup>, these are more than just words. They're the principles upon which we build every motorcoach, every day.



We believe that every luxury motorcoach owner deserves an extraordinary journey, which is why the American Coach story begins long before you step inside or get behind the wheel. It begins with innovative engineering, cuttingedge construction techniques and a meticulous attention to detail. But a beautiful, distinctive design is only the beginning. Through our expert service team and dedicated nationwide dealer network, we've earned an unsurpassed level of customer loyalty.

We're with you at every turn, every time, year after year. Your dreams are limitless, and so is our commitment to every American Coach owner. We're more than a luxury motorcoach manufacturer. We're a partner in the pursuit of your passion.







# THE 2015 AMERICAN REVOLUTION

The 2015 American Revolution offers distinctive details that feed the spirit and evoke an irrepressible sense of adventure. The latest style, technology and premium features make every travel experience even more exciting. It's a sign of success that's hard to ignore, and an invigorating opportunity that's impossible to deny.





REVOEDETON"

# TOP FEATURES


- Cummins® 450HP ISL9 with Side Radiator
- Sony<sup>®</sup> LED TVs
- Villa® Ultraleather™ Furniture
- Aqua-Hot<sup>®</sup> Heating System
- Tecma® Silence Plus Porcelain Toilets
- Dual Dash Monitors
- Power Generator Slide
- Slide-out Mounted Girard Awning
- Power Roller Shades & Blinds Available
- Heated Tile Floor Available





# RELAX. YOU'RE TRAVELING IN STYLE.





Inside the American Revolution, contemporary fabrics with lively patterns and color combinations enliven and inspire. From the moment you set foot inside, it's clear that no matter where you're going, you'll arrive in style.





# **EXTERIOR / INTERIOR DÉCOR**

### "Build Your Own" at AmericanCoach.com or with the iPad<sup>®</sup> app.

# FLOOR PLANS

CASHMERE SAND



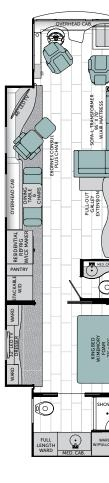






Rich Caramel





42G

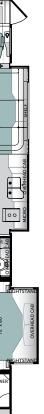
Available options: 091, 107, 126, 129, 139, 856



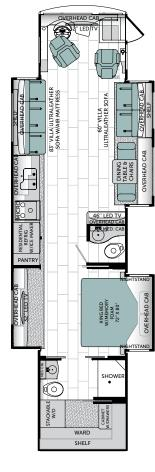
Interior décors and/or woods may be subject to change. Printed fabric samples are representations of actual fabrics and may be limited due to standard printing technology.

DAYBREAK

NIGHT SKY

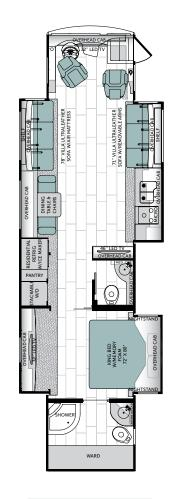






### 42T

Available options: 091, 107, 126, 129, 828, 856



### 42W

Available options: 091, 107, 126, 129, 205, 828, 856

OPTIONS OPT. 091 EXTERIOR 32" LED TV OPT. 107 DISHWASHER OPT. 126 W/D COMBO OPT. 129 W/D READY OPT. 139 ELECTRIC FIREPLACE SHELF OPT. 205 71" VILLA ULTRALEATHER SOFA W/AIR MATTRESS OPT. 828 VILLA FACE-TO-FACE ULTRALEATHER DINETTE ENSEMBLE OPT. 856 KING BED W/AIR 72" X 80"

OVERHEAD CAB

# STANDARD & OPTIONAL FEATURES | INTERIOR







### DRIVER CONVENIENCE

- Adjustable Brake & Throttle Pedals
- Auxiliary Fog Lights
- Auxiliary Start Switch
  Chrome, Heated Side-View Mirrors w/Remote
- Adjustment & Turn Signal Indicators, Integrated Side Vision Cameras
- Denso Dash Climate Control
- Driver & Passenger LED Reading Lights
- Dual-Dash Monitor Design
- I.C.C. Light Switch
- Keyless Entry Door Access w/Key Fob

# - Multiple Auxiliary 12-Volt **El**

- One-Piece Windshield Bonded to Steel
- Powered Windshield Privacy Blinds & Shades
- Tag Axle Dump Switch (42G, 42T, 42W)

- Soft-Touch Smart Steering Wheel - Tilt Steering Wheel & Gauge Cluster Pod
- Top-Mounted Intermittent Windshield Wiper System w/Wet Arm
- Villa® 6-Way Power Driver Seat w/Heat, Manual Lumbar & Adjustable Arms (Ultraleather™)
- Villa 6-Way Power Passenger Seat, Manual Lumbar, Adjustable Arms & Electric Footrest (Ultraleather)
- Soft-Touch Two-Tone Dash w/Burlwood Trim

### Electronics

- Color Camera Monitor w/One-Way Audio
- Sony Rear-View Camera
- Xite® Touch Screen Dash Radio w/GPS Navigation & Sirius® Satellite Radio (Subscription Required)

### GENERAL AMENITIES

- 30" Deep Slide-Outs (39A, 42T, 42W)
- Coffered Ceilings w/Crown Molding
- Hardwood & Fabric Window Treatments
- Fan-Tastic<sup>®</sup> Rain Sensor
  Power Roof Vents
  w/3-Speed Fan
- Flush Bolt Latch Hardware on Pocket Doors
- Lined Cabinet Interiors
- Premium Hardwood Cabinet Doors
- Premium Hardwood Face-Framed Cabinetry & Moldings

### LIVING AREA

- Central Vacuum System
- Centralized Command Center
- Day/Night Manual Roller Shades
- Large Passenger Window
- Raised-Panel Cabinet Doors
- Dimmable Ceiling Lights

### Electronics

- Sony<sup>®</sup> Blu-ray<sup>®</sup> Home Entertainment System w/Wi-Fi
- Sony 32" LED HDTV (Front 39A, 42T, 42W)

- Polished Porcelain Tile Floor - 12V LED Ceiling & Task Lighting
- Solid-Surface Entry-Step w/LED Accent Lights & Power Cover
- Pop-Up Outlet at Dinette Countertop w/USB Outlets

### Optional

- Canadian Standards Build
- Custom Interior Request
- Factory V.I.P. Delivery

- Sony 46" LED HDTV (Mid-Ship)
- Sony 48" LED HDTV (Mid-Ship 39A)

### Optional

- Winegard In-Motion Satellite System
- Electric Fireplace (39A, 42G)
- Sony 40" LED HDTV (Front 42G)
- Power Shades/Blinds Package





# STANDARD & OPTIONAL FEATURES | INTERIOR







### DRIVER CONVENIENCE

- Adjustable Brake & Throttle Pedals
- Auxiliary Fog Lights
- Auxiliary Start Switch
- Chrome, Heated Side-View Mirrors w/Remote Adjustment & Turn Signal Indicators, Integrated Side Vision Cameras
- Denso Dash Climate Control
- Driver & Passenger LED Reading Lights
- Dual-Dash Monitor Design
- I.C.C. Light Switch
- Keyless Entry Door Access w/Key Fob
- Multiple Auxiliary 12-Volt Dash Receptacles
- One-Piece Windshield Bonded to Steel
- Powered Windshield Privacy Blinds & Shades
- (42G, 42T, 42W)

- Soft-Touch Smart Steering Wheel
  - Tilt Steering Wheel & Gauge Cluster Pod
  - Top-Mounted Intermittent Windshield Wiper System w/Wet Arm
  - Villa<sup>®</sup> 6-Way Power Driver Seat w/Heat, Manual Lumbar & Adjustable Arms (Ultraleather™)
  - Villa 6-Way Power Passenger Seat, Manual Lumbar, Adjustable Arms & Electric Footrest (Ultraleather)
  - w/Burlwood Trim
  - Color Camera Monitor w/One-Way Audio
  - · Sony Rear-View Camera
  - · Xite<sup>®</sup> Touch Screen Dash Radio w/GPS Navigation & Sirius<sup>®</sup> Satellite Radio (Subscription Required)

### GENERAL AMENITIES

- 30" Deep Slide-Outs (39A, 42T, 42W)
- Coffered Ceilings w/Crown Molding
- Hardwood & Fabric Window Treatments
- Fan-Tastic<sup>®</sup> Rain Sensor Power Roof Vents w/3-Speed Fan
- Flush Bolt Latch Hardware on Pocket Doors
- Lined Cabinet Interiors
- Premium Hardwood Cabinet Doors
- Premium Hardwood Face-Framed Cabinetry & Moldings

### LIVING AREA

- Central Vacuum System
- Centralized Command Center
- Day/Night Manual Roller Shades
- Large Passenger Window
- Raised-Panel Cabinet Doors
- Dimmable Ceiling Lights

### Electronics

- Sony<sup>®</sup> Blu-ray<sup>®</sup> Home Entertainment System w/Wi-Fi
- Sony 32" LED HDTV (Front 39A, 42T, 42W)

- Polished Porcelain Tile Floor - 12V LED Ceiling & Task
- Lighting - Solid-Surface Entry-Step w/LED Accent Lights & Power Cover
- Pop-Up Outlet at Dinette Countertop w/USB Outlets

### Optional

- Canadian Standards Build - Custom Interior Request
- Factory V.I.P. Delivery

# - Sony 46" LED HDTV

- (Mid-Ship)
- Sonv 48" LED HDTV (Mid-Ship 39A)

(Front 42G)

### Optional

- Winegard In-Motion Satellite System
- Electric Fireplace (39A, 42G)
- Sony 40" LED HDTV

- Power Shades/Blinds Package

- System (50 Amp) - Heat Pump on Rear AC Unit

GALLEY

- Adiustable Shelves

w/Pullout Sprayer

Countertop & Flush

- Roller Bearing Full-

- Solid Hardwood

- LED Task Lighting

Basement, Water)

Energy Management

Drawer Fronts

Extension Drawer Guides

Sink Covers

High-Rise Galley Faucet

- Polished Solid-Surface

- Heated Water & Holding Tank Compartments
- Holding Tanks San-T-Flush™ System
- Pure Sine Wave Inverter/ Charger (2800w)
- Inverter & Battery Monitor
- Multi-Point Water Pump Switching
- PEX Plumbing System
- SensaTank™ Level Monitoring
- System (Interior)

- Soft-Touch Two-Tone Dash

# Electronics

- Tag Axle Dump Switch

# STANDARD & OPTIONAL FEATURES | EXTERIOR

Air Intake

Optional

Slide Tray

Slide Tray

- Villa Ultraleather Sofa w/Removable Arms
- Villa Ultraleather Mattress (39A, 42G)

### Optional

- Villa Ultraleather Sofa Bed w/Air Mattress (w/Ensemble - 42W)
- Momentary Courtesy Lighting at Entry and Passenger Area
- Side Docking Lamps

- Side Turn Signal Indicators

- - Scare Lights

- Daytime Running Lights - Emergency Egress Window
- Fire Extinguisher
- Lighted Exterior Grab Handle

# FURNITURE

- Decorative Dinette & Folding Guest Chairs (N/A w/Face-to-Face Dinette Options)
- Dinette w/Deep-Base Cabinet Storage, File Storage & Slide-Out Laptop Tray
- Polished Solid-Surface Dinette Table w/Slide-Out Extension
- Combination Washer/Drver Villa Ultraleather Sofa Bed w/Air Mattress (42T, 42W)

### SAFETY

- 3-Point Integrated Seat Belts at Driver & Passenger Seats Carbon Monoxide Residential Hand-Held
  - (CO) Detector

- (42T)
  - Transformer Sofa Bed w/Air

- Villa Ultraleather Dinette Face-to-Face Dinette Ensemble (42T, 42W)

- Smoke Detector/Alarm

- Full-Width Rear Rock Guard w/Stainless Logo Panel - Integrated Rear Upper Fiberglass Wing Deflector
  - (8) Maintenance-Free House Absorbed Glass Mat 6-Volt Batteries (Group GC2)

GENERAL AMENITIES

- Brushed Stainless Kick Plate

for House & Chassis

Under Entry Door

- Convenience Light

in Utility Compartment

in Luggage Compartments

- Protective Front Mask

- Fresh Water Hose (25')

- Electrical Outlets

- Cummins Onan<sup>®</sup> 8.0 kW Quiet Diesel Generator on Manual Slide-Out w/ Automatic Start
- Cummins Onan<sup>®</sup> 10.0 kW Quiet Diesel Generator on Power Slide-Out
- "One Key" System (Luggage & Entry Doors)
- Power Cord Reel (50 Amp) - Two-Piece Aluminum - Power Double Entry Step Rear Ladder

### AWNINGS/WINDOWS/DOORS

- 30" Entry Door w/Deadbolt
- Entry Screen Door w/Logo Kick Plate
- Frameless Flush-Mount Windows
- Powered Entry Door Awning
- Slide-Out Topper Awnings - Window Awnings (Bedroom & Front Roadside)

## Appliances

- Flush-Mount Electric 2-Burner Induction Cooktop
- Convection Microwave Oven
- French Door Refrigerator w/lcemaker In Door Decorative Backsplash

### Optional

- Dishwasher Drawer w/Cabinet Wood Front
- Solid-Surface Under-Mount Double-Bowl Sink

### PLUMBING/ELECTRICAL

- Aqua-Hot<sup>®</sup> Heating System, Surge Guard<sup>™</sup> Electrical 50,000 Btu/h (House, System Protection
  - Two 15.0M Roof Air Conditioners (39A)
  - Three 15.0M Roof Air Conditioners (42G, 42T) 42W)
  - Waste Away Sewer Hose Manager
  - Whole-Coach Wate Filtration System
  - Variable-Speed Water Pump

### Optional

- Waste Management System (Macerator) Deletes Sewer Hose
- Heated Tile Floor

### Hardwood Doors - Hardwood Framed Headboard w/Padded Fabric Accent

Lift-Up Bed w/Under-Bed Storage

BEDROOM

Memory Foam

Exclusive Serenity Series

Cedar-Lined Wardrobe

King Mattress w/Signature

- Polished Solid-Surface Nightstand Tops
- Remote Generator Start Switch
- Shoe Storage

### BATHROOM

- Fiberglass Shower w/Molded Seat/Shelf
- Obscure-Style Decorative Shower Glass Enclosure
- Polished Solid-Surface Countertop w/Residential Faucet
- Solid-Surface Sinks
- Tecma<sup>®</sup> Silence Plus 2-Button Porcelain Vacuum Flush Toilets (2)

- Manager

Double Roller Shades (Manual)

Shower Head

Electronics

Appliances

Optional

w/Shelves

- Sony® 32" LED HDTV

- Stacked Washer/Dryer

- King Air Mattress w/2

- Washer/Dryer Ready

Remotes (39A, 42T, 42W)

- Sony DVD Player

- Skylight in Shower

- Battery Disconnect Switches Rear Engine Access Door w/Power Assist Struts - Sidewall-Mounted Engine
  - Spray Wand w/Soap Dispenser & Paper Towel Holder
  - Strut-Assisted Side-Hinged Luggage Doors - Windshield Washer 1.5-Gallon Reservoir
  - 1st Full Bay 36" & 54"
  - 1st Full Bay 90" Slide Tray - 2nd Full Bay 36" & 54"
  - 2nd Full Bay 90" Slide Tray - Custom Exterior Paint Color Request
  - Exterior Sidewall TV (Sonv® 32" LED HDTV & Sony AM/FM/CD/DVD )
  - Power Luggage Door Locks (Select Doors) w/Remote Key Fob
  - Slide-Out Mounted Girard Power Patio Awning w/Wind Sensor System

### CONSTRUCTION

- 5-Layer Flooring w/3" Bead Foam Insulation
- 6-Layer Radius Roof w/Bead Foam Insulation
- Aluminum Interlocking Floor/Wall/Ceiling Framing
- Central Electrical Panel for 120V/12V AC/DC
- Dense Bead Foam Insulation Throughout
- Axalta™ Automotive Full Body Paint w/Sand & Buff High-Gloss Finish
- Fiberglass Front and Rear Quarter Panels
- Fiberglass Molded Front Bumper
- Full Fiberglass Front & Rear Caps

### LIBERTY<sup>®</sup> CHASSIS

- Aluminum Wheels (6)
- Anti-Lock Brake System (ABS)
- Automatic 4-Point Hydraulic Leveling System
- Chassis Filter Service Center
- · Custom-Tuned Sachs® Shocks
- Dual Fuel Fill Doors, Locking
- Electro-Coated Heavy-Duty Steel Bridge Structure
- Engine Block Heater
- Full Air Brakes w/Automatic

- Gel Coat Fiberglass Exterior Sidewalls w/No Wood Substrate
- Heated Water and Holdin Tank Compartments
- Insulated Aluminum Framed & Paneled Luggage Compartment Doors
- One-Piece Molded Fiberglass Roof w/Radius Edges
- Pebble-Finished Fiberglass Basement Lining
- Steel Construction on Front Bulkhead
- Sound Absorption Materia Front, Rear & Engine
- · Vacu-bond<sup>®</sup> Sidewall, Roof, Floor & Rear Wall

### Slack Adjusters

- Neway<sup>®</sup> Air Ride Suspension
- Side Radiator Configuration
- Two 1900 CCA Maintenance-Free Chassis Batteries
- ZF<sup>®</sup> Independent Front Suspension w/60-Degree Steering Angle







# WEIGHTS & MEASURES

### **WEIGHTS**

CHASSIS - LIBERTY®				
Model	39A	42G	42T	42W
GVWR (lbs) <sup>1</sup>	38,600	44,600	44,600	44,600
Front GAWR (lbs) <sup>2</sup>	14,600	14,600	14,600	14,600
Rear GAWR (lbs) <sup>2</sup>	24,000	20,000	20,000	20,000
Tag Axle GAWR (lbs) <sup>2</sup>	N/A	10,000	10,000	10,000
GCWR (lbs) <sup>3</sup>	48,600	59,600	59,600	59,600
Hitch Rating Weight (lbs) <sup>††</sup>	10,000	15,000	15,000	15,000
Tongue Weight (lbs)†	1,000	1,500	1,500	1,500
Fuel Capacity (gal)	100	150	150	150

# **DIMENSIONS & CAPACITIES**

MODEL	39A	42G	42T	42W
Wheelbase (inches)	266"	302"	302"	302″
Overall Length <sup>4</sup>	39'-11.5"	42'-11.5"	42'-11.5"	42'-11.5"
Overall Height (with A/C)	12'-11"	12'-11"	12'-11"	12'-11"
Overall Width (maximum) <sup>5, 6</sup>	102"	102"	102"	102″
Interior Height (maximum)	84"	84"	84"	84″
Interior Width (maximum)	96"	96"	96"	96″
Fresh Water Holding Tank (gal)	100	100	100	100
Grey Water Holding Tank (gal)	60	60	60	60
Black Water Holding Tank (gal)	40	40	40	40

### CHASSIS – Liberty 450

MODEL: Freightliner<sup>®</sup> XCM Series

ENGINE: Cummins<sup>®</sup> ISL9 w/2-Stage Engine Brake

TORQUE: 1,250 lb-ft @ 1,400 RPM

HORSEPOWER: 450 HP

TRANSMISSION: Allison® 3000 MH, 6-Speed w/Electronic Shifter

ALTERNATOR: 170-Amp Leece-Neville

FRONT TIRES: 295/80R 22.5 Michelin® Radial (2) REAR TIRES: 295/80R 22.5 Michelin Radial (6)

IMPORTANT — PLEASE READ: Product information, photography and illustrations included in this publication were as accurate as possible at the time of printing. For further product information and changes, please visit our website at www.AmericanCoach.com or contact your local American Coach dealer. Prices, materials, design and specifications are subject to change without notice. All weights, fuel, liquid capacities and dimensions are approximate. American Coach has designed its recreational vehicles to provide a variety of uses for its customers. Each vehicle features optimal seating, sleeping, storage and fluid capacities. The user is responsible for selecting the proper combination of loads (i.e., occupants, equipment, fluids, cargo, etc.) to ensure that the vehicle's capacities are not exceeded.

- 1. GVWR (Gross Vehicle Weight Rating) is the maximum permissible weight of this fully loaded motor home. The GVWR is equal to or greater than the sum of the (UVW) unloaded vehicle weight plus the (OCCC) occupant cargo-carrying capacity!
- 2. GAWR (Gross Axle Weight Rating) is the maximum permissible loaded weight a specific axle is designed to carry.
- 3. GCWR (Gross Combined Weight Rating) is the value specified by the motor home manufacturer as the maximum allowable loaded weight of this motor home with its towed vehicle. Towing and braking capacities may be different. Refer to American Coach and chassis manufacturer's manuals for complete information.
- 4. Length measured from front bumper to rear bumper (excludes accessories).
- 5. Excludes safety equipment and awnings.
- 6. Motor homes feature a body width over 96" which will restrict your access to certain roads. Before purchasing, you should research any state and/or province road laws which may affect your usage.
- N/A = Not Applicable
- † The chassis manufacturer recommends the installation
- of a supplemental brake control system to activate the brakes on the vehicle or trailer you are towing. Hitch receiver ratings expressed are maximum for the hitch receiver installed and may require the purchase of additional equipment that is dependant on the weight of the towed load. Consult with hitch receiver manufacturer for further information.

- the Minimum Towable Load of this vehicle is the available weight capacity, up to GCWR, when the coach is fully loaded to maximum GVWR. However, if the coach is loaded to something less than maximum GVWR, that extra available weight capacity can be added to your Towable Load. For example, if your coach is loaded to 1,000 lbs less than maximum GVWR, your Towable Load increases accordingly. Do not exceed the hitch rating weight, GVWR or GCWR.
- \* UVW and OCCC are found on the label containing the federal certification tag in each RV.
- \*\* All 2015 American Coach motor homes include a 1-year American Coach Premier Roadside Assistance membership. For complete info, see your American Coach dealer.

**CONTACT:** To locate a dealer near you, visit our website at www.AmericanCoach.com or call 1-800-322-8216. We can also be contacted at American Coach Customer Care, P.O. Box 31, Decatur, IN 46733.

# THE AMERICAN COACH DIFFERENCE

# **EXCEPTIONAL DISTINCTION**

At American Coach, we believe that your motorcoach

### SUPERIOR INNOVATION

The American Coach manufacturing process incorporates expert engineering, cutting-edge technology and industryleading construction techniques.

- Vacu-bonded<sup>®</sup> floors, sidewalls and roof
- Interlocking aluminum construction
- DuPont<sup>®</sup> ChromaSystem<sup>™</sup> full-body exterior paint

### **TRUSTED SUPPORT**

From the first time you step inside your coach—and for many years to come-our service and support team is here to guarantee a smoother, safer, more satisfying ownership experience.

- American Coach Premium Roadside Assistance
- Nationwide network of luxury motorcoach dealers
- Dedicated factory support exclusively for American Coach owners



DRIVING YOUR PASSION

### **RELIABLE REPUTATION**

In a marketplace full of imitators, the American Coach reputation speaks for itself.

- Industry-leading engineering and construction
- Industry-leading service and support
- Recognition and respect from customers
- Highest resale values
- Most satisfied repeat buyers

# WEIGHTS & MEASURES

### WEIGHTS

CHASSIS - LIBERTY®							
Model	39A	42G	42T	42W			
GVWR (lbs) <sup>1</sup>	38,600	44,600	44,600	44,600			
Front GAWR (lbs) <sup>2</sup>	14,600	14,600	14,600	14,600			
Rear GAWR (lbs) <sup>2</sup>	24,000	20,000	20,000	20,000			
Tag Axle GAWR (lbs) <sup>2</sup>	N/A	10,000	10,000	10,000			
GCWR (lbs) <sup>3</sup>	48,600	59,600	59,600	59,600			
Hitch Rating Weight (lbs) <sup>++</sup>	10,000	15,000	15,000	15,000			
Tongue Weight (lbs)†	1,000	1,500	1,500	1,500			
Fuel Capacity (gal)	100	150	150	150			

### CHASSIS – Liberty 450

MODEL: Freightliner<sup>®</sup> XCM Series

ENGINE: Cummins<sup>®</sup> ISL9 w/2-Stage Engine Brake

TORQUE: 1,250 lb-ft @ 1,400 RPM

HORSEPOWER: 450 HP

TRANSMISSION: Allison® 3000 MH, 6-Speed w/Electronic Shifter

ALTERNATOR: 170-Amp Leece-Neville

FRONT TIRES: 295/80R 22.5 Michelin<sup>®</sup> Radial (2) REAR TIRES: 295/80R 22.5 Michelin Radial (6)

IMPORTANT - PLEASE READ: Product information, photography and illustrations included in this publication were as accurate as or contact your local American Coach dealer. Prices, materials, design and specifications are subject to change without notice. A variety of uses for its customers. Each vehicle features optimal seating, sleeping, storage and fluid capacities. The user is responsi are not exceeded.

- 1. GVWR (Gross Vehicle Weight Rating) is the maximum permissible weight of this fully loaded motor home. The GVWR is equal to or greater than the sum of the (UVW) unloaded vehicle weight plus the (OCCC) occupant cargo-carrying capacity.\*
- 2. GAWR (Gross Axle Weight Rating) is the maximum permissible loaded weight a specific axle is designed to carry.
- 3. GCWR (Gross Combined Weight Rating) is the value specified by the motor home manufacturer as the maximum allowable loaded weight of this motor home with its towed vehicle. Towing and braking capacities may be different. Refer to American Coach and chassis manufacturer's manuals for complete information.
- 4. Length measured from front bumper to rear bumper (excludes accessories).
- 5. Excludes safety equipment and awnings.
- 6. Motor homes feature a body width over 96" which will restrict your access to certain roads. Before purchasing, you should research any state and/or province road laws which may affect your usage.

N/A = Not Applicable

† The chassis manufacturer recommends the installation

of a supplemental brake control system to activate the brakes on the vehicle or trailer you are towing. Hitch receiver ratings expressed are maximum for the hitch receiver installed and may require the purchase of additional equipment that is dependant on the weight of the towed load. Consult with hitch receiver manufacturer for further information.







American Coach has partnered with Freightliner Custom Chassis Corporation (FCCC) to provide an integrated engineering chassis solution for the exclusive Liberty<sup>®</sup> Chassis design-durable and dependable with an impressive warranty and the smoothest ride in the industry.

# THE AMERICAN COACH DIFFERENCE

# SUPERIOR INNOVATION

The American Coach manufacturing process incorporates expert engineering, cutting-edge technology and industryleading construction techniques.

- Vacu-bonded<sup>®</sup> floors, sidewalls and roof
- Interlocking aluminum construction
- DuPont<sup>®</sup> ChromaSystem<sup>™</sup> full-body exterior paint

# TRUSTED SUPPORT

From the first time you step inside your coach-and for many years to come—our service and support team is here to guarantee a smoother, safer, more satisfying ownership experience.

- American Coach Premium Roadside Assistance
- Nationwide network of luxury motorcoach dealers
- Dedicated factory support exclusively for American Coach owners



DRIVING YOUR PASSION

## **RELIABLE REPUTATION**

In a marketplace full of imitators, the American Coach reputation speaks for itself.

- Industry-leading engineering and construction
- Industry-leading service and support
- Recognition and respect from customers
- Highest resale values
- Most satisfied repeat buyers

Visit AmericanCoach.com and look for American Coach iPad® apps available through iTunes.







American Coach Customer Care, P.O. Box 31, Decatur, IN 46733.

© 2014. Allied Recreation Group, Inc. Printed in the USA. Inventory Control Number AR15B1, 06/14. Model Year 2015, First Edition.