




CROSS ROADS

ELEVATION

Forget what you know about "toy haulers". The Elevation is not just for those who haul quads, dirt bikes and motorcycles. Smart design and floorplan innovation enable Elevation to excel at delivering multi-zone living, sophistication and your own personal style. Wether you are a growing family, hobbyist, craftsman, outdoor enthusiast, or full timer there is a Elevation floorplan that will enhance your liftstyle.



Somona Bedroom in the Twilight Decor



Richmond Living Area in Dusk Decor



Laguna Kitchen



LasVegas with a spacious living area in the Twilight decor

KING SIZE

For those who want everything a toyhauler can offer, our full feature Elevations are rugged enough to get you where you want to go but offer all the luxurious amenities like king beds, solid surface countertops, and LED TV's on the inside to make you not want to leave.



Homestead Living Room with cross conversation and Tri-Fold Hide-A-Bed



Laguna Kitchen



Homestead in the Dusk Decor showing center island with beverage cooler



Bathroom in the Laguna, Richmond, Las Vegas and the Somona

STANDARDS & OPTIONS

PINNACLE PACKAGE

- *8' Ceiling in main living area
- *Solid surface kitchen countertops
- *Max fan w/rain sensor in main living room
- *Luxurious styled residential furniture
- *Stainless steel ball bearing drawer guides
- *Frameless tinted safety glass windows
- *Porcelain foot flush toilet
- *LED TV in main living area
- *Home theater-surround soundbar
- w/Bluetooth
- *Blu-Ray DVD player
- *Large stainless steel residential kitchen sink
- *High rise kitchen faucet w/pull-down sprayer
- *Hidden hinged raised panel cabinet doors
- *Roller night shades
- *15,000 BTU ducted A/C
- *40,000 BTU furnace

- *Wired & prepped for 2nd & 3rd A/C
- *Upgraded interior LED lighting
- *LP & carbon monoxide detectors, smoke alarms
- *30" Residential microwave
- *Crown molding throughout
- *USB charging station
- *Front hydraulic landing gear
- *Rear electric stabilizer jacks
- *Rear flood / loading lights
- *8' Rear ramp door
- *(2) Power awnings w/LED lighting
- *Quad-Step entry steps at both doors
- *Trail Aire "Rota-Flex" hitch
- *30" entry door w/window
- *Convenience docking station
- *Roof mounted satellite prep
- *LED docking hitch light
- *Fold away grab handles at both doors
- *(2) 40# LP bottles
- *Power exhaust fans in bedroom, bathroom & garage
- *Auxiliary 30 gal fuel tank w/pump

- *16" custom aluminum wheels
- *"E" rated radial tires
- *Spare tire with carrier
- *50 amp service power cord
- *90 amp power converter
- *Fold flat roof access ladder
- *(2) Exterior scare lights
- *Exterior TV & satellite hook-ups
- *Water heater by-pass valve
- *Heated and enclosed underbelly
- *Black tank flush
- *19.7 gal/hr gas/electric water heater
- *Garage AM/FM/MP3 stereo w/Bluetooth
- *(2) Garage & (2) exterior speakers
- *Garage TV bracket w/cable & sat prep
- *22" Diamond tread plate protection
- *7000# Rated axles
- *Aluminum RAM air vents in garage
- *Black snap window covers w/storage
- *Tuff ply rear garage flooring
- *1200# Rated D-rings frame mounted

PEAK PERFORMANCE PACKAGE

- *5.5 Onan generator w/30 gal fuel tank
- *Rear electric queen bed lift w/sofas
- *2nd Power awning w/LED light strip
- *32" LED TV in bedroom
- *Garage pull down screen
- *Dyson cordless vacuum
- *Level-Up 6-point hydraulic leveling system
- *12 cu. ft. 4-door refrigerator
- *i-cool memory foam bedroom mattress

OPTIONS

- *Full body paint
- *Patio deck w/power awning
- *2nd 15,000 BTU A/C in bedroom
- *3rd 15,000 BTU A/C in cargo
- *32" LED TV in garage
- *Trail air "Tri-Glide" hitch
- *DS sofa slide power awning (VBM)

POLAR PACKAGE

- *Dual pane windows
- *12V heat pads
- *Heat pump

DISCLAIMER: Product information is as accurate as possible at the date of publication of this brochure. All features, floorplans, and specification in this brochure are subject to change without notice. Please also consult CrossRoads RV's website at www.crossroadsrv.com for more current product information and specifications. Tow Vehicle Disclaimer. CAUTION: Owners of CrossRoads recreational vehicles are solely responsible for the selection and proper use of tow vehicles. All customers should consult with a motor vehicle manufacturer or their dealer concerning the purchase and use of suitable tow vehicles for CrossRoads RV products. CrossRoads RV disclaims any liability or damages suffered as a result of the selection, operation, use or misuse of tow vehicle. CROSSROADS RV'S LIMITED WARRANTY DOES NOT COVER DAMAGE TO THE RECREATIONAL VEHICLE OR TOW VEHICLE AS A RESULT OF THE SELECTION, OPERATION, USE OR MISUSE OF THE TOW VEHICLE.

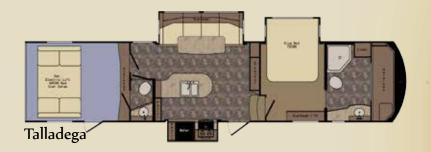
FLOOR PLANS













ELEVATION	RICHMOND	SPEEDWAY	GRAND PRIX	LAGUNA	TALLADEGA	HOMESTEAD	LAS VEGAS	SONOMA
SHIPPING WEIGHT	12668	12578	13810	15018	14674	14726	14848	14720
GVWR	15500	15500	18000	18000	18000	18000	18000	18000
CARRYING CAP	2832	2922	4190	2982	3326	3274	3152	2982
HITCH WEIGHT	2790	2310	3366	3410	3296	3410	3770	3488
AXLE WEIGHT	9878	10268	10444	11608	11378	11316	11078	11232
EXT LENGTH	44' 7"	39' 5"	43' 5"	42' 10"	42' 5"	44' 7'	42' 4"	42' 4"
GARAGE LENGTH	12'	12'	16'	12'	12'	12'	12'	13'
EXT HEIGHT W/AC	13' 2"	13' 2"	13' 2"	13' 2 "	13' 2"	13' 2 "	13' 2"	13' 2"
FRESH WATER	112	112	112	104	104	112	104	104
BLACK WATER	45	45	45	45	70	45	65	45
GRAY WATER	90	90	90	90	70	90	65	90
TIRE SIZE	ST235/80R16E							
















CROSSROADS® RECREATIONAL VEHICLES

1140 W. Lake Street > Topeka, IN 46571 > www.crossroadsrv.com