



Setting the bar for Features, Function, Quality and Amenities is the Coachmen Clipper Camping Trailers. With sizes and models to fit the needs of all Camping Trailer enthusiasts, the Coachmen Clipper is the clear choice for Today's discriminating Camper.



Features You Can't Live Without



Sliding Storage Trunk (SST)



New E-Z One-Hand Swing Level Galley (Classics and V1)





Optional AM/FM/CD/DVD/MP3 Player with Int./Ext. Speakers (Std. on Legends, V-Trec and Hardside)



Exterior Utility Shelf

◄ One-Piece Entry Door The Clipper's one piece entry door features an extra large privacy panel that allows for finite adjustment for air and sunlight. (N/A 806LS).





E-Z Swing Stepper Door

Optional Dometic® 3-Way Refrigerator



Dual Drive Dual Purpose Winch by Canimex



Scissor Style Stabilizer Jack



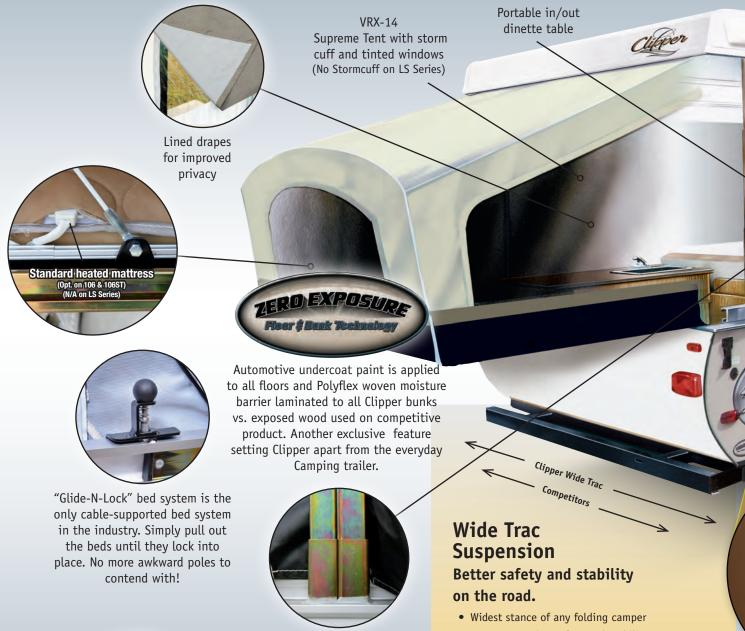
Optional Modular Cassette Potti with Electric Flush



Retractable Clothes Bar (Classics, V-Trec and Hardside)

The Clipper Difference, Construction & Features Competitors Can't Match





Goshen Stamping doublewide lifter post with limited lifetime warranty (N/A 806 LS)

Largest heating capacity of any folding camper.

• Optional 20M BTU Suburban® Furnace with forced air, electronic ignition and thermostat control.

- Improves towing safety and stability
- Stronger axle beams than most competitors
- Steel frame with powdercoat protection

Dura Tuff Roof

- A. One Piece Seamless Skin
- B. Dura Tuff Wood Protective Layer No one else includes the extra wood layer between the top skin and internal foam that provides stiffness and reduces the probability of damage due to hail, road debris, etc.

C. Foam Roof Structure

- **D. Steel Reinforced Wood Frame** The roof is framed with steel supports to accept A/C on all models without extra reinforcement.
- Roof vent is placed off to the side so the A/C can be center-mounted without having to remove the vent. This design allows you to have both the vent and A/C.



1-1/4" Laminated **Insulated Bunkend**

- Double the industry standard
- Solid wood, steel reinforced frame filled with 1" thick high density foam and laminated with wood panel on top and bottom
- Yields a more stable bedend vs. chipboard or spliced plywood used by other brands
- Insulation improves comfort and

Clipper Standard



Competition

3^{III} Mattress Gn

Clipper LS

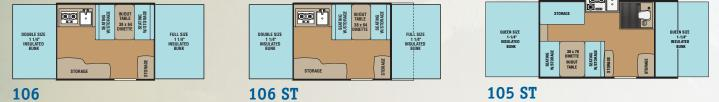




Limited Warranty

- Lift System Lifetime
- Vinyl Tent 5 years
- Roll Out System 5 years
- Frame 5 years
- Roof Assembly 5 years
- AL-KO[®] Ultralube Spring Axle - 1 year
- Refrigerator 3 years
- Plumbing System 10/25 years
- Electronic Converter- 2 years
- Roof Exterior 2 years

Clipper Sport

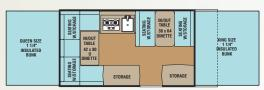








108 ST



128 ST

Clipper Classic



1285 SST

Clipper Hardside





V12RBST

Standard Features

LS S C H V

CHASSIS			
Tubular Steel Frame			
Dual Drive Winch by Canimex			
Heavy Duty Dolly Jack with Wheel			
Wide Trac UltraLube Spring Suspension			
Electric Brakes			
Radial Tires			
Aluminum Rims			
Scissor Jacks w/Pads (4)			
Goshen Lift System w/Double Arms (Single arm on 806 LS)			
EXTERIOR			
"Zero Exposure" Floor and Bunk Technology			
Laminated Aluminum Skin Walls			
Laminated Hi-Gloss Fiberglass Walls			
Laminated Hi-Gloss Gray Fiberglass Walls (V-Trec Models)			-
Diamond Plate Front Wall Protection			
E-Z Swing Stepper Door			
One Piece Screen Door (N/A 806LS)			
4 Layer Laminated Seamless Fiberglass Roof Prebraced for A/C	-		
Exterior High Pressure LP Tank Hook-up			

	1	-	-	
VRX Sectionalized Tent with Storm Cuff (Storm Cuff N/A LS Series)				
Laminated/Insulated Bed Platforms (N/A LS)				
Glide-n-Lock Cable Supported Bed System				
Exterior Utility Shelf				
Above Floor 16 Gallon Fresh Water Tank (106, 106ST, and LS Only)				
23 Gallon Below Floor Fresh Water Tank				
27 Gallon Below Floor Fresh Water Tank				
25 AMP Converter with Battery Charger (12 AMP on LS)				
120 Volt GFI Exterior Recept				
Amber Patio Light				
"SST" Super Sliding Storage Compartment 1285SST (Optional on V1)				
Removable Exterior Storage Box (12RBST)				
Exterior Storage Access Door(s) (N/A LS, 106, 107, V1)				
Create a Breeze Power Roof Vent				
Tinted Safety Glass Windows				
INTERIOR				
100% Adhesion Residential Grade Linoleum				
Deep Maple Cabinetry				
Mortise and Tenon Residential Cabinet Doors				
Residential Laminated Countertops				
	_		_	 _

|LS| S | C | H | V |

Sunbeam Element (N/A LS) (Optional 106, 106 ST)			
Ultra Comfort Heated Innerspring Mattress			
Ultra Comfort 4" High Density Cushions			
Lined Privacy Drapes (Vented on Bed Ends)			
E-Z Swing Galley with Drawer			
Microwave			
Deep Bowl Acrylic Sink			
3 Burner Range (2 Burner on 806LS, 107LS, 106, and 106ST)			
12 Volt On Demand Water Pump			
Built in Shower (105ST, 1285SST, and V3)			
Thetford Cassette Potti (105ST, 1285SST, and V3)			
DSI 6 Gallon Water Heater 105ST, 1285SST, 12RB, 12RBST, V1, and V3			
20,000 BTU Furnace			
Dometic Cool Cat Heat Pump			
Skylights with Night Shades			
Indoor/Outdoor Dinette Table			
12 Volt LED Interior Lights			
120 Volt Interior Outlets			
Retractable Clothes Bar			
HD Park Cable Hookup			
Powdercoated Interior Tent Support Poles			

Popular Options

Popular Options	LS	S	C	Н	V
Essentials Package					
 ✓ 3-Way Dometic[®] Refrigerator 1.9 Cu. Ft. (2.5 Cu. Ft. on Classic and V3) 					
✓ 20,000 BTU Furnace					
✓ A & E Awning					
✓ Spare Tire, Carrier and Cover					
✓ 72" High Pressure LP Accessory Hose (N/A LS)					
Thetford Modular Cassette Potti with Electric Flush (107, 108ST, 125ST, and V1)		-	-		-
DSI Hot Water System W/ Hot/Cold Exterior Shower (106ST, 107, 108ST, 125ST and 128ST ONLY)		-	-		

Screenroom with Privacy Flaps		_
screenroom with Privacy rtaps		
Single LP Bottle Cover (N/A V1 & V3)		
Double LP Bottles Rings and Cover (Std. on 12RB, 12RBST, V1, and V3)		
Hanging Storage Cabinet		
Bed End Fan Light (1 Std. on Classic and V Trec)	I	
Second Bed End Fan Light (N/A LS Models)		
Ultra Comfort 4" Heated Mattresses with Sunbeam Element (106, 106ST Only)	I	
High Density Serta Mattresses		

|LS| S | C | H | V |

|LS| S | C | H | V |

AM/FM/CD/DVD Player w/Exterior Speakers (Std. on Classic Hardside and V-Trec)			
Coleman Outdoor Grill and Stand			
SST Super Sliding Storage Trunk (V1)			
Laminated High Gloss Tan Fiberglass Walls (Std. on 12RB and 12RBST Models)			
13.5M Air Conditioner			
40 Watt Portable Zamp Solar Panel			
80 Watt Portable Zamp Solar Panel			
Bathroom Package (125ST Only)			
Awning and Skirt Package			

LS = LS Series S = Classic Sport C = Classic H = Hardside V = V-Trec

	/.	/.	/	/.	/.	/	/.		/.	est	. /.	ast	. /	/	/	
Specifications	80615	10715	100	10651	10551	107	10851	12555	12851	1285 551	VIZRB	V12RBST	TBD	VI	43	
	ls m	odels			Sj	port Mode	els			Classic	Clip	Clipper Hardside			V-Trec	
Interior Box Size:	8′	10′	8.5′	8.5′	10′	10′	10′	12′	12′	12′	12′	12′	12′	10′	12′	
Travel Length:	12′2″	14′2″	12′8″	14′10″	16′4″	14′2″	16′4″	18′3″	18′3″	18′5″	16'7"	20'2"	16'7″	16'9″	21′4″	
Travel Width:	85″	85″	85″	85″	85″	85″	85″	85″	85″	85″	86″	86″	86″	85″	85″	
Travel Height:	54″	58″	56″	56″	58″	58″	58″	58″	58″	55″	62″	62″	62″	65″	65″	
Interior Open Length:	16'11″	20'5″	17'11″	17'11″	20'9"	20′5″	20'9"	24'5″	23′5″	24′5″	12′	12′	12′	20'5″	24′5″	
Interior Open Height:	6′10″	6′10″	6'10″	6′10″	6′10″	6′10″	6′10″	6′10″	6′10″	6′10″	95″	95″	95″	6′10″	6′10″	
Sleeping Capacity:	6	7	6	6	6	7	7	8	8	6	4	4	TBD	6	6	
Front Sleeping Area:	48" x 80"	58" x 80"	54" x 80"	54" x 80"	58" x 80"	58" x 80"	58" x 80"	70″ x 80″	70″ x 80″	70″ x 80″	N/A	N/A	TBD	58" x 80"	70″ x 80″	
Rear Sleeping Area:	48" x 80"	54" x 80"	48" x 80"	48" x 80"	58" x 80"	54" x 80"	58" x 80"	70″ x 80″	58" x 80"	70″ x 80″	54" x 80"	54" x 80"	TBD	58" x 80"	70" x 80"	
Dinette Area:	38" x 64"	38" x 70"	38″ x 64″	38″ x 64″	38" x 70"	38" x 70"	38" x 70"	38" x 70"	38" x 64"	41″ x 74″	45" x 80"	45" x 80"	TBD	38" x 70"	41″ x 74″	
"U" Dinette	N/A	N/A	42" x 80"	N/A	N/A	N/A	TBD	N/A	N/A							
Lounge Area:	N/A	80″	N/A	N/A	N/A	80″	N/A	N/A	N/A	N/A	N/A	N/A	TBD	N/A	N/A	
Sofa Bed:	N/A	N/A	N/A	N/A	N/A	N/A	34"x"76"	40"x 72"	N/A	N/A	N/A	N/A	TBD	N/A	N/A	
Radial Tire Size:	5.30X12	5.30X12	ST145R12	ST145R12	ST145R12	ST145R12	ST185/80R13	ST185/80R13	ST185/80R13	ST185/80R13	ST185/80R13	ST185/80R13	ST185/80R13	LT235/75R15	LT235/75R15	
Tire Load Range:	5 Bolt C	5 Bolt D	5 Bolt D	5 Bolt C	5 Bolt C											
Hitch Weight(lbs./Kg.):	120/55	210/95	116/53	184/83	214/96	171/78	187/85	243/109	191/87	282/128	222/101	320/145	TBD	252/114	420/191	
Axle Weight(lbs./Kg.):	1138/51	1576/715	1338/607	1381/627	1961/883	1448/657	1667/756	2083/938	1859/843	2403/1090	1724/782	1845/837	TBD	1981/898	2700/1225	
Dry Weight(lbs./Kg.):	1305/591	1786/810	1503/682	1651/749	2175/980	1740/789	1863/845	2326/1048	2154/977	2702/1226	1946/883	2165/982	TBD	2233/1013	3065/1390	
Cargo Capacity(lbs./Kg.):	778/353	514/233	813/369	733/332	526/237	631/286	824/374	1120/505	1257/570	800/363	1662/754	1453/659	TBD	1519/689	1325/601	
GVWR(lbs./Kg.):	2098/952	2300/1043	2096/951	2200/999	2718/1224	2400/1089	2702/1227	3463/1560	3464/1571	3502/1588	3642/1652	3635/1649	TBD	3994/1799	4380/1987	
Coupler Size:	2″	2″	2″	2″	2″	2″	2″	2″	2″	2″	2″	2″	2″	2 -5/16"	2 -5/16″	

*Weights shown are approximate. ** Dry Weight shown is the total weight of the standard unit (hitch + axle) without optional equipment and empty tanks.

V-Trec

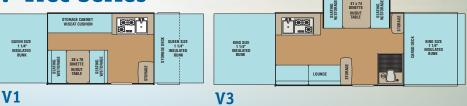
Heavier Duty Than Other Folding Campers!

Spece	s	V1	V3
Interior Box Size		10'	12'
Travel Length		16'9"	21' 4"
Travel Width		85"	85"
Travel Height		65"	65"
Interior Open Length		20'5"	24' 5"
Interior Open Height		6' 10"	6' 10"
Sleeping Capacity		6	6
Front Sleeping Area		58 X 80	70 X 80
Rear Sleeping Area		58 X 80	70 X 80
Dinette Area		38 X 70	41 X 74
"U" Dinette		N/A	N/A
Lounge Area		N/A	N/A
Sofa Bed		N/A	N/A
Radial Tire Size		LT235/75R15	LT235/75R15
Tire Load Range		5 Bolt C	5 Bolt C
Hitch Weight # (approx.), (lbs./Kg	J)	252/114	420/191
Axle Weight # (approx.), (lbs./Kg))	1981/898	2700/1225
Dry Weight # (approx.), (lbs./Kg)	**	2233/1013	3065/1390
Cargo Capacity # (approx.), (lbs./	Kg)	1519/689	1325/601
GVWR (lbs./Kg)		3994/1799	4380/1987
Coupler Ball Size		2-5/16"	2-5/16"



5" Tube Frame
Reinforced Diamond Plate Front Deck
4000 Lb. Heavy Duty Leaf Spring Axle for Heavy Cargo Capacity

V-Trec Series



Coachmen Recreational Vehicles A Forest River Company 580 West Burr Oak Street P.O. Box 549 Centreville, MI 49032 269.467.6321

To learn more about Coachmen RV and our products and see how Coachmen is making the easy life easier, visit www.coachmenrv.com.

All information contained in this brochure is believed to be accurate at the time of publication. However, during the model year, it may be necessary to make revisions and Coachmen reserves the right to make all such changes without notice, including changes in prices, colors, materials, equipment and specifications, as well as the addition of new models and the discontinuance of models shown in this brochure. Therefore, please consult with your Coachmen dealer and confirm the existence of any materials, design or specifications that are material to your purchase decision.

Coachmen RV 2014 Litho USA



Free Roadside Assistance

Coachmen provides one year of free Travel EasyTM

emergency roadside assistance for those who buy a new Coachmen RV. Administered by Coach-Net[®], this service gives Coachmen owners 24/7 access to operational, technical and emergency road services, including towing, fuel delivery, jump starts, lockout service, tire changes, mobile mechanic and unlimited technical advice. So no matter where you go, we're ready to help!



Big Benefits For New Owners

Owners club discounts and more — A free one-year membership in the Coachmen Owners Association comes with the purchase of any Coachmen product. This add-on value not only provides a host of travel services and campground discounts, but also a 24/7 online service that locates needed services while offering member savings at more than 180,000 merchants across the country. And, of course, the COA is an excellent way to share experiences with other Coachmen owners through rallies and caravans.



Forest River, Inc. encourages our customers to purchase their Forest River products from a local dealership whenever possible for the following reasons:

- Forest River, Inc. dealers are independently owned and operated businesses so priority service and scheduling is at their discretion and is often provided to customers that purchased their unit at that dealership.
- 2) Purchasing locally allows customers to establish meaningful relationships with a dealer, enhancing the RV experience through assistance with product questions, user tips or RV regulations for your state or country, and much more!
- 3) Canadian customers must meet requirements to bring an RV purchased out of the country to their home. These requirements may involve additional inspections and certifications, taxes and fees. Your local Canadian Dealer is a professional at meeting these requirements.
- 4) Scheduling timely warranty repairs and adjustments through a local dealership provides far greater flexibility and convenience to you, the customer!

It is the goal of Forest River, Inc. that all of our RV owners fully enjoy the RV experience and that customer satisfaction meets or exceeds their expectations!



Contact your Clipper Dealer for a complete list of parts and accessories: