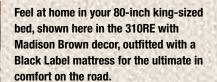


Bay Hill Fifth Wheel. Luxurious Style Meets Affordability.

Our Bay Hill fifth wheels are an exceptional combination of stylish, residential comfort and affordability. Bring all the amenities of home on the road in your Bay Hill, from crown moldings and Corian® countertops to practical storage solutions. High-end features make the Bay Hill a "Best in Class" value, without a luxury price tag.

Seven unique floorplans, all with designer finishes, allow you to choose the experience that is right for you. Couples who enjoy entertaining will find the rear kitchen model perfect for preparing elegant meals in upscale style. Have a large family? You'll love the bunkhouse model, with plenty of room for all your guests.

Whether you're looking for a fifth wheel for full-time use or simply weekend getaways, the Bay Hill offers beautifully appointed interiors with all the quality construction of an EverGreen.





The 340RK is equipped with a beautiful bronze range hood and, like all Bay Hill kitchens, features residential style cabinetry, Corian counters, a gooseneck faucet and stainless steel appliances for the perfect blend of function and high-end style.



We designed Bay Hill as a "Best in Class" value. You'll always feel at home on the road.

Upscale style and signature touches.

Life on the road has never been more luxurious. An arched interior ceiling opens the space for a true residential feel. Living areas have padded Beauflor vinyl flooring and plush carpet for the ultimate in comfort. Never feel cramped in a bathroom again — the Bay Hill features a 48-inch residential, sit-down shower with sliding glass doors and a large skylight. Overhead cabinetry and large closets in the master bedroom add plenty of storage space for full time use. Washer and dryer hook-ups are essential for a residential experience.

Built for the best years of your life.

Constructed with "The EverGreen Difference", the Bay Hill is a quality coach inside and out. Aluminum walls and framing around all doors, windows and baggage door openings provide greater strength and durability, extending the life of your Bay Hill. Laminated walls fully insulate the coach, keeping you cooler in the summer and warmer in the winter.

Unique floorplans for every fifth wheeler.


Finding the Bay Hill floorplan to suit your needs and style is easy with various unique models to choose from. Whether it's the Rear Kitchen, Bunkhouse or Front Lounge, there is a Bay Hill for your family. A half wall of storage cabinets in the 379FL acts as a partition between the wellappointed center kitchen area and the step up lounge.



The bath of the 379FL features a 48-inch residential, sit-down shower with sliding glass doors and a large skylight overhead. Full-sized commode and sink fixtures round out this true residential bath.










Bay Hill Interior Color Selections



No one builds fifth wheels like EverGreen.

Take the time to compare because there is an "EverGreen Difference." Since we first revolutionized the RV industry with the first all composite travel trailer, we've been busy focusing on the innovation front with new manufacturing and material specifications to build a better trailer for your family.

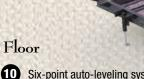
Construction Features

Walls

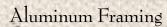
- 1 Gel coated fiberglass exterior
- Fully welded aluminum frame
- High-density, block foam insulation
- Frameless windows
- Slam latch baggage doors
- Exterior speakers

Roof

- 7 Walk on, crowned roof
- 8 15K fully ducted A/C
- Painted gel coat fiberglass cap



- 10 Six-point auto-leveling system
- 11 Steel I-beam frame
- 12 Fully welded aluminum frame
- Tough, temperature resistant Beauflor linoleum



Bay Hill is built with aluminum framing around all doors, windows and baggage door openings. This strong, durable framing creates a sturdier coach that won't flex and is superior to wood frame construction used in conventional fifth wheels.



Di-Flex Roofing

A Rubber Roof makes recreational vehicles quieter by eliminating roof rumble and noise from wind, rain and hail. It assures a watertight roof that is maintenance free and saves energy through its heat reflecting characteristics.



Level Up™ Automatic Leveling System

A standard feature on Bay Hill, the Level Up™ six-point automatic leveling system levels the coach in less than a minute, using a one-touch auto-leveling feature. Level Up comes with an auto re-hitch memory function that remembers the exact height at which the coach was unhitched. Since Level Up has six points of contact on the ground, your coach remains more stable throughout your camping experience.



Standard Features and Optional Packages

EXTERIOR

- · Gel coated fiberglass exterior
- · Painted gel coat fiberglass front cap
- Exclusive Bay Hill graphics package
- Bright, automotive-grade aluminum wheels
- LED front cap docking lights improve visibility
- Slam latch baggage doors
- Monster-sized pass-through storage
- Frameless deep-tinted windows
- Exterior speakers
- Electric awning for easy setup
- Six-point auto level-up system makes leveling a breeze (4-point on the 295RL)

INTERIOR

- Screwed and glued cabinetry with solid wood doors
- Ceiling crown moldings
- LED ceiling lighting package
- Big-screen LED living room television
- Fireplace with heater
- Designer glass
- Comfortable innerspring residential-style furniture
- · Hidden hinges for added décor style

KITCHEN

- Power exhaust range hood with light
- Stainless steel double-door refrigerator/ freezer
- Stainless three-burner range with oven
- Stainless steel microwave oven
- Corian[®] countertops
- Large stainless steel sink
- No-slam kitchen drawer guides
- · Wave overhead cabinets with Wave doors

BEDROOM

- 80-inch gueen-sized bed
- · Bullet reading lights above bed
- TV jack and LCD TV bracket
- · Night stands with power outlets
- Spa-inspired wardrobe doors

BATHROOM

- Large walk-in shower with glass shower door
- Skylight over shower/tub
- Large medicine cabinet with mirror
- · Recessed vanity light
- · Hand sprayer in tub
- · Power exhaust fan

UTILITIES

- Satellite/cable hookups
- High-capacity ducted furnace
- LP guick disconnect (gas grill ready)
- . CO, LP smoke detectors
- Fire extinguisher
- · Digital tank monitors
- One-touch systems monitor panel
- Marine-style detachable power cord with LED light
- LP harness and machine-crimped fittings
- 15,000 BTU ducted A/C
- Three 20 pound LP tanks with sliding tray
- 50-amp service
- · Black tank flush
- Washer and dryer prep
- AM/FM/CD/DVD with Bluetooth capability

OPTIONS

- Stainless steel dishwasher (n/a on all models)
- 12-cubic foot refrigerator
- Dual-pane windows
- Second 13,500 BTU ducted low-profile A/C
- Rota Flex pinbox
- TrailAir hitch
- · Hitch cover
- Slide awnings
- Vacuum
- · King bed
- Bedroom LED TV
- Rolling galley island (320RS only)
- Generator ready
- Tankless water heater
- · Dual folding chairs
- 12-volt tank heat pads
- Wood plank linoleum
- MCD roller shades
- Residential refrigerator (select floorplans)



Bay Hill has unique floorplans.



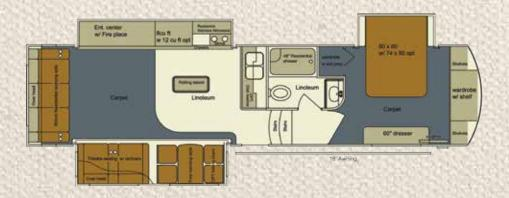
MODEL 295RL

Total Dry Weight (UVW)	10,646
Dry Hitch Weight (LBS)	2,019
GVWR (LBS)	13,900
Fresh Water Capacity (GAL)	70
Gray Water Tank Capacity (GAL)	80
Black Water Tank Capacity (GAL)	40
LP Capacity (LBS)	60
Cargo Carrying Capacity (LBS)	2,236
Overall Length	34' 6"
Height (including A/C)	13' 1"
Width	100"
Bed Size	60x80
Power Awning Length	16'
Tire Size	ST235/80R16



MODEL 310RE

Total Dry Weight (UVW)	10,800
Dry Hitch Weight (LBS)	2,100
GVWR (LBS)	14,100
Fresh Water Capacity (GAL)	70
Gray Water Tank Capacity (GAL)	70
Black Water Tank Capacity (GAL)	40
LP Capacity (LBS)	60
Cargo Carrying Capacity (LBS)	2,636
Overall Length	35'
Height (including A/C)	13'1"
Width	100"
Bed Size	60x80
Power Awning Length	16'
Tire Size	ST235/80R16



MODEL 320RS

Total Dry Weight (UVW)	10,250
Dry Hitch Weight (LBS)	2,077
GVWR (LBS)	14,100
Fresh Water Capacity (GAL)	70
Gray Water Tank Capacity (GAL)	80
Black Water Tank Capacity (GAL)	40
LP Capacity (LBS)	60
Cargo Carrying Capacity (LBS)	3,355
Overall Length	36'8"
Height (including A/C)	13'1"
Width	100"
Bed Size	60x80
Power Awning Length	16"
Tire Size	ST235/80R16

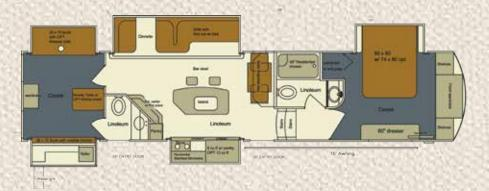
^{*}EverGreen RV reserves the right to change or discontinue at any time, without notice, prices, colors, materials, equipment, accessories, specifications, models, and packages, without incurring any obligations to make the same or similar changes to trailers previously sold. Colors shown may vary due to reproduction and printing processes.











MODEL 340RK

Total Dry Weight (UVW)	12,110
Dry Hitch Weight (LBS)	2,085
GVWR (LBS)	16,100
Fresh Water Capacity (GAL)	70
Gray Water Tank Capacity (GAL)	80
Black Water Tank Capacity (GAL)	40
LP Capacity (LBS)	60
Cargo Carrying Capacity (LBS)	3,276
Overall Length	39' 4"
Height (including A/C)	13' 1"
Width	100"
Bed Size	60x80
Power Awning Length	18'
Tire Size	ST235/80R16
NAME OF TAXABLE PARTY OF THE PARTY OF THE PARTY OF THE PARTY OF TAXABLE PARTY.	To be to be a little of

MODEL 369RL

Total Dry Weight (UVW)	TBD
Dry Hitch Weight (LBS)	TBD
GVWR (LBS)	TBD
Fresh Water Capacity (GAL)	70
Gray Water Tank Capacity (GAL)	70
Black Water Tank Capacity (GAL)	40
LP Capacity (LBS)	60
Cargo Carrying Capacity (LBS)	TBD
Overall Length	39' 6"
Height (including A/C)	13' 1"
Width	100"
Bed Size	60x80
Power Awning Length	14'
Tire Size	ST235/80R16

MODEL 379FL

Total Dry Weight (UVW)	12,734
Dry Hitch Weight (LBS)	2,390
GVWR (LBS)	16,070
Fresh Water Capacity (GAL)	70
Gray Water Tank Capacity (GAL)	80
Black Water Tank Capacity (GAL)	40
LP Capacity (LBS)	60
Cargo Carrying Capacity (LBS)	2,695
Overall Length	42'
Height (including A/C)	13' 1"
Width	100"
Bed Size	60x80
Power Awning Length	14'
Tire Size	ST235/80R16

MODEL 385BH

12,485
2,195
16,300
70
80
40
60
2196
41'
13' 1"
100"
60x80
16'
ST235/80R16

Check out Bay Hill's Features and Benefits

- √ Aluminum frame provides greater strength and durability and resists water damage
- $\sqrt{}$ Lamination process provides a fully insulated, temperature controlled unit
- √ The fiberglass front cap with full gel coat paint protects it from rock damage
- $\sqrt{}$ Ducted, heated enclosed underbelly protects the water tanks, water lines and electrical lines
- √ The arched ceiling provides an additional four and a half inches of headroom in the bedroom
- √ Get the residential quality of Beauflor vinyl flooring, padded for your comfort
- $\sqrt{\text{Charge multiple devices at the charging station}}$ with USB/12 volt/110 volt capacity
- $\sqrt{}$ High-end Martha Stewart Collection Corian $^{\circledcirc}$ countertops are sleek and residential
- $\sqrt{\mbox{ Hand made wave cabinets with designer glass inlay add a unique touch}}$
- $\sqrt{\mbox{ Storage}}$ is designed for full-time use creating a truly residential space
- $\sqrt{\,}$ Stylish and residential, crown ceiling moldings are a high-end finish
- $\sqrt{}$ Four point gear-driven slide system moves smoothly and seals tight and square
- $\sqrt{\,}$ The pullout tray is easy access to triple 20 pound LP tanks for longer trips
- √ Six-point auto-leveling feature is standard, leveling an RV in under a minute

Compliments of:

See the above dealer for further information and prices.



The EverGreen Peace of Mind Warranty.

We're so confident in our quality that we're willing to stand behind our travel trailers and fifth-wheels with one of the best warranties in the industry.

- 1-Year Limited Warranty
- 3-Year Limited Structural Warranty*
- 12-Year Roofing Materials Warranty (except the Ascend)
- 1-Year Free Roadside Assistance Program

*Contact your EverGreen dealer for an applicable copy of all limited warranties

Learn more about our full line of quality EverGreen Travel Trailers, Fifth Wheels, Toy Haulers and Motorhomes.



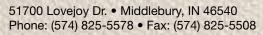














www.GoEverGreenRV.com www.LifestyleLRV.com

