

ABBHHHARWAY TOCAMP



Founded 15 years ago, *SPRINGDALE* is one of Keystone RV Company's original brands. Right from the beginning our mission has been to deliver to our customers "*A Better Way To Camp.*" By offering you the best floorplans, features, quality and value it was our goal to make the *SPRINGDALE* brand grow and thrive. Today *SPRINGDALE* is recognized as the benchmark of success in the RV industry and one of the industry's top selling brands. With our focus on giving you "*A Better Way To Camp" SPRINGDALE* travel trailers and fifth wheels continue to help our owners create memories that will last a life time.

With *SPRINGDALE*, we understand that our customers hard earned money should go just as far as their adventures can take them. That is why we believe in the importance of delivering the best floor plans, best features, best look and best quality... period. Once on the road to adventure, our customers will see how camping in their *SPRINGDALE* travel trailer or fifth wheel "is just plain better"! Unmatched in its design, *SPRINGDALE* offers numerous features you can't find on any other brands as well as more standard options and amenities than any other brand in its class. From our interior vaulted ceiling and 14' Super Slide Room to the "*Do More*" dinette table, we have remained focused on providing great value and convenient features that will always make camping in your *SPRINGDALE... A Better Way To Camp!*



2

311RE BATHROOM



311RE SHOWN IN SANDSTONE DECOR





Why not have exactly what you want and need to go camping and do it in style? Summerland by Springdale offers a great look and awesome features at a price that will fit any budget. Versatile floorplans, a variety of sizes, and packed with so many features you will not want to stay home! Summerland has what you want and everything you need to begin your Adventure!

Begins Here.

Summerland

As you can see, we made the new Summerland both eye catching and functional. With an abundance of cabinets, overhead storage, and closets, there is plenty of room to stow all your gear. Our Super Slide Room models are spacious enough for you to stretch out and relax. The Summerland 2800BHGS shown here in Cordovan decor will whisk you away for an adventure and memories you will not soon forget!

SUPER

SLIDE ROOM

6

2800BHGS BATHROOM & VANITY

2800BHGS BUNKROOM



Spherolder Travel TRAVEL TOCAMP



WEIGHT: 5852 0225RB



WEIGHT: 6349 LENGTH: 29'6" 0266RL



WEIGHT: 6858 0282BH





MEIGHT: 7540 LENGTH: 35'11" @310BH







DĘ<u>Ç</u>QR



STAY IN TOUCH

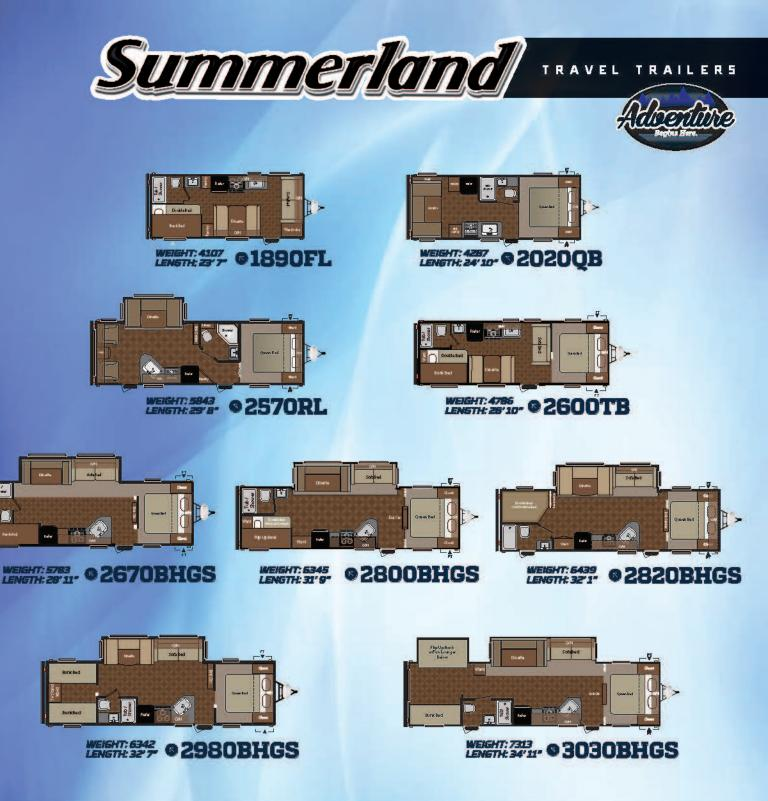
Springdale & Summerland are always just a touch away. You'll find 360 virtual tours, location of your nearest dealer, photos, videos and all of the latest information about Springdale & Summerland. Everything you need can be accessed anytime, day or night, from home or on the road. You can also find us on the Keystone RV Facebook.



Springdale Travel Trailer Specifications

| Shipping Weight 5852 6349 6858 7985 6978 7052 7081 Carrying Capacity 1828 1391 2712 1755 2762 2608 2579 Hitch Weight 680 740 770 940 940 860 860 Exterior Length* 26'3" 29'6" 32'1" 32'8" 33'3" 33'5" 32' ExtHeight 11'3" 11'3" 11'3" 11'3" 11'3" 11'3" Fresh Water 55 55 55 55 55 55 55 Waste Water 42 42 42 42 42 42 42 42 LPG Capacity 60 60 60 60 60 60 60 60 | | | | | | | | |
|---|-------------------|-------|---------|---------|-------|---------|---------|-------|
| Carrying Capacity 1828 1391 2712 1755 2762 2608 2579 Hitch Weight 680 740 770 940 940 860 860 Exterior Length** 26'3" 29'6" 32'1" 32'8" 33'3" 33'5" 32' ExtHeight 11'3" 11'3" 11'3" 11'3" 11'3" 11'3" Fresh Water 55 55 55 55 55 55 55 Water 42 42 42 42 42 32 32' Grey Water 42 42 74 74 74 42 42 42 LPG Capacity 60 | Travel Trailer | 225RB | 266RL | 282BH | 287RB | 293RK | 294BH | 297BH |
| Hitch Weight 680 740 770 940 940 860 860 Exterior Length** 26'3" 29'6" 32'1" 32'8" 33'3" 33'5" 32' ExtHeight 11'3" | Shipping Weight | 5852 | 6349 | 6858 | 7985 | 6978 | 7052 | 7081 |
| Exterior Length** 26'3" 29'6" 32'1" 32'8" 33'3" 33'5" 32' ExtHeight 11'3" | Carrying Capacity | 1828 | 1391 | 2712 | 1755 | 2762 | 2608 | 2579 |
| ExtHeight 11'3" | Hitch Weight | 680 | 740 | 770 | 940 | 940 | 860 | 860 |
| Fresh Water 55 55 55 55 55 55 Waste Water 42 42 42 42 42 32 Grey Water 42 42 74 74 74 42 42 LPG Capacity 60 60 60 60 60 60 60 Travel Trailer 303BH 310BH 311RE 330Kl 38BH 38FL 38FQ Shipping Weight 7948 7940 8238 9065 8685 8615 TBD Carrying Capacity 1822 1955 1522 2185 2525 2490 TBD Hitch Weight 970 1095 960 1310 1050 945 TBD Exterior Length# 35' 11" 35' 7" 37' 38' 11" 38' 11" TBD | Exterior Length* | 26'3" | 29'6" | 32'1" | 32'8" | 33'3" | 33'5" | 32' |
| Waste Water 42 42 42 42 42 42 42 42 42 32 Grey Water 42 42 42 74 74 74 42 42 42 LPG Capacity 60 61 61 61 61 61 61 61 61 <t< td=""><td>ExtHeight</td><td>11'3"</td><td>11'3"</td><td>11'3"</td><td>11'3"</td><td>11'3″</td><td>11' 3″</td><td>11'3"</td></t<> | ExtHeight | 11'3" | 11'3" | 11'3" | 11'3" | 11'3″ | 11' 3″ | 11'3" |
| Grey Water 42 42 74 74 74 42 42 LPG Capacity 60 <td>Fresh Water</td> <td>55</td> <td>55</td> <td>55</td> <td>55</td> <td>55</td> <td>55</td> <td>55</td> | Fresh Water | 55 | 55 | 55 | 55 | 55 | 55 | 55 |
| LPG Capacity 60 | Waste Water | 42 | 42 | 42 | 42 | 42 | 42 | 32 |
| Travel Trailer 303BH 310BH 311RE 330Kl 38BH 38FL 38FQ Shipping Weight 7948 7940 8238 9065 8685 8615 TBD Carrying Capacity 1822 1955 1522 2185 2525 2490 TBD Hitch Weight 970 1095 960 1310 1050 945 TBD Exterior Length* 35' 35'11" 35'7" 37' 38'11" 38'11" TBD Ext Height 11'4" 10'11" 10'11" 11'4" 11'4" TBD | Grey Water | 42 | 42 | 74 | 74 | 74 | 42 | 42 |
| Shipping Weight 7948 7940 8238 9065 8685 8615 TBD Carrying Capacity 1822 1955 1522 2185 2525 2490 TBD Hitch Weight 970 1095 960 1310 1050 945 TBD Exterior Length* 35' 35'11" 35'7" 37' 38' 11" 38' 11" TBD Ext Height 11'4" 10'11" 10'11" 11'4" 11'4" TBD | LPG Capacity | 60 | 60 | 60 | 60 | 60 | 60 | 60 |
| Shipping Weight 7948 7940 8238 9065 8685 8615 TBD Carrying Capacity 1822 1955 1522 2185 2525 2490 TBD Hitch Weight 970 1095 960 1310 1050 945 TBD Exterior Length* 35' 35'11" 35'7" 37' 38' 11" 38' 11" TBD Ext Height 11'4" 10'11" 10'11" 11'4" 11'4" TBD | | | | - | | | | |
| Carrying Capacity 1822 1955 1522 2185 2525 2490 TBD Hitch Weight 970 1095 960 1310 1050 945 TBD Exterior Length* 35' 35'11" 35'7" 37' 38'11" 38'11" TBD Ext Height 11'4" 10'11" 10'11" 11'4" 11'4" TBD | Travel Trailer | 303BH | 310BH | 311RE | 330KI | 38BH | 38FL | 38FQ |
| Hitch Weight 970 1095 960 1310 1050 945 TBD Exterior Length* 35' 35'11" 35'7" 37' 38'11" 38'11" TBD Ext Height 11'4" 10'11" 10'11" 11'4" 11'4" TBD | Shipping Weight | 7948 | 7940 | 8238 | 9065 | 8685 | 8615 | TBD |
| Exterior Length# 35' 35'11" 35'7" 37' 38'11" TBD Ext Height 11'4" 10'11" 10'11" 11'4" 11'4" TBD | Carrying Capacity | 1822 | 1955 | 1522 | 2185 | 2525 | 2490 | TBD |
| Ext Height 11'4" 10'11" 10'11" 11'4" 11'4" TBD | Hitch Weight | 970 | 1095 | 960 | 1310 | 1050 | 945 | TBD |
| | Exterior Length* | 35' | 35'11" | 35'7" | 37' | 38′ 11″ | 38' 11" | TBD |
| Fresh Water 55 55 55 55 59 59 TBD | ExtHeight | 11'4" | 10' 11" | 10' 11" | 11′4″ | 11′ 4″ | 11'4" | TBD |
| | Fresh Water | 55 | 55 | 55 | 55 | 59 | 59 | TBD |
| Waste Water 42 42 42 42 42 TBD | Waste Water | 42 | 42 | 42 | 42 | 42 | 42 | TBD |
| Grey Water 42 84 84 68 68 68 TBD | Grey Water | 42 | 84 | 84 | 68 | 68 | 68 | TBD |
| LPG Capacity 60 60 60 60 60 TBD | LPG Capacity | 60 | 60 | 60 | 60 | 60 | 60 | TBD |

DISCLAIMER: Product information is as accurate as possible as of the date of publication of this brochure. All features, floor plans, and specifications in this brochure are subject to change without notice. Please also consult Keystone's web site at www.keystonerv.com for more current product information and specifications. Tow Vehicle Disclaimer. CAUTION: Owners of Keystone recreational vehicles are solely responsible for the selection and proper use of tow vehicles. All customers should consult with a motor vehicle manufacturer or their dealer concerning the purchase and use of suitable tow vehicles for Keystone products. Keystone disclaimes any liability or damages suffered as a result of the selection, operation, use or misuse of a tow vehicle. KEYSTONE'S LIMITED WARRANTY DOES NOT COVER DAMAGE TO THE RECREATIONAL VEHICLE OR THE TOW VEHICLE. A RESULT OF THE SELECTION, OPERATION, USE OR MISUSE OF THE TOW VEHICLE, *Length is defined as the distance from the centerline of hitch pin/coupler to rear bumper of trailer. 04/14



Summerland Travel Trailer Specifications

| TravelTrailer | 1890FL | 2020QB | 2 570 RL | 2600TB | 2670BHGS | 2800BHGS | 2820BHGS | 2980BHGS | 3030BHGS | - |
|-------------------|--------|--------|----------|--------|----------|----------|----------|----------|----------|-----------|
| Shipping Weight | 4107 | 4287 | 5843 | 4786 | 5783 | 6345 | 6439 | 6342 | 7313 | |
| Carrying Capacity | 2303 | 2213 | 1772 | 2759 | 1862 | 2055 | 2160 | 3173 | 2342 | |
| Hitch Weight | 410 | 51 5 | 615 | 545 | 645 | 730 | 690 | 715 | 855 | |
| Exterior Length* | 23'7" | 24'10" | 29'8" | 28'10" | 28'11" | 31'9 | 32'1" | 32'7" | 34'11 | Red Res 1 |
| Ext Height | 10'6" | 10'6" | 10' 6" | 10'6" | 10'11" | 10'11 | 11'3" | 10'11" | 10'11" | et http:/ |
| Fresh Water | 55 | 55 | 55 | 55 | 55 | 55 | 55 | 55 | 55 | |
| Waste Water | 32 | 34 | 42 | 42 | 32 | 32 | 32 | 32 | 32 | 0 |
| Grey Water | 42 | 42 | 34 | 34 | 42 | 84 | 84 | 42 | 42 | |
| LPG Capacity | 40 | 40 | 40 | 40 | 40 | 40 | 40 | 40 | 40 | - |



Springdale Fifth Wheel Specifications

| Fifth Wheel | 247FWRL | 253FWRE | 280FWRK | TBD | 32 OFWFB |
|-------------------|---------|---------|---------|-----|----------|
| Shipping Weight | 6439 | 8065 | 72 91 | TBD | 7842 |
| Carrying Capacity | 1681 | 1895 | 2869 | TBD | 2723 |
| Hitch Weight | 1120 | 1160 | 1360 | TBD | 1765 |
| Exterior Length* | 27'8" | 31'11" | 31'11" | TBD | 34' 5" |
| Ext Height | 12'3" | 11'10" | 11'11" | TBD | 11'11" |
| Fresh Water | 55 | 55 | 55 | TBD | 55 |
| Waste Water | 42 | 42 | 42 | TBD | 42 |
| Grey Water | 74 | 74 | 74 | TBD | 74 |
| LPG Capacity | 60 | 60 | 60 | TBD | 60 |

DISCLAIMER: Product information is as accurate as possible as of the date of publication of this brochure. All features, floor plans, and specifications in this brochure are subject to change without notice. Please also consult Keystone's web site at www.keystonerv.com for more current product information and specifications. Tow Vehicle Disclaimer. CAUTION: Owners of Keystone recreational vehicles are solely responsible for the selection and proper use of tow vehicles. All customers should consult with a motor vehicle manufacturer or their dealer concerning the purchase and use of suitable tow vehicles for Keystone products. Keystone disclaims any liability or damages suffered as a result of the selection, operation, use or misuse of a tow wehicle. KEYSTONE'S LIMITED WARRANTY DOES NOT COVER DAMAGE TO THE RECREATIONAL VEHICLE OR THE TOW VEHICLE AS A RESULT OF THE SELECTION, OPERATION, USE OR MISUSE OF THE TOW VEHICLE. *Length is defined as the distance from the centerline of hitch pin/ coupler to rear bumper of trailer. 04/14



Standards & Options

| Summerland | lale | heel | erlar |
|--|------|-------|-------|
| | ŋŋ | Mu | Ĩ |
| INAVEL INALES | Spr | E | Sun |
| CONSTRUCTION | | à - 1 | |
| 2 - 30# LP Bottles w/auto change over (with cover TT) | 0 | 0 | |
| Manual Stabilizer Jacks (4) | Õ | | |
| Stabilizer Jacks (2) | Ē | 0 | |
| Electric Front Landing Gear | | õ | |
| Fiberglass Exterior | | Ō | |
| Spread Axle (models w/Slides) | • | | |
| E-Z Open Entry Step | 0 | 0 | Õ |
| Radial Tires | 0 | õ | 0 |
| 13.5K Ducted A/C (all Springdale most Summerland models) | 0 | 0 | |
| Tub Surround | | 0 | |
| 2x3 Floor Construction 12" OC with 5/8ths Decking | | 0 | |
| 16" on Center Side Walls | • | 0 | |
| 16" on Center Raised Roof Truss System | • | • | 0 |
| R-7 Insulation-Floor, Roof, Walls | 0 | | |
| Fully Enclosed Underbelly | Õ | Õ | |
| Powder Coated I-Beam Frame | | 0 | |
| Diamond Plate | ŏ | | Ť |
| Tinted Safety Glass | ē | • | |
| 50 Amp Service w/Detachable Cord (select Models) | Ō | | |
| ENTERTAINMENT | | | |
| 2 Exterior Speakers | | | |
| 4 Interior Speakers | ě | Õ | |
| 2 Interior Speakers | | | |
| AM/FM/CD/DVD MP3 Player w/Bluetooth | • | 0 | |
| AM/FM/w/Bluetooth | Ť | | |
| Cable and Satellite Prep | | | |
| 28"LCDHDTV | 0 | O | |
| 32" LCD HD TV (253, 311, 310) | | 0 | |
| KITCHEN | | | |
| Wallpaper Border | | 0 | 0 |
| High Impact Acrylic Sink | 0 | 0 | |
| Steel Ball Bearing Drawer Guides | | | 0 |
| Residential Lighting in Slide | 0 | 0 | |
| Spice Rack below sink | • | 0 | • |
| 18" Oven with 3 Burner Cooktop | • | 0 | 0 |
| 7 cu. ft. 110V/LP Refrigerator | • | 0 | |
| 6 cu. ft. 110V/LP Refrigerator | | | • |
| Residential Microwave | | 0 | |
| Do More Dinette Table | • | | |
| Vented Range Hood w/Light | • | 0 | • |
| Outside Shower | • | 0 | • |
| Fabric Pleated Night Shades through out | • | 0 | |
| | - | - | |

| | Springdal | Fifth Whe | Summerl |
|--|-----------|-----------|---------|
| BED BATH & MORE | | | 2 |
| Night Stand w/Drawer in Bedroom | • | • | |
| Night Stand | | | 0 |
| Skylight Over Tub/Shower | • | 0 | |
| Forced Air DSI Furnace w/Thermostat (ducted most models) | 0 | | • |
| 6 Gal. Gas/Electric DSI Water Heater | | | |
| 55 amp Converter | • | • | • |
| Water Heater Bypass | • | 0 | • |
| Manual Patio Awning | | | 0 |
| Jack Knife Sofa Bed | | | • |
| Porcelain Foot Flush Toilet | 0 | • | 0 |
| SUMMERLAND | | | 2à |
| Summer Package | | | 0 |
| Tub Surround | | | 0 |
| 6 Gal. Gas DSI Water Heater | | | 0 |
| 2-30#LP Gas Bottles w/Cover | | | |
| Outside Shower | | | 0 |
| SAFETY | | | e |
| FireExtinguisher | | | 0 |
| Smoke Detector | • | 0 | • |
| LP Detector | | 0 | • |
| CO Detector | • | 0 | 0 |
| Safety Chains | 0 | 0 | 0 |
| Emergency Brake-a-way switch | 0 | 0 | 0 |
| SPRINGDALE OPTIONS | | | |
| Tri-Fold Sofa | | | |
| Free Standing Table w/Chairs | | | |
| Aluminum Rims | | | |
| Power Tongue Jack | | | |
| 15K BTU A/C | | | |
| Spare Tire | • | | |
| | | | |

• Standard

Option

BUY LOCALLY

It's up to you where you purchase your new Springdale, but may we suggest your local dealer? Not only does it help your local economy and provide jobs, but it will also give you an opportunity to develop a service relationship with someone that will come to know you and your coach. Congratulations on finding the best built, best equipped and best value in the industry. Happy travels!



keystonerv.com/springdale



Se Du

670

keystonerv.com/summ<u>erland</u>



Your Local Dealer is:

JUNE 2014

le sels land



266RLWE SHOWN IN REDWOOD DECOR



Springdale

Founded 15 years ago, *SPRINGDALE* is one of Keystone RV Company's original brands. Right from the beginning our mission has been to deliver to our customers "*A Better Way To Camp.*" By offering you the best floorplans, features, quality and value it was our goal to make the *SPRINGDALE* brand grow and thrive. Today *SPRINGDALE* is recognized as the benchmark of success in the RV industry and one of the industry's top selling brands. With our focus on giving you "*A Better Way To Camp*" *SPRING-DALE* travel trailers and fifth wheels continue to help our owners create memories that will last a life time.

With SPRINGDALE, we understand that our customers hard earned money should go just as far as their adventures can take them. That is why we believe in the importance of delivering the best floor plans, best features, best look and best quality... period. Once on the road to adventure, our customers will see how camping in their SPRINGDALE travel trailer or fifth wheel "is just plain better"! Unmatched in its design, SPRINGDALE offers numerous features you can't find on any other brands as well as more standard options and amenities than any other brand in its class. We have remained focused on providing great value and convenient features that will always make camping in your SPRINGDALE...A Better Way To Camp!

















2020BWE BATHROOM







| Travel Trailer | 179QBWE | 189FLWE | 202QBWE | 212RBWE | 241RKWE | 256RLWE | 258RLWE | 260TBWE |
|-------------------|---------|---------|---------|---------|----------------|---------|---------|---------|
| Shipping Weight | 3991 | 4182 | 4292 | 5324 | 5651 | 4751 | 6070 | 4843 |
| Carrying Capacity | 2039 | 1773 | 2208 | 2336 | 1909 | 2809 | 1530 | 2682 |
| Hitch Weight | 530 | 455 | 550 | 660 | 560 | 560 | 600 | 525 |
| Exterior Length* | 21' 10" | 23' 7" | 24' 10" | 25' 11" | 2 <i>8</i> °2" | 27' 11" | 29' 7" | 28'6" |
| Ext Height | 10'6" | 10' 6'' | 10' 6" | 10' 11" | 10'6" | 10'6" | 10'6″ | 10'6″ |
| Fresh Water | 60 | 60 | 60 | 60 | 60 | 60 | 60 | 60 |
| WasteWater | 34 | 34 | 34 | 34 | 34 | 34 | 34 | 34 |
| Grey Water | 30 | 30 | 34 | 64 | 64 | 34 | 64 | 30 |
| LPG Capacity | 60 | 60 | 60 | 60 | 60 | 60 | 60 | 60 |

DISCLAIMER: Product information is as accurate as possible as of the date of publication of this brochure. All features, floor plans, and specifications in this brochure are subject to change without notice. Please also consult Keystone's web site at www.keystonerv.com for more current product information and specifications. Tow Vehicle Disclaimer. CAUTION: Owners of Keystone recreational vehicles are solely responsible for the selection and proper use of tow vehicles. All customers should consult with a motor vehicle manufacturer or their dealer concerning the purchase and use of suitable tow vehicles for Keystone products. Keystone disclaims any liability or damages suffered as a result of the selection, operation, use or misuse of a tow vehicle. KEYSTONE'S LIMITED WARRANTY DOES NOT COVER DAMAGE TO THE RECREATIONAL VEHICLE OR THE TOW VEHICLE AS A RESULT OF THE SELECTION, OPERATION, USE OR MISUSE OF THE TOW VEHICLE. 04/14

STANDARDS AND OPTIONS

CONSTRUCTION

- 2 30# LP Bottles w/auto change over
- Manual Stabilizer Jacks (4)
- Spread Axle (models w/Slides)
- E-Z Open Entry Step
- Radial Tires
- 13.5K Ducted A/C (N/A 179, 189, 202, 212)
- Tub Surround
- Predrilled & Screwed Residential Cabinetry
- 2x3 Floor Construction 12" OC with 5/8ths Decking
- 16" on Center Side Walls
- 16" on Center Raised Roof Truss System
- R-7 Insulation-Floor, Roof, Walls
- Fully Enclosed & Heated Underbelly (Models w/Slide)
- Diamond Plate
- Tinted Safety Glass

ENTERTAINMENT

- 2 Exterior Speakers
- 2 Interior Speakers
- AM/FM/Bluetooth Player
- Cable and Satellite Prep

KITCHEN

- Wallpaper Border
- High Impact Acrylic Sink
- Steel Ball Bearing Drawer Guides
- Residential Lighting in Slide
- Spice Rack below sink
- 22" Oven with 3 Burner Cooktop
- 6 cu. ft. 110V LP Fridge
- Microwave
- Do More Dinette Table (202, 212, 258)
- Vented Range Hood w/Light
- Sink Cover
- Outside Shower
- Fabric Pleated Night Shades in Living Area

BED BATH & MORE

- Skylight Over Tub/Shower
- Forced Air DSI Furnace w/Thermostat
- 6 Gal. Gas/Electric DSI Water Heater
- 55 amp Converter
- Water Heater Bypass
- Jack Knife Sofa Bed (N/A 179, 202, 212, 258)
- Porcelain Foot Flush Toilet
- Black Tank Flush
- Electric Awning
- Power Stabilizer Jacks

SAFETY

- Fire Extinguisher
- Smoke Detector
- LP Detector
- CO Detector
- Safety Chains
- Emergency Brake-a-way switch

Springdale Popular Options

15K BTU A/C Spare Tire

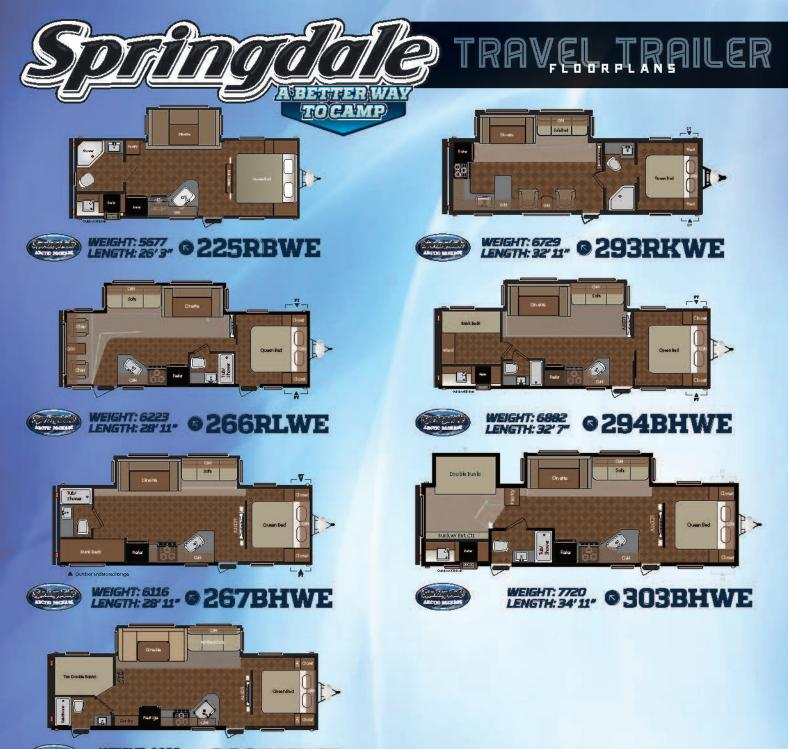




CORDOVAN



REDWOOD



WEIGHT: 6699 @282BHWE

8

Springdale Travel Trailer Specifications

| Travel Trailer | 225RBWE | 266 RLWE | 267BHWE | 282B HW E | 293RKWE | 294BHWE | 303B HW E |
|-------------------|---------|----------|---------|-----------|---------|---------|-----------|
| Shipping Weight | 5677 | 6223 | 6116 | 6699 | 6729 | 6882 | 7720 |
| Carrying Capacity | 1963 | 1547 | 1624 | 2821 | 2801 | 2638 | 2480 |
| Hitch Weight | 640 | 770 | 740 | 720 | 730 | 720 | 810 |
| Exterior Length* | 26' 3" | 28' 11" | 28'11" | 32' 1" | 32' 11" | 32' 7" | 34' 11" |
| Ext Height | 10' 11" | 10' 11″ | 10 11″ | 11' 3″ | 10' 11″ | 10' 11″ | 11' 3″ |
| Fresh Water | 60 | 60 | 60 | 60 | 60 | 60 | 60 |
| Waste Water | 34 | 34 | 34 | 34 | 34 | 34 | 34 |
| Grey Water | 34 | 34 | 64 | 64 | 64 | 34 | 34 |
| LPG Capacity | 60 | 60 | 60 | 60 | 60 | 60 | 60 |

DISCLAIMER: Product information is as accurate as possible as of the date of publication of this brochure. All features, floor plans, and specifications in this brochure are subject to change without notice. Please also consult Keystone's web site at www.keystonerv.com for more current product information and specifications. Tow Vehicle Disclaimer. CAUTION: Owners of Keystone recreational vehicles are solely responsible for the selection and proper use of tow vehicles. All customers should consult with a motor vehicle manufacturer or their dealer concerning the purchase and use of suitable tow vehicles for Keystone products. Keystone disclaims any liability or damages suffered as a result of the selection, operation, use or misuse of a tow vehicle. KEYSTONE'S LIMITED WARRANTY DOES NOT COVER DAMAGE TO THE RECREATIONAL VEHICLE OR THE TOW VEHICLE AS A RESULT OF THE SELECTION, OPERATION, USE OR MISUSE OF THE TOW VEHICLE. 04/14

STANDARDS AND OPTIONS

CONSTRUCTION

- 2 30# LP Bottles w/auto change over
- Spread Axle
- E-Z Open Entry Step
- Radial Tires
- 13.5K Ducted A/C
- Tub Surround
- Predrilled & Screwed Residential Cabinetry
- 2x3 Floor Construction 12" OC with 5/8ths Decking
- 16" on Center Side Walls
- 16" on Center Raised Roof Truss System
- R-7 Insulation-Floor, Roof, Walls
- Fully Enclosed & Heated Underbelly
- Diamond Plate
- Tinted Safety Glass
- Roof Ladder

ENTERTAINMENT

- 2 Exterior Speakers
- 4 Interior Speakers
- AM/FM/CD/DVD MP3 Player
- Cable and Satellite Prep

KITCHEN

- Wallpaper Border
- High Impact Acrylic Sink
- Steel Ball Bearing Drawer Guides
- Residential Lighting in Slide
- Spice Rack below sink
- 22" Oven with 3 Burner Cooktop
- 6 cu. ft. 110V LP Fridge
- Microwave
- Do More Dinette Table
- Vented Range Hood w/Light
- Sink Cover
- Outside Shower
- Fabric Pleated Night Shades in Living Area

BED BATH & MORE

- Skylight Over Tub/Shower
- Forced Air DSI Furnace w/Thermostat
- 6 Gal. Gas/Electric DSI Water Heater
- 55 amp Converter
- Water Heater Bypass
- Porcelain Foot Flush Toilet
- Black Tank Flush
- Electric Awning
- Power Stabilizer Jacks
- Trifold Sofa
- XL Entry Assist Handle
- Outside TV Hookup (N/A 225)

SAFETY

- Fire Extinguisher
- Smoke Detector
- LP Detector
- CO Detector
- Safety Chains
- Emergency Brake-a-way switch

Springdale Popular Options

- Power Tongue Jack
 LED Television
 Spare Tire
- Aluminum Rims
 15K BTU A/C





SPRINGDALE/ARGTIGPAGKAGE

- Service Air Heated & Enclosed Underbelly
- 🔘 Reflective Foil Technology
- Double Layer Roof Insulation





WEIGHT: 4361 @189SRTWE



WEIGHT: 5481 0190SRTWE







WEIGHT: 5037 0260SRTWE



WEIGHT: 6161 LENGTH: 28'11" © 267SRTWE

Springdale SRT Travel Trailer Specifications

10

| Travel Trailer | 189S RTWE | 190SRTWE | 211SRTWE | 2606 RTWE | 267SRTWE |
|-------------------|-----------|----------|----------|-----------|----------|
| Shipping Weight | 4361 | 5481 | TBD | 5037 | 6161 |
| Carrying Capacity | 1619 | 2019 | 2000 | 2533 | 1549 |
| Hitch Weight | 480 | 590 | TBD | 570 | 710 |
| Exterior Length | 23 7' | 32'9" | 34′6″ | 28'6" | 28 11″ |
| Ext Height | 10 10" | 11'3" | 10'6" | 10'10'' | 10 11″ |
| Fresh Water | 60 | 60 | 60 | 60 | 60 |
| Waste Water | 34 | 34 | 34 | 34 | 34 |
| Grey Water | 30 | 30 | 34 | 30 | 64 |
| LPG Capacity | 60 | 60 | 60 | 60 | 60 |

Standards & Options

CONSTRUCTION

- 2 30# LP Bottles
- Spread Axle (models w/Slides, 190, 211)
- E-Z Open Entry Step
- Radial Tires
- 3.5K Ducted A/C (N/A 189SRT, 190SRT, 211SRT)
- Tub Surround
- Predrilled & Screwed Residential Cabinetry
- 2x3 Floor Construction 12" OC with 5/8ths Decking
- 16" on Center Side Walls
- 16" on Center Raised Roof Truss System
- R-7 Insulation-Floor, Roof, Walls
- Fully Enclosed & Heated Underbelly (N/A 189SRT, 260SRT)
- Diamond Plate
- Tinted Safety Glass

ENTERTAINMENT

- 2 Exterior Speakers
- 2 Interior Speakers
- AM/FM/CD/DVD MP3 Player
- Cable and Satellite Prep

KITCHEN

- Wallpaper Border
- High Impact Acrylic Sink
- Steel Ball Bearing Drawer Guides
- Residential Lighting in Slide
- Spice Rack below sink
- 22" Oven with 3 Burner Cooktop
- 6 cu. ft. 110V LP Fridge
- Microwave
- Do More Dinette Table (N/A 189SRT, 190SRT, 260SRT)
- Vented Range Hood w/Light
- Sink Cover
- Outside Shower
- Fabric Pleated Night Shades in Living Area

BED BATH & MORE

- Skylight Over Tub/Shower
- Forced Air DSI Furnace w/Thermostat
- 55 amp Converter
- Water Heater Bypass
- Jack Knife Sofa Bed (N/A 211SRT)
- Porcelain Foot Flush Toilet
- Black Tank Flush
- Electric Awning
- Aluminum Rims
- Safety
- Fire Extinguisher
- Smoke Detector
- LP Detector
 CO Detector
- Safety Chains
- Emergency Brake-a-way switch




RUGGED TERRAIN PACKAGE

- 15" Rugged Terrain Tires and Rims (A)
- Heavy Duty Shock Absorbers
- Additional Outdoor Activity Light (B)
- Diamond Plated Siding and Bumper (C)
- Solar Powered Battery Charger (D)
- Bike Receiver Hitch (E)

SRT Decals

ALL SPRINGDALE SRT MODELS COME EQUIPPED WITH

- Spring Over Axle for Increased Ride Height
- Radius Double Entry Step (189, 232, 260)
- Radius Triple Entry Step (267)
- Extra Large Front Battery Rack
- Gas DSI Water Heater
- Front Platform For Hauling (190, 211 Only) (F)



ADDITIONAL OPTIONS INCLUDE

- 19" AC/DC LCD TV
- 26" AC LCD TV (267 only)
- 12 Volt Deluxe Entertainment Center



STAY IN TOUCH **F** Stay IN TOUCH

Springdale is always just a touch away. You'll find 360 virtual tours, location of your nearest dealer, photos, videos and all of the latest information about Springdale. Everything you need can be accessed anytime, day or night, from home or on the road. You can also find us on the Keystone RV Facebook. **WWW.KEYSTONERV.COM/SPRINGDALE**



0247FWRL





WEIGHT: 7291 LENGTH: 31'11" © 280FWRK



WEIGHT: 7842 0320FWFB

Springdale Fifth Wheel Specifications

| Fifth Wheel | 247FWRL | 253FWRE | 280FWRK | 320FWFB |
|-------------------|---------|---------|---------|---------|
| Shipping Weight | 6439 | 806.5 | 7291 | 7842 |
| Carrying Capacity | 1681 | 1895 | 2869 | 2723 |
| Hitch Weight | 1120 | 1160 | 1360 | 1765 |
| Exterior Length* | 27"8" | 31"11" | 31'11" | 34"5" |
| Ext Height | 12'3" | 11'10" | 11"11" | 11"11" |
| Fresh Water | 55 | 55 | 55 | 55 |
| Waste Water | 42 | 42 | 42 | 42 |
| Grey Water | 74 | 74 | 74 | 74 |
| LPG Capacity | 60 | 60 | 60 | 60 |

Keystone R\ Company

CONSTRUCTION

- · 2 30# LP Bottles w/auto change over (with cover TT)
- Stabilizer Jacks (2)
- Electric Front Landing Gear
- Fiberglass Exterior
- Spread Axle
- E-Z Open Entry Step
- Radial Tires
- 13.5K Ducted A/C
- Tub Surround
- 2x3 Floor Construction 12" OC
- with 5/8ths Decking 16" on Center Side Walls
- 16" on Center Raised Roof
- Truss System
- R-7 Insulation-Floor, Roof, Walls
- Tinted Safety Glass

ENTERTAINMENT

- 2 Exterior Speakers
- 4 Interior Speakers
- AM/FM/CD/DVD MP3 Player
- Cable and Satellite Prep
- 29" HD TV

KITCHEN

- Wallpaper Border
- High Impact Acrylic Sink
- Steel Ball Bearing Drawer Guides
- Residential Lighting in Slide
- Spice Rack below sink
- 22" Oven with 3 Burner Cooktop

Springdale Fifth Wheel Popular Options

Tri-Fold Sofa

Go RVing.

- 15K BTU A/C• Spare Tire Free Standing Table w/Chairs
 Spare Tire
- Aluminum Rims

BUY LOCALLY PURCHASING YOUR RV LOCALLY

It's up to you where you purchase your new Springdale, but may we suggest your local dealer? Not only does it help your local economy and provide jobs, but it will also give you an opportunity to develop a service relationship with someone that will come to know you and your coach. Congratulations on finding the best built, best equipped and best value in the industry. Happy travels!

Your Local Dealer is:

Standards & Options

- 6 cu. ft. 110V LP Fridge
- Microwave
- Do More Dinette Table
- Plantation Blinds in Galley Area

Vented Range Hood w/Light

- Sink Cover
- Outside Shower
- Fabric Pleated Night Shades in Living Area

BED BATH & MORE

- Skylight Over Tub/Shower
- Forced Air DSI Furnace w/Thermostat
- 6 Gal. Gas/Electric DSI Water Heater
- 55 amp Converter
- Water Heater Bypass
- Jack Knife Sofa Bed
- Porcelain Foot Flush Toilet
- Black Tank Flush
- Electric Awning
- Aluminum Rims

SAFETY

- Fire Extinguisher
- Smoke Detector
- LP Detector
- CO Detector
- Safety Chains
- Emergency Brake-a-way switch

WWW.KEYSTONERV.COM | 574.535.2100 | 2642 HACKBERRY DRIVE | P.O. BOX 2000 | GOSHEN, IN 46527

kevstonerv.com/springdale