

# BUILT FOR FAMILY-SIZED COECULATED STATE ST



On the cover: The 1986 brochure artwork, illustrated by Tim MacDonald, was part of a successful ad campaign. These illustrations inspired the 2015 Jayco brochure covers, which are live re-creations of Tim's artwork.

For 45 years, Jayco has helped create generations of family fun, and over the course of that time, fun still looks remarkably the same. From campfires to fishing, from relaxing to eating, fun has the same feel generations later—and all with a Jayco RV nearby. Today, we're the largest family-owned RV manufacturer in the world, and our promise is to continually strive to build family-friendly products that will outlast just about everything but your memories. Join us in our generations of family fun.



Scan this QR code to watch how Jayco delivers Generations of Family Fun or visit www.GenerationsOfFamilyFun.com.

Every family defines fun a little differently, but thanks to our robust 2015 Eagle lineup, it's easier than ever to find the perfect family getaway. Introducing the Eagle family:



### **Eagle Travel Trailers**

Jayco's top-of-the-line travel trailer - PAGE 4



WEIGHT

33' 11"- 39' 3" 6,605-8,710 lbs.

SLEEPS 3-12



#### Eagle HT

Our lightest fifth wheel yet - PAGE 8



TRAVEL LENGTH WEIGHT

25' 5"- 33' 9" 6,220-8,300 lbs.

SLEEPS 3-10



## **Eagle Touring Edition**

Tour in affordable comfort - PAGE 10



WEIGHT

31'- 33' 11" 7,985-9,145 lbs.

SLEEPS 4-8



## Eagle Fifth Wheels

A family-favorite fifth wheel - PAGE 14



TRAVEL LENGTH WEIGHT

33' 3"- 37' 1" 8,650-10,305 lbs.

34' 3"- 42' 4"

SLEEPS

3-10



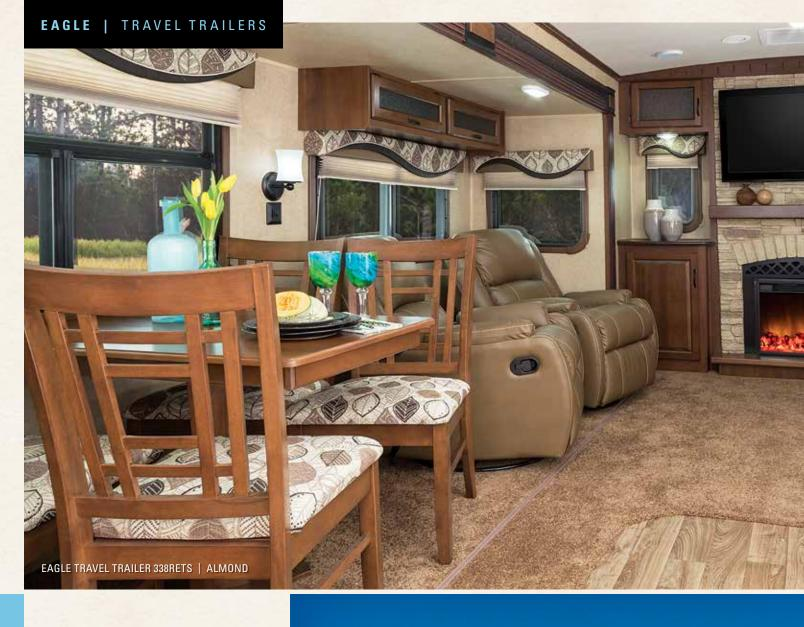
#### **Eagle Premier**

Jayco's luxury fifth wheel — PAGE 18



TRAVEL LENGTH WEIGHT

10,510-13,005 lbs. SLEEPS 3-11



# Eagle

**Travel Trailers** 

The 2015 Jayco Eagle travel trailer delivers top-of-the-line comfort in this family-friendly lineup. Brimming with a list of premium standard features, like Heritage Series furniture, room-brightening skylights and a spacious 8 cu. ft. refrigerator, Eagle will put the word *treat* into your next family retreat.










# **PREMIUM STANDARDS**

You won't find other travel trailers loaded with so many premium standard features, like LED lighting, a kitchen skylight, dark-tinted frameless windows, residential Shaw carpeting and a command center.

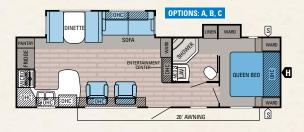






#### EAGLETRAVELTRAILER | 284BHBE

Ext. Length: 33' 11" Ext. Height: 137" Unloaded Wt. (lbs.): 6,605 Sleeps: 8-10



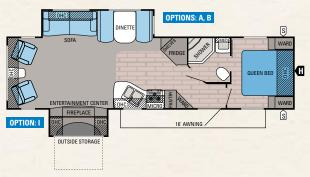
#### EAGLETRAVELTRAILER | 306RKDS

Ext. Length: 34' 5" Ext. Height: 138" Unloaded Wt. (lbs.): 7,095 Sleeps: 3-6



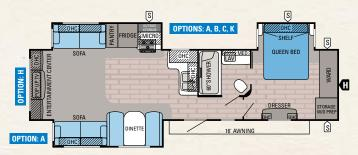
#### EAGLETRAVELTRAILER | 314TSBH

Ext. Length: 37' 10" Ext. Height: 137" Unloaded Wt. (lbs.): 7,945 Sleeps: 9-12



#### EAGLETRAVELTRAILER | 321RLDS

Ext. Length: 35' 11" Ext. Height: 139" Unloaded Wt. (lbs.): 7,475 Sleeps: 3-6



#### EAGLETRAVELTRAILER | 338RETS

Ext. Length: 39' 3" Ext. Height: 138" Unloaded Wt. (lbs.): 8,710 Sleeps: 3-8



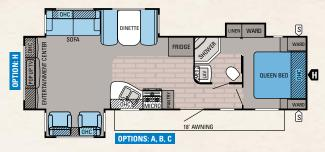
#### EAGLETRAVELTRAILER | 294QBOK

Ext. Length: 34' 9" Ext. Height: 138" Unloaded Wt. (lbs.): 6,985 Sleeps: 7-9



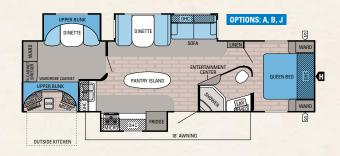
#### EAGLETRAVELTRAILER | 314BHDS

Ext. Length: 37' 3" Ext. Height: 137" Unloaded Wt. (lbs.): 7,710 Sleeps: 8-10



#### EAGLETRAVELTRAILER | 318RETS

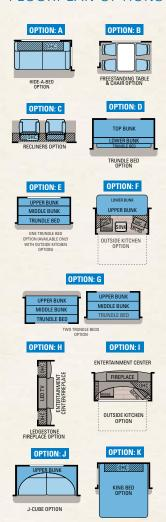
Ext. Length: 35' 3" Ext. Height: 136" Unloaded Wt. (lbs.): 7,275 Sleeps: 3-6



#### EAGLETRAVELTRAILER | 324BHTS

Ext. Length: 37' 2" Ext. Height: 138" Unloaded Wt. (lbs.): 8,240 Sleeps: 6-10

#### FLOORPLAN OPTIONS



#### STANDARD EXTERIOR EQUIPMENT

Deluxe Graphics Package with Russet Brown Glazed accent cap/skirting High-gloss, Ivory fiberglass shell

TuffShell vacuum-bonded laminated sidewalls, slideout walls and rear wall Fully enclosed and heated underbelly

80-plus gal. fresh water tank

Magnum Truss Roof System with one-piece DiFlex II material

Climate Shield (see package details)

I-Class cambered structural steel I-beams

Radial tires

Aluminum rims

E-Z Lube axles

Nev-R-Adjust brakes

MOR/ryde CRE 3000 suspension system

Completely enclosed and protected slide mechanisms

30" x 72" main entrance door

Extendable main entrance grab handle

Oversized entry step with safety light

Exterior marine-grade speakers (2)

Frameless, G20 dark-tinted, safety-glass windows

Pass-thru basement storage with slam latches and light Electric patio awning with LED lights

Outside kitchen (294QBOK, 314BHDS and 324BHTS)

Dual battery capacity

30-amp power service

Black tank flush

Cable/satellite prep

Digital TV antenna

Under-mounted spare tire

Frame fully prepped for bike rack/cargo tray

#### STANDARD INTERIOR EQUIPMENT

Raised-panel cabinetry with lumbercore, screwed construction Steel ball bearing drawer guides, 75-lb. capacity, full extension

Large, split kitchen sink with (2) cutting board covers

18-gal./hr. quick recovery gas/electric DSI water heater (6 gal.)

8 cu. ft. refrigerator

LED interior lights throughout

Command center for switches, includes 12V cell phone charger

Arched 84" ceiling with decorative transitions

Closeable and directional air conditioner vents

Residential window casing in living areas

Sofa pillows

Hardwood ceiling mantle with LED lighting and skylight

in kitchen and dinette

Pleated night shades

Glass shower enclosure

Porcelain bath stool with foot flush

Pillowtop Denver Mattress with quilted bedspread

300-lb. bunk bed capacity (600-lb. 284BHBE)

#### CUSTOMER VALUE PACKAGE (MANDATORY)

Outside shower

13,500-BTU air conditioner with Chillgrille feature

Cap-integrated 30-lb. propane bottles with auto regulator

Microwave

Oven

Water heater bypass

Bathroom fan

Bath skylight

Tile-look tub/shower surround

#### PREMIER PACKAGE

Gel-coat sidewalls

Key fob remote for slideouts, awnings, patio lights and jacks

Raised-panel cabinetry with lumbercore, screwed-style construction

Large bath power vent

#### **TECH PACKAGE**

Multi-media premium sound system with AM/FM/CD/DVD player and MP3 input jack (n/a on 338RETS or 318RETS with Ledgestone fireplace option; forced option on 321RLDS)

32" HDTV

#### OPTIONS

Thermal-pane, tinted, safety-glass windows

Electric tongue jack

Electric stabilizer jacks

Outside kitchen (314TSBH and 321RLDS)

Bumper-mounted grill

Bike rack/cargo tray

15,000-BTU air conditioner

2nd air conditioner in bedroom (13,500-BTU)

50-amp service with 2nd air conditioner prep (standard 338RETS, 321RLDS)

Solid-surface kitchen countertops with undermount sink and covers

Free-standing table and chairs (select models)

Linoleum in living area (306RKDS, 318RETS, 321RLDS and 338RETS)

Ledgestone fireplace with 40" HDTV (318RETS and 338RETS)

Recliners in lieu of swivel chairs (306RKDS, 318RETS and 321RLDS)

Recliners in lieu of door-side sofa (338RETS)

Hide-a-bed sofa with tri-fold Denver Mattress

Door-side hide-a-bed sofa with tri-fold Denver Mattress (338RETS)

King-sized bed (338RETS)

Trundle bed in lieu of J-Cube (314BHDS and 314TSBH)

J-Cube futon with folding bunk (324BHTS)

## **SPECIFICATIONS**

MODELS	DIMENSION	S			WEIGHTS (LBS.)		TANKS (GALS.)				
FLOORPLAN	EXTERIOR TRAVEL EXTERIOR EXT. HEIGHT INTERIOR LENGTH WIDTH (WITH A/C) HEIGHT		UNLOADED VEHICLE WEIGHT*	DRY HITCH WEIGHT	CARGO CARRYING CAPACITY	FRESH (INCLUDES WATER HEATER)	GRAY	BLACK			
284BHBE	33' 11"	96"	137"	84"	6,605	630	9,250	2,645	82	32.5	32.5
294QB0K	34' 9"	96"	138"	84"	6,985	760	9,500	2,515	82	40.5	32.5
306RKDS	34' 5"	96"	138"	84"	7,095	1,025	9,750	2,655	82	65	32.5
314BHDS	37' 3"	96"	137"	84"	7,710	920	9,975	2,265	82	40.5	32.5
314TSBH	37' 10"	96"	137"	84"	7,945	860	10,750	2,805	82	40.5	32.5
318RETS	35' 3"	96"	136"	84"	7,275	815	9,975	2,700	82	32.5	32.5
321RLDS	35' 11"	96"	139"	84"	7,475	1,035	10,250	2,775	86	32.5	32.5
324BHTS	37' 2"	96"	138"	84"	8,240	940	10,950	2,710	86	65	32.5
338RETS	39' 3"	96"	138"	85"	8,710	1,140	10,950	2,240	84	65	32.5

<sup>\*</sup>The weights of certain options and/or option packages are not included in the UVW listed in the specification charts.

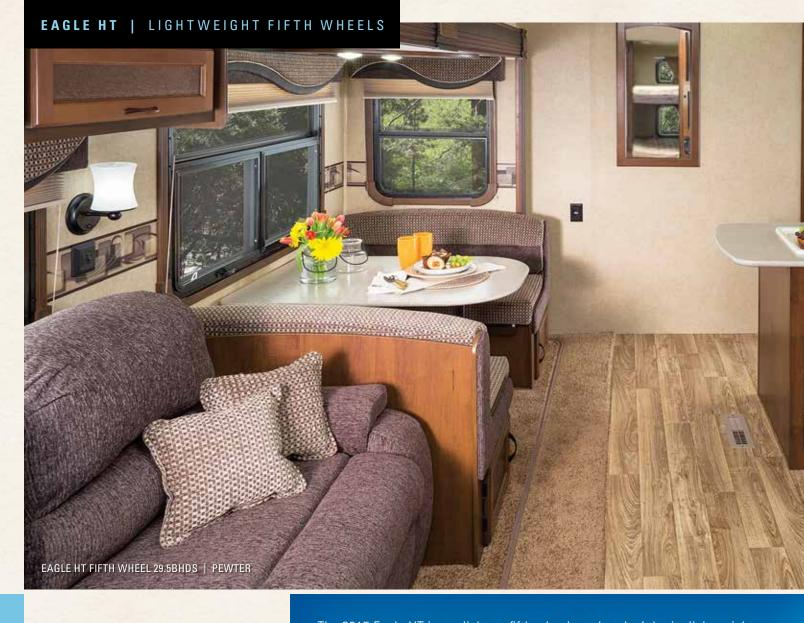
Unloaded Vehicle Weight (UVW): Sometimes referred to as "Dry Weight," UVW means the typical weight of this trailer as built at the factory. The UVW, as used in product literature and other promotional materials, does not include cargo, fresh water, propane, options or dealer-installed accessories.

Gross Vehicle Weight Rating (GVWR): GVWR means the maximum permissible weight of the trailer, including the UVW plus passengers, personal items, all cargo, fluids, options, and dealer-installed accessories. The GVWR is equal to or greater than the sum of the UVW and the CCC.

Cargo Carrying Capacity (CCC): CCC means the maximum weight of all passengers, personal items, food, fresh water, propane, tools, other cargo and dealer-installed accessories that can be carried by the trailer. CCC is equal to or less than GVWR minus UVW. The addition of options will decrease the CCC.

Hitch Weight (HW): The hitch weight, as used in product literature and other promotional materials, does not include cargo, fresh water, propane gas, options or dealerinstalled accessories. The addition of these types of items will either add to or subtract from the stated hitch weight.

It is important for your safety and enjoyment that your tow vehicle be adequately sized and equipped to tow and handle the GVWR of the RV you select. Review weights and rating of your tow vehicle and consult a competent advisor for questions or advice. Whether you are new to RVing or a veteran, get a feel for the performance of your tow vehicle before heading out on the roadways. When you tow an RV, you must drive differently than when you drive a single vehicle. Practice hooking up, driving, backing up and braking in a safe environment or seek out professional instruction. Jayco affixes a weight label to each RV which lists weight information for that vehicle. See specifications chart above.



# **Eagle HT**

**Lightweight Fifth Wheels** 

The 2015 Eagle HT is our lightest fifth wheel yet, but don't let its lightweight label fool you. This spacious model is loaded with conveniences that make it just as fun to camp in as it is to tow. From full-featured kitchens — inside and out — to a myriad of sleeping arrangements, including Denver Mattress bunk beds, Eagle HT packs lightweight fun.

## YOUR TRUCK HAS MET ITS LIGHTWEIGHT MATCH

MAKE	MODEL	ENGINE	CAB/BED	AXLE RATIO / EQUIPMENT
Chevrolet	Silverado 1500 2WD	6.2L V-8	Extended/Standard	3.73:1, Towing Package
Dodge	Ram 1500 2WD	5.7L V-8	Regular/Short	3.73:1, 5-speed AT
Ford	F-150 2WD	5.0L V-8	Regular/Long	3.73:1
GMC	Sierra 1500 2WD	6.2L V-8	Extended/Standard	3.73:1, Towing Package
Nissan	Titan 2WD	5.6L V-8	King/Short	Premium Utility Package
Toyota	Tundra 2WD	5.7L V-8	Regular/Long	Towing Package

<sup>&</sup>quot;It is important for your safety and enjoyment that your tow vehicle be adequately sized and equipped to tow and handle the GVWR of the RV you select. Review weights and rating of your tow vehicle and consult a competent advisor for questions or advice.









#### STANDARD EXTERIOR EQUIPMENT

Deluxe Graphics Package with Russet Brown front cap and radius skirt

lvory high-gloss, gel-coated fiberglass sidewalls

TuffShell vacuum-bonded laminated sidewalls, slideout walls and rear wall

I-Class cambered structural steel I-beams

Fully enclosed and heated underbelly

Magnum Truss Roof System with one-piece DiFlex II material

Climate Shield (see package details)

Radial tires

E-Z Lube axles

Nev-R-Adjust brakes

Completely enclosed and protected slideout mechanisms

30" x 72" main entrance door with oversized entry step with safety light

Extendable grab handle at main entry

Exterior marine-grade speakers (2)

Large pass-thru basement storage (n/a 23.5RBS)

Slam latches on all pass-through compartment doors

Maxi Stor storage (27.5BHS)

Large patio scare light

Frameless, G20 dark-tinted, safety-glass windows

Black tank flush

Outside shower

Cable/satellite prep and digital TV antenna

30-amp power service

Battery disconnect switch

Rear hitch prep with wiring

Stabilizer jacks (2)

#### STANDARD INTERIOR EQUIPMENT

Hardwood cabinetry with lumbercore, screwed-stile construction

Steel ball bearing drawer guides, 75-lb. capacity, full extension

Oversized pots and pans drawers (select models)

Full-height kitchen cabinetry

Large, split kitchen sink with pull-out style kitchen faucet

Kitchen countertop extension (select models)

6 cu. ft. Norcold refrigerator with adjustable temperature

18-gal./hr. quick recovery gas/electric DSI water heater (6 gal.)

Key fob remote for slideouts, awning, patio light and jacks

Command center for switches with 12V cell phone charger

Hardwood ceiling mantle with LED lighting and skylight in kitchen and dinette (kitchen skylight n/a in 23.5RBS)

LED lighting throughout

Heritage Series hide-a-bed sofa with tri-fold Denver Mattress

Sofa pillows

32" LED HDTV (26" in 23.5RBS)

Residential window casing in living areas

Pleated night shades

Private bath with porcelain bath stool and foot flush

Glass shower enclosure (n/a 23.5RBS)

60" x 80" pillowtop Denver Mattress

300-lb. rated bunk bed capacity (select models) (600 lbs. on 29.5BHDS)

#### CUSTOMER VALUE PACKAGE (MANDATORY)

Electric patio awning with LED lights

Aluminum rims

Under-mounted spare tire

Dual 30-lb. propane gas bottles with auto regulator

13,500-BTU air conditioner with Chillgrille and closeable, directional A/C vents

Water heater bypass

Microwave oven

Kitchen sink cutting board covers (2)

Multi-media premium sound system with AM/FM, CD/DVD and MP3 input jack

Bath skyligh

Tile look tub/shower surround

Quilted bedspread

Dual shirt closets in main bedroom

#### OPTIONS

MOR/ryde pin box

Electric rear stabilizer jacks

Bolt-on rear hitch

Rear bumper-mounted grill

Thermal-pane, tinted, safety-glass windows

15,000-BTU air conditioner

Free-standing table and 4 chairs (select models)

Living area linoleum (select models)

Recliner rocker(s) in lieu of swivel rocker(s) (26.5RKS, 26.5RLS and 27.5RLTS)

Electric fireplace (28.5RSTS)



# Eagle Touring Edition

The 2015 Eagle Touring Edition has so many residential touches you might forget you left home in a fifth wheel. This affordable fifth wheel boasts Shaw carpet, a top-selling brand in residential homes, along with durable Diamondflor vinyl flooring. Stunning Amish-crafted cabinetry, standard skylights and spacious slideouts will complete your comfortable tour.









#### STANDARD EXTERIOR EQUIPMENT

Deluxe Graphics Package with Russet Brown Glazed accent cap and skirting

lvory high-gloss, gel-coated fiberglass sidewalls

TuffShell vacuum-bonded laminated sidewalls, slideout walls and rear wall

Fully enclosed and heated underbelly

Magnum Truss Roof System with one-piece DiFlex II material

Climate Shield (see package details)

I-Class cambered structural steel I-beams

E-Z Lube axles

Nev-R-Adjust brakes MOR/ryde CRE 3000 suspension system

30" x 72" main entrance door

Frameless, G20 dark-tinted, safety-glass windows

Drop-frame, pass-thru storage

Cable TV and outlet in basement

Electric patio awning with LED lights

Exterior marine-grade speakers (2)

Outside kitchen (28.5BHDS and 31.5BHTS)

Dual 30-lb. propane gas bottles with auto regulator

Enclosed and heated Uni-Dock utility center

Black tank flush

Oversized fresh water system and holding tanks

50-amp service

Cable/satellite prep

Bedroom air conditioner prep

Electric, wide-stance rear stabilizer jacks

#### STANDARD INTERIOR EQUIPMENT

Raised-panel cabinetry with lumbercore, screwed construction

Steel ball bearing drawer guides, 75-lb. capacity, full extension

20-gal./hr. quick recovery gas/electric DSI water heater (10 gal.)

8 cu. ft. refrigerator

Oversized 21" oven

Command center for switches includes 12V cell phone charger

32" HDTV

Key fob remote for slideouts, awning, patio light and jacks

Hardwood ceiling mantle with LED lighting and skylight in kitchen and dinette LED interior lights throughout

Closeable and directional air conditioner vents

Residential window casing in living areas

Hide-a-bed sofa with tri-fold Denver Mattress

Sofa pillows

Porcelain bath stool with foot flush

60" x 80" pillowtop Denver Mattress with quilted bedspread

300-lb. bunk bed capacity

#### **CUSTOMER VALUE PACKAGE (MANDATORY)**

Outside shower

13,500-BTU air conditioner with Chillgrille feature

Outside speakers (2)

Roof ladder

Security light

Spare tire with carrier

Multi-media premium sound system with AM/FM/CD/DVD and MP3 input ja

3-burner range with oven

Microwave

Water heater bypass

Black tank flush

Tile-look tub/shower surround

#### **OPTIONS**

Keyless main entrance door

Thermal-pane, tinted, safety-glass windows

MOR/ryde pin box

Outside grill (standard 28.5BHDS and 31.5BHTS)

Bolt-on rear hitch

15,000-BTU air conditioner

Solid-surface kitchen countertops with undermount sink/covers

Free-standing table and chairs (standard on 28.5RLTS and n/a 31.5BHTS)

Linoleum in living area (28.5RLTS and 29.5RLDS)

J-Cube in lieu of bunk room dinette (31.5BHTS)

Recliners in lieu of swivel chairs (select models)

2nd air conditioner in bedroom, 13,500-BTU ducted

### **EAGLE HT FLOORPLANS**



#### EAGLE HT FIFTH WHEEL | 23.5RBS

Ext. Length: 25' 5" Ext. Height: 141" Unloaded Wt. (lbs.): 6,220 Sleeps: 4-6



#### EAGLE HT FIFTH WHEEL | 26.5RLS

Ext. Length: 29' Ext. Height: 147" Unloaded Wt. (lbs.): 7,170 Sleeps: 5



#### EAGLE HT FIFTH WHEEL | 27.5RLTS

Ext. Length: 30' Ext. Height: 141" Unloaded Wt. (lbs.): 7,625 Sleeps: 3



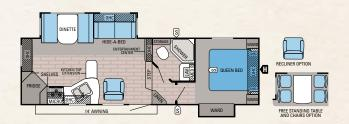
#### EAGLE HT FIFTH WHEEL | 29.5BHDS

Ext. Length: 33' 9" Ext. Height: 148" Unloaded Wt. (lbs.): 8,300 Sleeps: 8-10

# **EAGLE HT SPECIFICATIONS**



#### \*Distance from the pin box to the bumper; total exterior length may be longer. \*\*The weights of certain options and/or option packages are not included in the UWW listed in the specification charts.



#### EAGLE HT FIFTH WHEEL | 26.5RKS

Ext. Length: 29' 4" Ext. Height: 145" Unloaded Wt. (lbs.): 7,040 Sleeps: 6



#### EAGLE HT FIFTH WHEEL | 27.5BHS

Ext. Length: 30' 11" Ext. Height: 147" Unloaded Wt. (lbs.): 7,195 Sleeps: 8



#### EAGLE HT FIFTH WHEEL | 28.5RSTS

Ext. Length: 32' 5" Ext. Height: 144" Unloaded Wt. (lbs.): 8,110 Sleeps: 3-4

## **EAGLE TOURING EDITION FLOORPLANS**



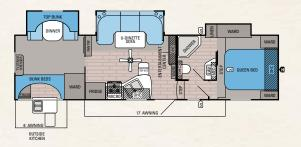
#### **EAGLETOURING EDITION | 28.5BHDS**

Ext. Length: 31' 1" Ext. Height: 143" Unloaded Wt. (lbs.): 8,180 Sleeps: 6-8



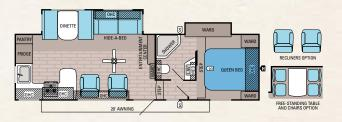
#### **EAGLETOURING EDITION | 28.5RLTS**

Ext. Length: 31' 5" Ext. Height: 142" Unloaded Wt. (lbs.): 8,290 Sleeps: 4-6



#### **EAGLETOURING EDITION | 31.5BHTS**

Ext. Length: 33' 11" Ext. Height: 146" Unloaded Wt. (lbs.): 9,145 Sleeps: 6-7



#### EAGLETOURING EDITION | 28.5RKDS

Ext. Length: 31' Ext. Height: 145" Unloaded Wt. (lbs.): 8,010 Sleeps: 4-6



#### EAGLETOURING EDITION | 29.5RLDS

Ext. Length: 31' 8" Ext. Height: 142" Unloaded Wt. (lbs.): 7,985 Sleeps: 4-6

S STORAGE

H TRAILER HITCH

LAV BATHROOM SINK

MICRO MICROWAVE
OHC OVERHEAD CABINETS
FRIDGE REFRIGERATOR
WARD WARDROBE

## **EAGLE TOURING EDITION SPECIFICATIONS**

I	MODELS	DIMENSIO	NS				WEIGHTS (LBS.)	TANKS (GALS.)					
FL	.00RPLAN	EXTERIOR TRAVEL LENGTH*	EXTERIOR WIDTH	EXT. HEIGHT (WITH A/C)	EXT. HEIGHT (WITH OPT. BEDROOM A/C)	INTERIOR HEIGHT	UNLOADED VEHICLE WEIGHT**	DRY HITCH WEIGHT	GROSS VEHICLE WEIGHT RATING	CARGO CARRYING CAPACITY	FRESH (INCLUDES WATER HEATER)	GRAY	BLACK
28	8.5BHDS	31' 1"	96"	143"	146"	73"	8,180	1,635	9,950	1,770	73	62	31
28	8.5RKDS	31'	96"	145"	145"	72"	8,010	1,710	10,500	2,490	73	62	31
2	8.5RLTS	31' 5"	96"	142"	146"	73"	8,290	1,825	10,500	2,210	73	29	29
2	9.5RLDS	31' 8"	96"	142"	146"	73"	7,985	1,795	9,950	1,965	73	62	31
3	1.5BHTS	33' 11"	96"	146"	146"	72"	9,145	1,810	11,250	2,105	73	62	31

\*Distance from the pin box to the bumper; total exterior length may be longer. \*\*The weights of certain options and/or option packages are not included in the UVW listed in the specification charts.

Unloaded Vehicle Weight (UVW): Sometimes referred to as "Dry Weight," UVW means the typical weight of this trailer as built at the factory. The UVW, as used in product literature and other promotional materials, does not include cargo, fresh water, propane, options or dealer-installed accessories.

Gross Vehicle Weight Rating (GVWR): GVWR means the maximum permissible weight of the trailer, including the UVW plus passengers, personal items, all cargo, fluids, options, and dealer-installed accessories. The GVWR is equal to or greater than the sum of the UVW and the CCC.

Cargo Carrying Capacity (CCC): CCC means the maximum weight of all passengers, personal items, food, fresh water, propane, tools, other cargo and dealer-installed accessories that can be carried by the trailer. CCC is equal to or less than GWWR minus UWW. The addition of options will decrease the CCC.

Hitch Weight (HW): The hitch weight, as used in product literature and other promotional materials, does not include cargo, fresh water, propane gas, options or dealer-installed accessories. The addition of these types of items will either add to or subtract from the stated hitch weight.

It is important for your safety and enjoyment that your tow vehicle be adequately sized and equipped to tow and handle the GVWR of the RV you select. Review weights and rating of your tow vehicle and consult a competent advisor for questions or advice. Whether you are new to RVing or a veteran, get a feel for the performance of your tow vehicle before heading out on the roadways. When you tow an RV, you must drive differently than when you drive a single vehicle. Practice hooking up, driving, backing up and braking in a safe environment or seed out professional instruction. Jayco affixes a weight label to each RV which lists weight information for that vehicle. See specifications chart above and left.



# Eagle Fifth Wheels

The 2015 Eagle fifth wheel gives you countless reasons to love camping, starting with the newest touches we've added to this popular lineup. Boasting L-shaped sofas, functional kitchens, kid-favorite bunk rooms and a private bedroom with Denver Mattress, you're certain to find a perfect getaway.







EAGLE FIFTH WHEEL 33.5RETS | ALMOND



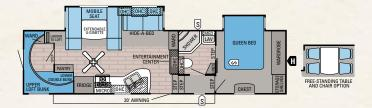


# **OUR NEWEST TOUCHES**

This 2015 lineup delivers stylish functionality with solid-surface countertops, skylights and LED lighting throughout.

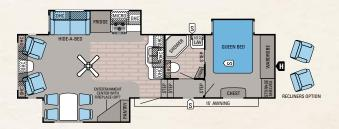


## EAGLE FIFTH WHEEL FLOORPLANS



#### EAGLE FIFTH WHEEL | 30.5BHLT

Ext. Length: 33' 10" Ext. Height: 156" Unloaded Wt. (lbs.): 9,170 Sleeps: 9



#### EAGLE FIFTH WHEEL | 31.5RLTS

Ext. Length: 33' 3" Ext. Height: 150" Unloaded Wt. (lbs.): 9,325 Sleeps: 4



#### EAGLE FIFTH WHEEL | 33.5RKTS

Ext. Length: 35' 5" Ext. Height: 161" Unloaded Wt. (lbs.): 9,980 Sleeps: 3-4



#### EAGLE FIFTH WHEEL | 31.5FBHS

Ext. Length: 33' 5" Ext. Height: 156" Unloaded Wt. (lbs.): 8,650 Sleeps: 10



#### EAGLE FIFTH WHEEL | 33.5RETS

Ext. Length: 35' 5" Ext. Height: 160" Unloaded Wt. (lbs.): 9,805 Sleeps: 3-4



#### EAGLE FIFTH WHEEL | 34.5BHTS

Ext. Length: 37' 1" Ext. Height: 149" Unloaded Wt. (lbs.): 10,305 Sleeps: 6-9

# **EAGLE FIFTH WHEEL SPECIFICATIONS**

MODELS	DIMENSIO	NS				WEIGHTS (I	LBS.)	TANKS (GALS.)				
FLOORPLAN	EXTERIOR TRAVEL LENGTH*	EXTERIOR WIDTH	EXT. HEIGHT (WITH A/C)	EXT. HEIGHT (WITH OPT. BEDROOM A/C)	INTERIOR HEIGHT	UNLOADED VEHICLE WEIGHT**	DRY HITCH WEIGHT	GROSS VEHICLE WEIGHT RATING	CARGO CARRYING CAPACITY	FRESH (INCLUDES WATER HEATER)	GRAY	BLACK
30.5BHLT	33' 10"	96"	156"	158"	73"	9,170	1,710	11,700	2,530	96	65	32.5
31.5FBHS	33' 5"	96"	156"	158"	69"	8,650	1,685	11,200	2,550	85	65	32.5
31.5RLTS	33' 3"	96"	150"	158"	73"	9,325	1,975	11,900	2,575	86	65	32.5
33.5RETS	35' 5"	96"	160"	160"	76"	9,805	1,835	11,995	2,190	85	65	32.5
33.5RKTS	35' 5"	96"	161"	161"	76"	9,980	2,085	12,250	2,270	85	65	32.5
34.5BHTS	37' 1"	96"	149"	158"	73"	10,305	1,835	12,995	2,690	85	73	65

\*Distance from the pin box to the bumper; total exterior length may be longer. \*\*The weights of certain options and/or option packages are not included in the UVW listed in the specification charts

Unloaded Vehicle Weight (UVW): Sometimes referred to as "Dry Weight," UVW means the typical weight of this trailer as built at the factory. The UVW, as used in product literature and other promotional materials, does not include cargo, fresh water, propane, options or dealer-installed accessories.

**Gross Vehicle Weight Rating (GVWR):** GVWR means the maximum permissible weight of the trailer, including the UVW plus passengers, personal items, all cargo, fluids, options, and dealer-installed accessories. The GVWR is equal to or greater than the sum of the UVW and the CCC.

Cargo Carrying Capacity (CCC): CCC means the maximum weight of all passengers, personal items, food, fresh water, propane, tools, other cargo and dealer-installed accessories that can be carried by the trailer. CCC is equal to or less than GWMR minus UVW. The addition of options will decrease the CCC.

**Hitch Weight (HW):** The hitch weight, as used in product literature and other promotional materials, does not include cargo, fresh water, propane gas, options or dealer-installed accessories. The addition of these types of items will either add to or subtract from the stated hitch weight.

It is important for your safety and enjoyment that your tow vehicle be adequately sized and equipped to tow and handle the GVWR of the RV you select. Review weights and rating of your tow vehicle and consult a competent advisor for questions or advice. Whether you are new to RVing or a veteran, get a feel for the performance of your tow vehicle before heading out on the roadways. When you tow an RV, you must drive differently than when you drive a single vehicle. Practice hooking up, driving, backing up and braking in a safe environment or seek out professional instruction. Jayco affixes a weight label to each RV which lists weight information for that vehicle. See specifications chart above.



## FRAMELESS WINDOWS

For 2015, we introduced hassle-free standard frameless windows on all of our Eagle products, while all Jayco fifth wheels and travel trailers boast new residential window casings in the living areas.



## **RESIDENTIAL FEATURES**

Eagle is best known for its home-like features, and for 2015, we're packing in more comfort for the family, including residential-grade Shaw carpet, durable Diamondflor vinyl flooring and a comfortable Denver Mattress.

#### STANDARD EXTERIOR EQUIPMENT

Deluxe Graphics Package with Russet Brown Glazed accent cap and skirting

lvory high-gloss, gel-coated fiberglass sidewalls

TuffShell vacuum-bonded laminated sidewalls, slideout walls and rear wall

Fully enclosed and heated underbelly

Magnum Truss Roof System with one-piece DiFlex II material

Climate Shield (see package details)

I-Class cambered structural steel I-beams

E-Z Lube axles

Nev-R-Adjust brakes

MOR/ryde CRE 3000 suspension system

30" x 72" main entrance door

Frameless, G20 dark-tinted, safety-glass windows

Pass-thru storage (n/a 31.5FBHS)

Slam-latch baggage doors

Exterior marine-grade speakers (2)

Outside kitchen (34.5BHTS)

Dual 30-lb. propane gas bottles with auto regulator

Enclosed and heated Uni-Dock utility center

Black tank flush

85-plus gal. fresh water tanks

50-amp service

Cable/satellite prep

Bedroom air conditioner prep

Electric, wide-stance rear stabilizer jacks

Under-mounted spare tire

Frame fully prepped for bike rack/cargo tray (n/a 30.5BHLT)

#### STANDARD INTERIOR EQUIPMENT

Raised-panel cabinetry with lumbercore, screwed construction

Steel ball bearing drawer guides, 75-lb. capacity, full extension

20-gal./hr. quick recovery gas/electric DSI water heater (10 gal.)

8 cu. ft. refrigerator

Command center for switches includes 12V cell phone charger

Key fob remote for slideouts, awning, patio light and jacks

Residential window casing in living areas

Closeable and directional air conditioner vents

Hardwood ceiling mantle with LED lighting and skylight in kitchen and dinette

LED interior lights throughout

Hide-a-bed sofa with tri-fold Denver Mattress

Sofa pillows

Porcelain bath stool with foot flush

60" x 80" pillowtop Denver Mattress with quilted bedspread

300-lb. bunk bed capacity

#### **CUSTOMER VALUE PACKAGE (MANDATORY)**

16" radial tires with aluminum rims

Electric patio awning with LED lights Outside shower

13,500-BTU air conditioner with Chillgrille feature

32" HDTV

Multi-media premium sound system with AM/FM/CD/DVD and MP3 input jack

Microwave

Oversized 21" oven

Water heater bypass

Bath power vent

Tile-look tub/shower surround

Keyless main entrance door

Thermal-pane, tinted, safety-glass windows

MOR/ryde pin box

Bumper-mounted grill

Bike rack/cargo tray (n/a 30.5BHLT)

15,000-BTU air conditioner

Solid-surface kitchen countertops with undermount sink/covers

Free-standing table and chairs (standard 31.5RLTS, 33.5RETS and 33.5RKTS

Electric fireplace (31.5RLTS)

Ledgestone fireplace with 40" HDTV (33.5RETS)

Linoleum in living area (31.5RLTS and 33.5RETS)

Recliners in lieu of swivel chairs (select models) 2nd air conditioner in bedroom, 13,500-BTU ducted

Dinette with folding bunk in bunk room (34.5BHTS)



# Eagle Premier

Fifth Wheels

The name *Eagle Premier* says it all. This extraordinary fifth wheel delivers more premium upgrades than anything in its price range, making it the envy of the campground. Starting in the kitchen and moving into the bathroom, Premier flaunts stunning solid-surface countertops and Amish-crafted cabinetry. Outside, select model exterior kitchens boast a standard 32" LED television.











# **PREMIUM COMFORT**

The Eagle Premier wouldn't be premier without high-end comforts. From the new Heritage Series furniture line to the master suite's cedar-lined, walk-in closet, this fifth wheel has it all.





## EAGLE PREMIER FIFTH WHEEL FLOORPLANS



#### EAGLE PREMIER | 321RLTS

Ext. Length: 34' 3" Ext. Height: 159" Unloaded Weight (lbs.): 10,510 Sleeps: 4-6



#### EAGLE PREMIER | 331RKTS

Ext. Length: 36' 5" Ext. Height: 160" Unloaded Wt. (lbs.): 11,045 Sleeps: 3



#### EAGLE PREMIER | 351RLTS

Ext. Length: 37' 5" Ext. Height: 159" Unloaded Wt. (lbs.): 11,340 Sleeps: 4



#### EAGLE PREMIER | 361REQS

Ext. Length: **39' 1"** Ext. Height: **156"** Unloaded Weight (lbs.): **11,825** Sleeps: **4-6** 



#### EAGLE PREMIER | 375BHFS

Ext. Length: 41' 9" Ext. Height: 159" Unloaded Wt. (lbs.): 13,005 Sleeps: 8-11



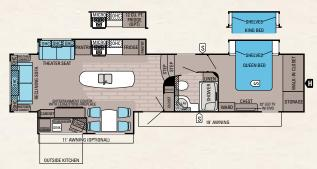
#### EAGLE PREMIER | 331RETS

Ext. Length: 36' 8" Ext. Height: 159" Unloaded Wt. (lbs.): 11,150 Sleeps: 3-4



#### EAGLE PREMIER | 351MKTS

Ext. Length: 38' 4" Ext. Height: 156" Unloaded Wt. (lbs.): 11,275 Sleeps: 4



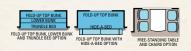
#### EAGLE PREMIER | 351RSTS

Ext. Length: 40' 9" Ext. Height: 158" Unloaded Weight (lbs.): 12,005 Sleeps: 3



#### EAGLE PREMIER | 371FLFS

Ext. Length: 42' 4" Ext. Height: 160" Unloaded Wt. (lbs.): 11,860 Sleeps: 4-5



#### STANDARD EXTERIOR EQUIPMENT

TuffShell vacuum-bonded laminated walls

Ultra high-gloss, Ivory gel-coat exterior

Aerodynamic front cap with LED lighting

One-piece seamless roof covering

Magnum Truss Roof System with one-piece DiFlex II material

Climate Shield (see package details)

10" I-Class cambered structural I-beams

Completely enclosed and protected slideout mechanisms

Frameless, dark-tinted, safety-glass windows

30" x 72" entry door with oversized window

Heavy-duty entrance step

Front awning arm convenience outlet

16" radial tires

Nev-R-Adjust brakes

E-Z Lube axles

MOR/ryde CRE 3000 suspension system

Wide-stance front landing gear

Exterior kitchen with 32" LED TV, sink,

refrigerator and microwave (351RSTS and 375BHFS)

Enclosed, protected basement drop frame

Stor-Galore pass-thru basement storage

with slam latches and strut assist

Cable TV and outlet in basement

Exterior marine-grade speakers (2)

Sliding propane tray with 30-lb. bottles

Dual battery compartment with disconnect

Heated, enclosed Uni-Dock utility center

50-amp power service with detachable cord

35,000-BTU furnace (minimum)

75-gal. fresh water tank

70-gal. gray tank capacity (minimum)

44-gal. black tank capacity (minimum)

Cable/satellite prep

Digital TV antenna

Electric rear stabilizer jacks

Under-mounted spare tire

Outside grill prep

Frame prepped for cargo accessory receiver

Roof ladder

#### STANDARD INTERIOR EQUIPMENT

Raised-panel cabinetry with lumbercore, screwed construction and hidden hinges

Steel ball bearing drawer guides, 75-lb. capacity, full extension

Hardwood slideout fascias

Large, split, undermount Stonecast kitchen sink with covers

Pull-out kitchen faucet

LG brand, high-gloss, solid-surface kitchen countertops

Water heater bypass

8 cu. ft. refrigerator with high-gloss front

Oversized 21" oven with 3-burner cooktop and range cover

Diamondflor deluxe linoleum flooring

Free-standing table and 4 chairs (optional 375BHFS)

90-amp power center with Charge Wizard

Backlit command center for switches with 12V cell phone charger

Floor-level convenience light switch for safe entry

Key fob remote for slideouts, natio awning, nower jacks.

(n/a with levelers) and patio light

Ceiling fan

LED ceiling lights throughout

Decorative ceiling feature (select models)

Closeable and directional A/C vents

Prep for 2nd ducted A/C

42" LED HDTV

Recliner rockers (n/a 351RSTS and 371FLFS)

Hide-a-bed sofa with tri-fold Denver Mattress (n/a 371FLFS,

equipped with air mattress)

Pleated day/night shades (main living area)

6' 5" tall living area slideouts

One-piece fiberglass shower with glass doors (select models)

Porcelain bath stool with foot flush

Robe hooks in bath

Deluxe bedding package

Full-trunk, under-bed storage

Walk-in style front closet with dual hanging rods

Washer/dryer prep, accommodates stackable unit

Floor-to-ceiling bedroom dresser with 32" LED TV/DVD player

and opera-style window (n/a 371FLFS)

#### **CUSTOMER VALUE PACKAGE (MANDATORY)**

Aluminum rims

Extendable main entrance grab handle

Large patio scare lights (2)

Electric patio awning with LED lighting

30" over-the-range residential microwave

20-gal./hr. quick recovery gas/electric DSI water heater Canister style, in-line water purifier

15,000-BTU low-profile Whisper Quiet air conditioner

Arched interior ceiling

Multi-media premium sound system AM/FM/CD/DVD/MP3 player with toggle switch for outside speakers

Bath power vent

Bath skylight

Denver Mattress Advanced queen-sized

(60" x 80") pillowtop mattress

Under-bed floor safe

#### OPTIONS

Customer Value Package with heat pump

Slideout awnings

2nd electric power patio awning, mounted on slideout

(n/a 375BHFS and 371FLFS)

Keyless entry at main entrance

Thermal-pane, tinted, safety-glass windows

6-point auto leveling jacks

MOR/ryde pin box

Generator prep

5,500-watt gasoline generator (includes prep)

Power cord reel (manual)

Cargo accessory receiver

Outside grill

12 cu. ft. refrigerator

30" residential-grade convection microwave with oven

Kitchen power vent

Ledgestone fireplace (321RLTS, 331RETS, 351RLTS, 361REQS)

(standard on 351RSTS and 371FLFS)

Fireplace (n/a 351RSTS and 371FLFS)

Theater-seating sofa (33RKTS)

Free-standing table and 4 chairs (375BHFS)

Living area linoleum (n/a 371FLFS, 375BHFS)

King-sized mattress (n/a 321RLTS, 375BHFS)

2nd 13,500-BTU low-profile, ducted A/C Dyson cordless vacuum

Bunk beds with trundle bed on off-doorside (375BHFS)

Bunk bed with hide-a-bed on off-doorside (375BHFS)

# **FAGIF PREMIER FIFTH WHEFI SPECIFICATIONS**

	MODELS	DIMENSIO	NS				WEIGHTS (LBS	5.)	TANKS (GALS.)				
	FLOORPLAN	EXTERIOR TRAVEL LENGTH*	EXTERIOR WIDTH	EXT. HEIGHT (WITH A/C)	EXT. HEIGHT (WITH OPT. BEDROOM A/C)	INTERIOR HEIGHT	UNLOADED VEHICLE WEIGHT**	DRY HITCH WEIGHT	GROSS VEHICLE WEIGHT RATING	CARGO CARRYING CAPACITY	FRESH (INCLUDES WATER HEATER)	GRAY	BLACK
-	321RLTS	34' 3"	96"	159"	159"	81"	10,510	2,300	14,500	3,990	85	87	50
	331RETS	36' 8"	96"	159"	159"	81"	11,150	2,345	14,900	3,750	85	87	50
	331RKTS	36' 5"	96"	160"	160"	81"	11,045	2,250	14,995	3,950	85	87	50
	351MKTS	38' 4"	96"	156"	157"	77"	11,275	2,265	14,995	3,720	85	87	50
	351RLTS	37' 5"	96"	159"	159"	81"	11,340	2,340	14,995	3,655	85	85	50
	351RSTS	40' 9"	96"	158"	158"	81"	12,005	2,445	15,500	3,495	85	95	50
	361REQS	39' 1"	96"	156"	158"	81"	11,825	2,475	14,995	3,170	85	70	50
	371FLFS	42' 4"	96"	160"	160"	91"	11,860	2,455	15,975	4,115	85	70	44
	375BHFS	41' 9"	96"	159"	159"	80"	13,005	2,550	15,975	2,970	85	93	94

<sup>\*</sup>Distance from the pin box to the bumper; total exterior length may be longer. \*\*The weights of certain options and/or option packages are not included in the UVW listed above.

Unloaded Vehicle Weight (UVW): Sometimes referred to as "Dry Weight," UVW means the typical weight of this trailer as built at the factory. The UVW, as used in product literature and other promotional materials, does not include cargo, fresh water, propane, options or dealer-installed accessories.

Gross Vehicle Weight Rating (GVWR): GVWR means the maximum permissible weight of the trailer, including the UVW plus passengers, personal items, all cargo, fluids, options, and dealer-installed accessories. The GVWR is equal to or greater than the sum of the UVW and the CCC.

Cargo Carrying Capacity (CCC): CCC means the maximum weight of all passengers, personal items, food, fresh water, propane, tools, other cargo and dealer-installed accessories that can be carried by the trailer. CCC is equal to or less than GVWR minus UVW. The addition of options will decrease the CCC.

Hitch Weight (HW): The hitch weight, as used in product literature and other promotional materials, does not include cargo, fresh water, propane gas, options or dealer-installed accessories. The addition of these types of items will either add to or subtract from the stated hitch weight.

It is important for your safety and enjoyment that your tow vehicle be adequately sized and equipped to tow and handle the GVWR of the RV you select. Review weights and rating of your tow vehicle and consult a competent advisor for questions or advice. Whether you are new to RVing or a veteran, get a feel for the performance of your tow vehicle before heading out on the roadways. When you tow an RV, you must drive differently than when you drive a single vehicle. Practice hooking up, driving, backing up and braking in a safe environment or seek out professional instruction. Jayoo affixes a weight label to each RV which lists weight information for that vehicle. See specifications chart above.

# WE START WITH ONE OF THE INDUSTRY'S

Strongest foundations

4-6 ft.

**Full-width outriggers:** We build on full-width outriggers that are spaced 4-6 feet apart (vs. 8 ft.) to better support the weight of the wall.

I-Class cambered structural steel I-beams: Jayco uses a unique molded, one-piece design to prevent unit from twisting; competing three-piece I-beams can warp over time at the welded seams.

Jayco builds on custom-sized frames, designed specifically for each floorplan. Other manufacturers use stock frames, stretching and welding the frame to fit.



## - so that we can build the industry's most reliable RV



# **Extend your camping season**

with the Jayco Climate Shield — the ultimate in weather protection. Designed for efficient heating and cooling, Climate Shield protects against extreme heat and extreme freezing — even when temperatures hit a high of 100° F or a low of 0° F.

LIVING ROOM

OF 70°

© 69°

**KITCHEN** 

BATHROOM 710

71°

© 60°

**HOLDING TANK** 

JF \2000 \( \frac{1}{2} \)

71° 71° 71°

**BEDROOM** 









# **CLIMATESHIELD**

The Climate Shield features the following R-values.

#### **Most Eagle models**

(TT, HT, FW and Touring Edition)

#### VALUE UNIT AREA

R-5 All vertical walls

R-15 Behind front cap

R-27 Roof

R-29 Main floor

R-14 Slide floor

R-22 Bedroom floor

R-14 Inside open pin box

#### **Eagle Premier models**

#### VALUE UNIT AREA

R-7 All vertical walls

R-11 Behind front cap

R-30 Roof

R-22 Main floor

R-14 Slide floor

R-22 Bedroom floor

R-14 Inside open pin box

R-14 Enclosed drop-frame overhang

Eagle was tested in 0° F and 100° F weather over an extended period of time in a controlled environment and all functions of the coach were fully operational. Testing cannot account for natural elements, such as wind or moisture. In actual use, unit may not perform as well. In addition, outside components are subject to freezing and require steps to properly insulate. Jayco's warranty does not cover damage caused by freezing.

# 2" x 6"

Fifth wheel frame: The frame over the truck bed is built on a superior 2"x 6" tube perimeter structure to better support the bedroom sidewalls. Competing fifth wheels have a smaller frame; these manufacturers add a sidewall support seam to compensate for expansion joints.

# THE MAGNUM TRUSS ROOF SYSTEM **50 percent stronger**

In a side-by-side comparison test, Jayco's exclusive Magnum Truss Roof System withstood 4,500 lbs. — 50 percent more than other roofs. The difference?

- Jayco uses 4 1/2" crowned wood trusses, solid-wood studs and oversized nail plates to maximize the roof's load capacity. (Eagle Premier uses 5" arched, stamped steel.)
- Then, we screw down 3/8" roof decking at every seam, a process that is more durable than stapled construction.
- Finally, our one-piece, sidewall-wrapped DiFlex II material provides the ultimate in leak protection.

# WALL CONSTRUCTION vacuum-bonded walls

- Eagle features durable, vacuum-bonded, laminated sidewalls with smooth, high-gloss fiberglass exteriors that provide long-lasting appeal.
- Welded aluminum frames give Eagle a durable, lightweight structure.


# FIFTH WHEEL CONSTRUCTION

#### extra measures for extra warmth

- In the upper area of the fifth wheel floorplan, Jayco uses a double layer of fiberglass insulation behind the front cap, along with Flexfoil and fiberglass insulation in the floor, to provide extra warmth where it's needed most in the bedroom.
- Jayco's aerodynamic front cap is engineered to withstand the rigors of the road. Paint infused and gel coated, this fiberglass cap features more support with 1/4" plywood bracing, not typically found on other fifth wheels.

# EAGLE INTERIOR DÉCOR CHOICES

#### **ALMOND**



#### CHESTNUT



#### **BROWNSTONE**



#### **HAVANA**



#### RESIDENTIAL-GRADE SHAW CARPET





**Bumper-to-front limited warranty\*** 

# Jayco

Generations of family fun.

# FAMILY **FULT**starts with peace of mind

At Jayco, we build our RVs to handle every adventure, then we back our products with an industry-leading 2-year limited warranty. You won't find a better warranty in the business because the only strings we attach are those that deliver the ultimate in reliability. That's the Jayco difference. So go explore. We have the warranty that will follow you anywhere.

\*For a copy of our 2-year limited warranty with full terms and conditions, please contact your local Jayco dealer.

# FREE Roadside Assistance

Travel worry-free with Jayco's Customer First Roadside Assistance program, yours at no cost during the first year of ownership. This program is offered through Coach-Net, the country's largest RV emergency road service, and gives you immediate access to assistance.

# **CCO** advantage™

# Jayco's long-term commitment to generations of family fun



Scan this QR code with your smartphone to watch a video about our efforts and the impact we're making on our planet.

ecoadvantage.jayco.com

#### The fun starts with your local Jayco dealer

Your local dealer

From giving advice to selling and servicing products, we consider our loyal dealers the glue in our family bond. Establishing a solid relationship with your local Jayco dealer is a key component in the enjoyment of your new Jayco. By purchasing from a local dealer, you will have a convenient location for sales, parts and service support. We hope you consider them a part of your camping family.

#### **Follow Jayco**







Jayco, Inc., P.O. Box 460, Middlebury, IN 46540, www.jayco.com See dealer for further information and prices. All information in this brochure is the latest available at the time of publication approval. Jayco reserves the right to make changes and to discontinue models without notice or obligation. Photos in this brochure may show optional equipment and props for photography purposes. RVs built for sale in Canada may differ to conform to Canadian codes. ©2014 Jayco, Inc. 15-EAGL-PL 0414-100K Printed in U.S.A.