



16BHS

Find the outdoors in your new Wolf Pup. Wolf Pup offers easy to tow, easy to use floor plan options for your family. Our compact design allows for fuel efficient towing yet gives you plenty of space to enjoy a weekend in the great outdoors.







16FQ SAND The 16FQ floor plan offers a front queen bed and a large rear bath. With plenty of overhead storage and large rear storage pantry, this floor plan is perfect for the active couple on the go.







WOLF PUP

POPULAR FEATURES



- A Night Shades Available in Optional Limited Package
- B 2-Burner Cooktop
- C Deluxe High Gloss Seamless Countertops Available in Optional Limited Package
- D Dinette with Seamless Tabletop
- E Cabinets for Abundant Storage
- F Gas/Electric RV Refrigerator Available in Optional Limited Package
- G Wolf Pup's Friction Hinge Door Eliminates the Bothersome Door Latches Found on Other Brands. Available in Optional Limited Package
- H The Wolf Pup's Exterior Speakers and TV Bracket and Hook Ups Provide Excellent Sound Quality and a Place to Watch Your Favorite Movie or Show, Available in Optional Limited Package
- Pack and Play Storage for Bikes and Extra Coolers (Optional)
- J 14 inch Aluminum Radial Wheels Available in Optional Limited Package
- K Aerodynamic Front Cap for Improved Fuel Economy
- L 4 Stab Jacks for Stability When Parked, Available in Optional Limited Package

WOLF PUP STANDARDS & OPTIONS

STANDARD EQUIPMENT

14" Tires for Improved Towing in Place of 13"

26" Wide Door in Place of 22" Door

3.3 Bar and Grill Refrigerator

55 Amp Converter

6 Gallon Water Heater

Aerodynamic Radius Front Profile

Bathroom Fan

Carbon Monoxide Detector

Coachnet Roadside Assistance

Detachable Power Cord

Exit Windows

Exterior Recept

Fiberglass Entry Door

Fire Extinguisher

Foot Flush Toilet

Full Length Awning

GFI Protective Outlet

High Flow Water Pump

High Impact Front Metal IPO Corrugated Metal

High Output Cooktop

High Rise Faucet

Large Exterior Folding Assist Handle

LP Detector

Microwave

Monitor Panel

Nitro Filled Tires

One Piece Walkable Decked Roof

Outside Storage Door

Oversized Dinette with Removable Table

Porch Light

Range Hood (N/A 17RP)

Safety Glass Windows

Smoke Detector

Solar Prep and Wiring

TV Antenna with Hookup

ADVANTAGE PACKAGE

Aerodynamic Radius Front Profile High Impact Front Metal IPO Corrugated Metal 26 Inch Wide Door in Place of 22 Inch Door Coachnet Roadside Assistance Large Exterior Folding Assist Handle Exterior Recept Monitor Panel Outside Storage Door Porch Light

TV Antenna with Hookups Solar Prep with Wiring

CAMPING PACKAGE

Full Length Awning 6 Gallon DSI Water Heater

3.3 Bar and Grill Refrigerator

Foot Flush Toilet

Microwave

High Output Cooktop

Range Hood

High Rise Faucet

Oversized Dinette with Removable Table

One Piece. Walkable Decked Roof

Nitro Filled Tires

Fiberglass Entry Door

55 Amp Converter

High Flo Water Pump

Detachable Power Cord

Bathroom Fan

SAFETY PACKAGE

I P Detector

Carbon Monoxide Detector

Smoke Detector

Fire Extinguisher

Safety Glass Windows

GFI Protective Outlet

Exit Windows

OPTIONS

Backup Camera Gel Coat Sidewalls LED Pancake Lights

Medium LED TV

Screen Wall/Tent Wall (17RP only)

Security Camera at Entrance

Flip Down Travel Rack (N/A 17RP)

LIMITED

OPTIONAL WOLF PUP LIMITED PACKAGE

(See participating dealers for details)

High Gloss Seamless Countertop

Stabilizer Jacks

20 BTU Furnace

Stereo with Inside Outside Speakers

6 Gallon Gas/Elec DSI Water Heater

14" Aluminum Radial Wheels

Night Shades

Friction Hinge Door

13.5k Air Conditioner

RV Refrigerator in place of 3.3 Bar and

Grill Refer

Spare Tire

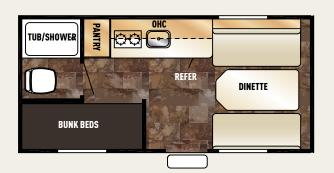
WEIGHTS & MEASURES

TRAVEL TRAILERS

	T16BH	T16BHS	T16FB	T16FQ	T17RP
DRY HITCH WEIGHT	335-LBS.	424-LBS.	303-LBS.	295-LBS.	350-LBS.
UNLOADED VEHICLE WEIGHT	2620-LBS.	2800-LBS.	2720-LBS.	2686-LBS.	3019-LBS.
AXLE WEIGHT	2285-LBS.	2376-LBS.	2465-LBS.	2488-LBS.	2650-LBS.
SHIP WEIGHT	2620-LBS.	2800-LBS.	2720-LBS.	2686-LBS.	3019-LBS.
GVWR W/BRAKES	3835-LBS	3924-LBS.	3803-LBS.	3698-LBS.	5430-LBS.
CARGO CARRYING CAPACITY	1196-LBS.	1105-LBS.	1064-LBS.	993-LBS.	2411-LBS.
EXTERIOR LENGTH	19'	21' 5"	19' 7"	21'-6"	20'-2"
EXTERIOR HEIGHT W/ AC	9'11"	9'11"	9'11"	9'11"	9'11"
EXTERIOR WIDTH	85"	85"	85"	85"	85"
BEDROOM INTERIOR HEIGHT	78"	78"	78"	78"	78"
FURNACE BTU	20,000	20,000	20,000	20,000	20,000
GREY CAPACITY	25-GAL.	25-GAL.	25-GAL.	25-GAL.	25-GAL.
BLACK CAPACITY	25-GAL	25-GAL	25-GAL	25-GAL	25-GAL
FRESH CAPACITY	32 GAL				
AWNING SIZE	10'	10'	10'	10'	10'

WOLF PUP FLOORPLANS

TRAVEL TRAILERS



16BH



16BHS



16FB



16FQ



17RP



EXPERIENCE THE FUN WITH WOLF PUP.





Forest River, Inc. encourages our customers to purchase their Forest River products from a local dealership whenever possible for the following reasons:

- Forest River, Inc. dealers are independently owned and operated businesses so priority service and scheduling is at their discretion and is often provided to customers that purchased their unit at that dealership.
-) Purchasing locally allows customers to establish meaningful relationships with a dealer, enhancing the RV experience through assistance with product questions, user tips or RV regulations for your state or country, and much more!
- 3) Canadian customers must meet requirements to bring an RV purchased out of the country to their home. These requirements may involve additional inspections and certifications, taxes and fees. Your local Canadian Dealer is a professional at meeting these requirements.
- 4) Scheduling timely warranty repairs and adjustments through a local dealership provides far greater flexibility and convenience to you, the customer!

It is the goal of Forest River, Inc. that all of our RV owners fully enjoy the RV experience and that customer satisfaction meets or exceeds their expectations!



PRE-DELIVERY INSPECTION FACILITY

20,000 square feet of quality assurance. The bare essentials for a premium product. This state-of-the-art facility gives immediate daily feedback to production for quality assurance in every unit built.

YOUR WOLF PUP DEALER





Learn More

Scan this barcode using a QR Reader on your smart phone to learn more about Forest River.





All illustrations and specifications contained in this literature are based on the latest product information at time of publication. Forest River reserves the right to make changes in prices, colors, materials, equipment and specifications at anytime without notice and assumes no responsibility for any error in this literature. All units are shipped F.O.B. Goshen, Indiana. CONSULT YOUR LOCAL DEALER FOR WARRANTY INFORMATION. LITHO: U.S.A. FOR 1089









16BHS


Find the outdoors in your new Wolf Pup. Wolf Pup offers easy to tow, easy to use floor plan options for your family. Our compact design allows for fuel efficient towing yet gives you plenty of space to enjoy a weekend in the great outdoors.







The 16FQ floor plan offers a front queen bed and a large rear bath. With plenty of overhead storage and large rear storage pantry, this floor plan is perfect for the active couple on the go.







- A Night Shades Available in Optional Limited Package
- B 2-Burner Cooktop
- C Deluxe High Gloss Seamless Countertops Available in Optional Limited Package
- D Dinette with Seamless Tabletop
- E Cabinets for Abundant Storage
- F Gas/Electric RV Refrigerator Available in Optional Limited Package
- G Wolf Pup's Friction Hinge Door Eliminates the Bothersome Door Latches Found on Other Brands
- H The Wolf Pup's Exterior Speakers and TV Bracket and Hook Ups Provide Excellent Sound Quality and a Place to Watch Your Favorite Movie or Show, Available in Optional Limited Package
- 14 inch Aluminum Radial Wheels
- J Aerodynamic Front Cap for Improved Fuel Economy
- K 4 Stab Jacks for Stability When Parked, Available in Optional Limited Package

WOLF PUP

POPULAR FEATURES



WOLF PUP

STANDARDS & OPTIONS

ADVANTAGE PACKAGE

Aerodynamic Radius Front Profile
High Impact Front Metal IPO
Corrugated Metal
26 Inch Wide Door in Place of 22 Inch Door
Coachnet Roadside Assistance
Large Exterior Folding Assist Handle
Exterior Recept
Monitor Panel
Outside Storage Door
Porch Light
TV Antenna with Hookups
Solar Prep with Wiring
14" Tires for Improved Towing in Place of 13"

CAMPING PACKAGE

Full Length Awning
6 Gallon Water Heater
3.3 Bar and Grill Refrigerator
Microwave
High Output Cooktop
Range Hood
High Rise Faucet
Dinette with Removable Table
One Piece, Walkable Decked Roof
Fiberglass Entry Door
55 Amp Converter
High Flo Water Pump
Detachable Power Cord
Bathroom Fan

SAFETY PACKAGE

LP Detector
Carbon Monoxide Detector
Smoke Detector
Fire Extinguisher
Safety Glass Windows
GFI Protective Outlet
Exit Windows

OPTIONS

Foot Flush Toilet
LED Pancake Lights
Flip Down Travel Rack
Spare Tire
6 Gallon DSI Water Heater



WEIGHTS & MEASURES

	T16BH	T16BHS	T16FB	T16FQ	
DRY HITCH WEIGHT	335 LBS.	417 LBS.	314 LBS.	425 LBS.	
UNLOADED VEHICLE WEIGHT	2702 LBS.	2904 LBS.	2801 LBS.	2902 LBS.	
GVWR	3788 LBS.	3917 LBS.	3814 LBS.	3925 LBS.	
CARGO CARRYING CAPACITY	1086 LBS.	1013 LBS.	1013 LBS.	1023 LBS.	
EXT. LENGTH	19'	21'8"	19' 7"	21' 7"	
EXT. HEIGHT W/AC	9'11"	9'11"	9'11"	9'11"	
EXTERIOR WIDTH	85	85	85	85	
INTERIOR HEIGHT	78"	78"	78"	78"	
FURNACE BTU	20,000	20,000	20,000	20,000	
GREY CAPACITY	25	25	25	25	
BLACK CAPACITY	25	25	25	25	
FRESH CAPACITY *	32	32	32	32	
AWNING SIZE	10'	10'	10'	10'	



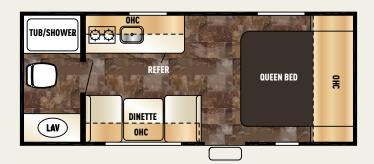
16BH



16BHS



16FB



16F0

7

EXPERIENCE THE FUN WITH WOLF PUP.





Forest River, Inc. encourages our customers to purchase their Forest River products from a local dealership whenever possible for the following reasons:

- Forest River, Inc. dealers are independently owned and operated businesses so priority service and scheduling is at their discretion and is often provided to customers that purchased their unit at that dealership.
- 2) Purchasing locally allows customers to establish meaningful relationships with a dealer, enhancing the RV experience through assistance with product questions, user tips or RV regulations for your state or country, and much more!
- 3) Canadian customers must meet requirements to bring an RV purchased out of the country to their home. These requirements may involve additional inspections and certifications, taxes and fees. Your local Canadian Dealer is a professional at meeting these requirements.
- 4) Scheduling timely warranty repairs and adjustments through a local dealership provides far greater flexibility and convenience to you, the customer!

It is the goal of Forest River, Inc. that all of our RV owners fully enjoy the RV experience and that customer satisfaction meets or exceeds their expectations!



PRE-DELIVERY INSPECTION FACILITY

20,000 square feet of quality assurance. The bare essentials for a premium product. This state-of-the-art facility gives immediate daily feedback to production for quality assurance in every unit built.

YOUR WOLF PUP DEALER





Learn More

Scan this barcode using a QR Reader on your smart phone to learn more about Forest River.





All illustrations and specifications contained in this literature are based on the latest product information at time of publication. Forest River reserves the right to make changes in prices, colors, materials, equipment and specifications at anytime without notice and assumes no responsibility for any error in this literature. All units are shipped F.O.B. Goshen, Indiana. CONSULT YOUR LOCAL DEALER FOR WARRANTY INFORMATION. LITHO: U.S.A. FOR 1089