



ENTERTAIN IN STYLE Expand your horizons with this **3850RL** opposing slide model. The convenient kitchen island has a solid surface countertop with a deep stainless steel sink and high-rise pull-out faucet for easy meal prep. An attractive, residential ceramic tile backsplash accents the cooktop. Cardinal's rich solid Maple hardwood is enhanced with contemporary hidden hinges on cabinet doors. Well positioned LED overhead lighting brightens throughout the living area. The big 58" LED TV, fireplace and lighted ceiling fan are standard. Toffee decor shown with optional stainless steel appliances.



RESIDENTIAL STYLE FIFTH WHEELS

Welcome Home Take all the comforts of home wherever you travel, from the infield to the great outdoors, living is easy in a Cardinal Fifth Wheel.



Pack for changing weather. Generous lighted hallway closets and wardrobes provide storage for all the little extras that make travel fun, and are standard on the 3675RT and 3850RL models. All Cardinals include a contemporary textured glass bedroom door.

Stock the pantry for an extended stay. **3850RL** features a large residential size, double door pantry. There's plenty of storage space for even the most creative cook.

Cardinal bedrooms are standard equipped with a 32" LED TV, a king size bed, a cedar lined dresser and wardrobe with shoe storage, and are prepped for a stackable washer/dryer. Shown in Toffee decor.







3675RT and **3850RL** master bedroom models include convenient bathroom access from the bedroom or the hallway.



EASY LIVING AT ITS FINEST



Cardinal's bath features a 30" x 60" shower with an adjustable shower head and skylight. A double door vanity with a solid surface countertop, an integrated porcelain sink and a full medicine cabinet create a feeling of luxury...just like home!

Great thinking goes into every Cardinal Fifth Wheel

Our engineers are continuously looking for ways to pack more luxury and convenience into every fifth wheel we build. Cardinal...For an enhanced travel experience! Cardinal bedrooms are standard equipped with a 32"LED TV, a king size bed, a cedar lined dresser and wardrobe with shoe storage, and are prepped for a stackable washer/dryer. Shown in Haystack decor.





3875FB kitchen standard features include a free standing dinette, stove, convection microwave oven, deep stainless steel double bowl sinks and a high-rise pull-out faucet. Solid surface countertops include sink and stove top covers to extend work space. Optional residential style stainless steel appliances up the style factor.









Versatile design to fit your lifestyle

From homestyle to theater style, Cardinal offers a broad range of residential style floorplans for luxury living.

The spacious **3825RL** is standard equipped with a large 58" LED TV and electric fireplace, energy efficient LED lighting, and privacy enhancing day/night roller shades, Shown in Sangria decor with standard bonded leather upholstery.





Gourmet cooks will love this versatile solid surface countertop kitchen, attractive mosaic tile backsplash, deep stainless steel sinks and high rise pull-out faucet. Stainless steel appliances with the 23 cu. ft. residential refrigerator and a built-in ice maker plus water dispenser are shown at right.





This Maple hardwood hutch (shown with an optional 32" LED TV), provides an attractive focal point in the **3825RL** kitchen. A deep bowl residential stainless steel sink with a high-rise single handle pull-down kitchen faucet makes clean up a breeze. Dine in with a great view. Large picture windows on the slide outs offer plenty of natural light.

A spacious three door bedroom wardrobe offers plenty of storage, and includes washer/dryer prep. The 32" LED TV is standard.





This bathroom features a onepiece fiberglass residential shower with a built-in seat, skylight, large medicine cabinet, solid surface countertop and five drawer hardwood vanity.



ALL THE COMFORTS OF HOME







This **3450RL** gourmet kitchen is fit for a master chef! Rich, raised panel Maple hardwood cabinetry provides abundant storage space. Optional stainless steel appliance package includes a stainless steel refrigerator front, stainless steel convection microwave and a stainless steel sealed burner range. (An optional 23 cu. ft. residential refrigerator is shown.)

This one-piece mega shower shower has a built-in seat, textured glass door and skylight. The Maple hardwood vanity features solid surface countertop with an integrated porcelain sink.





Work, rest or play. The **3450RL's** living area features a standard 42" LED TV with a built-in, pull-out desk that's cable and internet ready. Optional theater seating is shown in bonded Spice leather. Extra deep flush floor slide rooms are framed with beautiful Maple hardwood fascia. A standard fireplace adds ambience. A king size premier inner spring mattress is a Cardinal standard.





Bedrooms include a 32" LED TV, contemporary, mirrored cedar lined wardrobes and standard washer/dryer prep. (Dual electrical supply allows the washer/dryer to operate simultaneously.)

RESIDENTIAL DETAILS



The universal docking station is the protected, lighted, one-stop location with access to utilities, all coach water filtration system, exterior shower, winterizing kit, black water flush, and cable/satellite hook-ups.





Slam-Latch baggage doors.



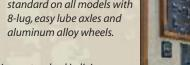
Frameless deep tinted windows enhance clean styling. Crank windows open for ventilation and easy maintenance. (Dual pane option available.)



durable gel coat, vacuum bonded, laminated fiberglass sidewalls, end walls and roof on all slide outs.




Goodvear™ tires are standard on all models with 8-lug, easy lube axles and aluminum alloy wheels.



42" or 58" LED flatscreen TVs are standard in living areas, depending on the floorplan selected. 32" LED flatscreen TVs are standard in the bedrooms.



An easy access, full size spare tire is located in the spacious pass-thru storage area, not underneath like the competition.



All Cardinal models are built with a radiused roof for more interior headroom.

The ALTA system

and remote key

front hydraulic

fob controls slides,



and electric rear stabilizer jacks.

the awning and patio light. A hydraulic 6-point leveling system is an available option.



This innovative under table top storage feature provides handy access to games, placemats, magazines and more. Extendable dual leafs and sliding base provide extra room.



MOR/ryde CRE/3000 compression rubber equalizer system for smoother towing.



The centrally located control panel convenience center is neatly tucked away behind a bulletin board with key hooks and a note pad caddy.



Contemporary ceramic tile backsplash is attractive and easy to clean.



Tuck away valuables or just keep items handy with cleverly concealed underseat storage.

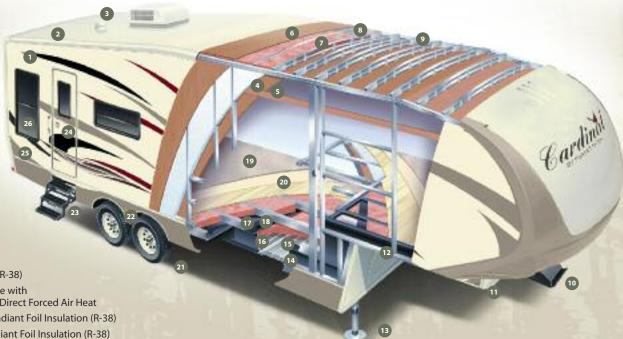
CONSTRUCTION

- **Deluxe Graphics Package**
- One-Piece SuperFlex II[™] Roof Thermoplastic Polyolefin (TPO)
- Two Attic Vents (Front and rear)
- **Block Foam Insulation**
- Decorative Wall Board
- 6. 3/8" Roof Decking (screwed)
- Fiberglass Insulation (R-21)
- 8. Aluminum Radiant Foil Insulation
- 9. 4.5" Double Radiused Aluminum Trusses on 16' Centers
- 10. MOR/ryde Hitch
- 11. Chamfered Frame Extends **Turning Radius**
- 12. Welded Tubular Aluminum Studs (2" wall)
- 13. Extra-Wide Hydraulic Front Jacks with 8" Radius Foot Pad
- 14. Forced Air Heated & Enclosed Underbelly (Includes 12V heating pads)
- 15. Fully Enclosed Underbelly
- 16. 12" Powder Coated Steel I-Beam with Z-Frame

- 17. 3" Laminated Aluminum Floor
- 18. Black Polymax Moisture Barrier
- 19. Plush Carpet
- 20. Soft Foam Padding
- 21. Goodyear® Tires
- 22. MOR/ryde Suspension
- 23. Extended Radiused Entry Step
- 24. 30" x 76" Entry Door with Light
- 25. Gel Coat Fiberglass Exterior (Sidewalls, entry doors, compartment doors, end walls of slide-outs and front and rear caps)
- 26. Dark tinted frameless windows

CALCULATED R-VALUES

- Sidewalls: High Density Block Foam Insulation (R-9)
- Roof: Fiberglass Batten Insulation and Radiant Foil Insulation (R-38)
- Main Floor: High Density Block Foam Insulation and Radiant Foil Insulation (R-38)
- Sub floor: Honey Combed Polyurethane with Aluminum Radiant Foil Insulation and Direct Forced Air Heat
- Front Wall: Fiberglass Insulation and Radiant Foil Insulation (R-38)
- End Wall: Fiberglass Insulation and Radiant Foil Insulation (R-38)



NEW WIDE BODY FIFTH WHEELS FEATURES

EXTERIOR OPTIONS

Cardinal is offered in a selection of five appealing exteriors. Choose your favorite.



STANDARD GRAPHICS



FULL BODY PAINT CRIMSON GOLD



FULL BODY PAINT GARNET NIGHT



FULL BODY PAINT MOCHA PEARL



FULL BODY PAINT SILVER STAR

STANDARDS

INTERIOR

- Hardwood Maple Raised Panel Glazed Cabinet Doors and Drawers
- Hardwood Maple Cabinet Frames (Stiles)
- Crown Molding Cabinet Accents
- Crown Molding Ceiling Trim
- Residential Hidden Hinge Adjustable **Cabinet Hardware**
- Solid Wood (Baltic Birch) Drawer Boxes
- Ball Bearing, Full Extension Drawer Guides Dehco Trekk Wood Plank Linoleum Flooring (3 Year Cold Crack warranty)
- Residential Carpet
- Wainscoting
- Satin Nickel Plumbing Fixtures
- Solid Wood Slide-out Fascia Frame
- Decorative Solid Wood Frame Entry Door
- Solid Wood Exit Assist Handle
- Cathedral Ceilings Throughout

GALLEY

- LG Solid Surface Polished Counter Tops with Under Mount Sink (15 Year warranty)
- High Rise Single Handle Pull-down Kitchen Faucet
- Solid Wood Raised Panel Refrigerator Fronts
 Dometic 8 cu. ft. Double Door Refrigerator
- Stainless Steel Residential Refrigerator (3800FL, 3825FL)
- Fantastic Fan with Rain Sensor
- Flush Floor Galley Slides
- Coat Closet (Where applicable)
- Hardwood Drawers in Pantry (3675RT, 3727RE, 3800FL, 3825FL, 3850RL, 3875FB)

INTERIOR LED LIGHTING

- LED Lighting Throughout
- Indirect LED Lighting
- Decorative Ceiling Light Above Dinette
- Ceiling Fan with Light Kit
- Pendant Lights in Galley (3)
- Dimmer Switch (Living area only)

FURNITURE/WINDOW **COVERINGS**

- Three Seat Leather Rear Sofa with Hide-A-Bed
- (2) Bonded Leather Swivel Recliners with **Lifetime Frame Warranty**
- Free Standing Dinette Table with Dual Leafs and Lift-up Storage
- (4) Residential Chairs (2) with Flip-up Storage (2) Folding
- Day/Night Roller Shades (Living Area)
- Night Roller Shades (Bedroom)
- Designer Hard Valance Window Treatments (Where available)
- Designer Soffits (Where available)

BATHROOM

- Fantastic Fan
- Solid Surface Polished Vanity Counter Top with Integrated Bowl (Residential Height)
- Porcelain Toilet With Foot Flush
- Radius Molded Fiberglass One-piece Shower with Seat (3675RT, 3800FL, 3850RL)

- "Mega" Fiberglass Molded Shower (3030RS, 3450RL, 3727RE, 3825FL, 3875FB)
- Shower Skylight/Dome
- Glass Shower Door
- Adjustable Shower Head
- Medicine Cabinet with Mirrored Door
- Dedicated Heat and A/C Duct

BEDROOM

- King Bed, Premium, Innerspring Mattress Solid Wood Head Board
- Designer Bedspread, Pillows and Sham • Full Height Hanging Wardrobe
- Stackable/Combo Washer/Dryer Prep (3800FL - Combo only)
- Washer/Dryer Dual Electrical Outlets (Operates W/D at same time)
- Shoe Caddy
- Cubby Storage
- Chest of Drawers
- Cedar Lined Closet and Drawers
- Under Bed Storage
- Solid Hardwood Slide-out Fascia Frame
- Dual Bowl "Giant" Stainless Steel Kitchen Sink 2 Reading Lights with Individual Controls
 - 2 Bed Side Power Outlets

APPLIANCES

- Residential Refrigerator with 2000W Inverter (3800FL, 3825FL)
- 3-Burner, High Output Range with 22" Oven and Flush Mount Solid Surface Range Cover
- Range Cover Storage Compartment
- 30" Convection Microwave
- Dvson DC35 Cordless Vacuum
- 42K BTU I P Furnace
- Wired and Framed for Second A/C
- 15K Ducted Dometic Ouiet Cool A/C System
- 12 Gal. Gas/Electric DSI Water Heater
- "Shurflo" On-demand High Output Water Pump (3 g/min at 55 psi)
- Dual 30 lb. Propane Bottles with Auto Switch Over
- IP Leak Detector
- Carbon Monoxide Detector

ELECTRONICS

- Function-remote control with Key Fob (Slides, awning, patio light, front jacks and rear jacks)
- 42" LED TV with Heavy Duty Swing Arm (Main living area: 3030RS, 3450RL)
- 58" LED TV (Main living area 3675RT. 3727RE, 3800FL, 3825FL, 3850RL, 3875FB)
- 32" LED HDTV (Bedroom)
- Furrion Theater System with Bluetooth, HDMI, DVD, AM/FM, Weather Band
- Digital TV Antenna with Signal Booster Cable TV Hook-ups (Main living, bedroom)
- Cable TV Hook-up (Exterior garage bulkhead) Satellite Prep (Roof mount)
- Exterior Flip-down Speakers in Pass-thru

EXTERIOR

- High-gloss Colored Gel Coat Exterior (Premium quality and thickness)
- Front Cap: Molded High-gloss Gel Coat Fiberglass with Extended Turning Radius (Chamfered Front)
- Rear Cap: Molded High-gloss Gel Coat **Fiberglass**
- Laminated Front Bulkhead with High Gloss Gel Coat Fiberglass
- 30" X 76" Entry and Screen Door with High Gloss Gel Coat Fiberglass
- 45° Angled Skirting
- Slam Latch 1.5" Thick Insulated Doors with High Gloss Gel Coat Fiberglass
- Slide End Walls: Laminated with High Gloss **Gel Coat Fiberglass**
- Automotive Hehr Frameless Windows
- Hydraulic Slide Room Power
- Individual Slide Room Selector Switches
- Roof Ladder
- Dual Aluminum Wrapped Electric Power Awnings with LED Light Strip (Single awning on 3800FL)
- Entry Assist Handle (XL folding)
- 1.5" Aluminum Belt Rail with Caps (No exposed screws)
- Roto-cast Spun Seamless Water/Waste Tanks
- Enclosed and Heated Underbelly (Forced air heat)
- Thermostatically Controlled Tank Heat Pads (12 Volt Electric) (Dual heating sources)
- Dual Roof Vents
- LED Tail Lights And Rear Running Lights
- LP Quick Disconnect

SLIDE ROOM SEAL/ **GASKET SYSTEM**

- Aluminum "H" Frame Slide Room Perimeter
- Dual Neoprene Squeegee Seals
- Exterior and Interior "D" Seals
- Exterior "H" Seal **EXTERIOR LIGHTING**
- LED Docking Lights
- (4 mounted into front cap) Rear Cap Lighting: White Reverse and Red Running/Brake Lights
- Security Lights (2)
- Amber Patio Light
- Entry Door Auto Threshold Light
- LED Awning Lights

UTILITY DOCKING COMPARTMENT

- Light (12 Volt)
- Outside Shower (Hot and cold)
- Black Tank Flush System
- Fresh Water Heater Bypass Valve Full Coach Water Filtration System
- Winterizing Bypass System Protected/Insulated Pull Waste Valves

Waste Hose Storage Tube CHASSIS/FOUNDATION

- I-beam "Z" Frame Powder Coated Chassis
- Chamfered Frame Technology

- 12" I-beam Frames (10" I-beam frame 3030RS)
- Dual Axles (7K with 12" beams) or (6K with 10" beams)
- Easy Lube Axles
- MOR/ryde 3000 Suspension System
- MOR/ryde 18K Extended Pin Box 8 Lug Hubs
- Aluminum Rims 16"
- Goodyear Tires (E-rated)
- Spare Tire (Inside storage mounted)
- Hydraulic Front Jacks
- 8" Radius Front Jack Pads Electric Rear Stabilizing Jacks
- Quad Steel Entry Steps (Triple Steps -3030RS)
- Pinless Front Jack Legs
- Flush Floor Slide Design with Steel Ramp
- and Glide Bar (Main slide rooms) Hydraulic Slide System with 2"Steel Rams
- Hydraulic Pump Station with Manual Override

CONSTRUCTION

- Wide Body Construction
- Sidewalls: 2"Welded Aluminum Framed Vacuum Bonded Laminated Walls
- Roof: 5" Double Radiused Aluminum Trusses 16" on Centers
- Roof: Alpha Super Flex II TPO Roof Material
- Front Wall: Welded Aluminum Frame Rear Wall: Welded Aluminum Frame
- Floor: 3"Vacuum Bond Laminated with
- Welded Aluminum Trusses, Wood Bath/Bed Deck: Welded Aluminum Frame
- Slide End Walls: 2"Welded Aluminum Frame, Laminated
- Slide Roof: 2" Welded Aluminum Frame, Laminated
- Slide Floor: 1"Wood Flooring

No Expansion Gaps

- INSULATION Sidewalls: High Density Block Foam Insulation (R-9)
- Roof: Fiberglass Batten Insulation and Radiant Foil Insulation (R-38) Main Floor: High Density Block Foam
- Insulation and Radiant Foil Insulation (R-38) Sub floor: Honey Combed Polyurethane with Aluminum Radiant Foil Insulation
- and Direct Forced Air Heat Front Wall: Fiberglass Insulation and
- Radiant Foil Insulation (R-38) • End Wall: Fiberglass Insulation and

Radiant Foil Insulation (R-38) **ELECTRICAL SYSTEMS**

- Centralized Command Center and Monitor Panel
- 70 AMP Converter (Progressive Dynamics)
- Marine Grade Detachable 50 AMP Power Cord
- 12 Volt Battery Disconnect
- Battery Prep Box (2)

50 AMP Service

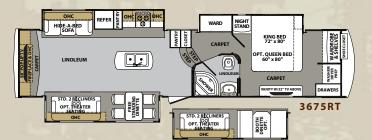
NEW WIDE BODY FIFTH WHEELS Ø Ø REFER KING BED 72" x 80" OPT. QUEEN BED 60" x 80" ISLAND CARPET





3030RS











MODEL	3030RS	3450RL	3675RT	3727RE	3800FL	3825FL	3850RL	3875FB
Overall Length	35′5″	40′4″	38′4″	38'2"	40′11″	41′7″	39'7"	40'6"
UVW	11374	13029	12584	12764	13639	14739	12324	14324
Hitch Weight	2550	2260	2400	2413	2110	2648	2575	2634
GAWR	12000	13680	13680	13680	13680	13680	13680	13680
GVWR	14550	15940	16080	16093	15790	16328	16255	16314
Cargo Carrying Capacity	3176	2911	3496	3329	2151	1589	3931	1990
Exterior Height	13′6″	13′6″	13′6″	13′6″	13′6″	13′6″	13′6″	13′6″
Exterior Width	100"	100"	100"	100"	100"	100"	100"	100"
Interior Height (bedroom)	81"	81"	81"	81"	105"	105"	81"	81"

MODEL	3030RS	3450RL	3675RT	3727RE	3800FL	3825FL	3850RL	3875FB
Interior Height (living area)	105"	105"	105"	105"	81"	81"	105"	105"
Tire Size (235/80R16E)	•	•	•	•	•	•	•	•
Brake Size	12"	12"	12"	12"	12"	12"	12"	12"
Fresh Water	76 gal.							
Waste Water	120 gal.	140 gal.						
Water Heater	12 gal.							
Furnace	42000 BTU							
Patio Awning	17′	19′	17′	17′	17′	6′6″&14′	19′	18′
Exterior Storage (cu. ft.)	102	127	127	127	102	78	127	97

11

OPTIONS INTERIOR

Serta Deluxe King Sized Pillow Top Mattress

- (Donald Trump Edition)
- Queen Bed (IPO King) • Extra Dinette Chair
- Theater Seats
- Electric Theater Seats
- Stainless Steel Appliance Package (Includes convection microwave)
- 4 Door Refrigerator (N/A 3030RS)
- Dishwasher (N/A 3030RS)
- Residential Refrigerator with 2,000W Inverter (Std. 3800FL, 3825FL)
- 32" Galley TV (3825FL Only)Stackable Washer/Dryer
- Combo Washer/Dryer (3800FL)
- Fantastic Fan with Rain Sensor Bedroom (N/A with second AC)

EXTERIOR

- Full-body Paint Package
- 3, 4 or 5 Slide-out Awnings
- Low Profile 13,500 BTU Ducted AC in Bedroom (Std. 3800FL, 3825FL)
- Heat Pump for 15,000 BTU AC
- Dual Pane Frameless Windows with Safety Glass
- Generator Prep
- 5.5 LP Generator (Includes prep)
- "Level Up" 6-Point One Touch Automatic Hydraulic Leveling System
- Outside Ice Maker
- Bike Hitch
- Exterior Entertainment Center with 32" LED TV
- G-rated Goodyear Tires



THERE IS SOMEPLACE LIKE HOME

At Cardinal we believe luxury and convenience set the standard for travel at its finest. With a selection of eight spacious slide out floorplans, luxurious residential styling, and all the comforts of home, there's plenty of room to enjoy life's adventures in style.

Cardinal Fifth Wheels for the many roads to adventure.





All illustrations and specifications contained in this literature are based on the latest product information at the time of publication. Forest River, Inc. reserves the right to make changes in prices, colors, materials, equipment and specifications at anytime, without notice, and assumes no responsibility for any error in this literature. All units are shipped F.O.B. point of manufacture. ©2014 Cardinal, a Division of Forest River, Inc., a Berkshire Hathaway company. All rights reserved. 12/14



Your CARDINAL Dealer



PRE-DELIVERY INSPECTION FACILITY

20,000 square feet of quality assurance. The bare essentials for a premium product. This state-of-the-art facility gives immediate daily feedback to production for quality assurance in every unit built.



Forest River, Inc. encourages our customers to purchase their Forest River products from a local dealership whenever possible for the following reasons:

- Forest River, Inc. dealers are independently owned and operated businesses so priority service and scheduling is at their discretion and is often provided to customers that purchased their unit at that dealership.
- Purchasing locally allows customers to establish meaningful relationships with a dealer, enhancing the RV experience through assistance with product questions, user tips or RV regulations for your state or country, and much more!
- 3) Canadian customers must meet requirements to bring an RV purchased out of the country to their home. These requirements may involve additional inspections and certifications, taxes and fees. Your local Canadian Dealer is a professional at meeting these requirements.
- 4) Scheduling timely warranty repairs and adjustments through a local dealership provides far greater flexibility and convenience to you, the customer!

It is the goal of Forest River, Inc. that all of our RV owners fully enjoy the RV experience and that customer satisfaction meets or exceeds their expectations!





Learn More

Scan this barcode using a QR Reader on your smart phone to learn more about Forest River.

