Sport

Pilot

FIFTH'S





Cadet

BIG THINGS COME IN SMALL PACKAGES







SC225T SADDLE



SC225T SADDLE / SC291BHSS PEBBLE (Both shown with optional wood planked vinyl flooring)

As with every series designed by Surveyor, a premium is placed on superior craftsmanship and unmatched value. By combining lightweight floorplans and efficient design, the Cadet delivers superior camping comfort.

AWNING SIZE

FLOORPLANS AND SPECIFICATIONS
ST=STORAGE PT=PASS THRU STORAGE OHD=OVERHEAD CABINET





*We know weights and dimensions are an important part of your buying decision. Surveyor weighs every model to ensure accuracy, although refinements to the product can create variations to weights and dimensions. Review a current model at your nearest authorized Surveyor Dealer today.

16'

17'

17'

17'

17'

17'

CADET SC321BHTS

13'

13'

PAGE 2

Sport

HIGH END FEATURES AT A VALUE PRICE




PAGE 3





DESIGNED FOR COMFORT AND CONVENIENCE



The smart choice for those who choose to travel well but light.

HITCH WEIGHT

EXT. WIDTH

AWNING SIZE

OVERALL LENGTH

EXT. HEIGHT (W/ AC)

FRESH WATER (GAL)

GREY WATER (GAL)

BLACK WATER (GAL)

453

25'5"

8'0"

10'5"

40

30

588

27'3"

10'5"

8'0"

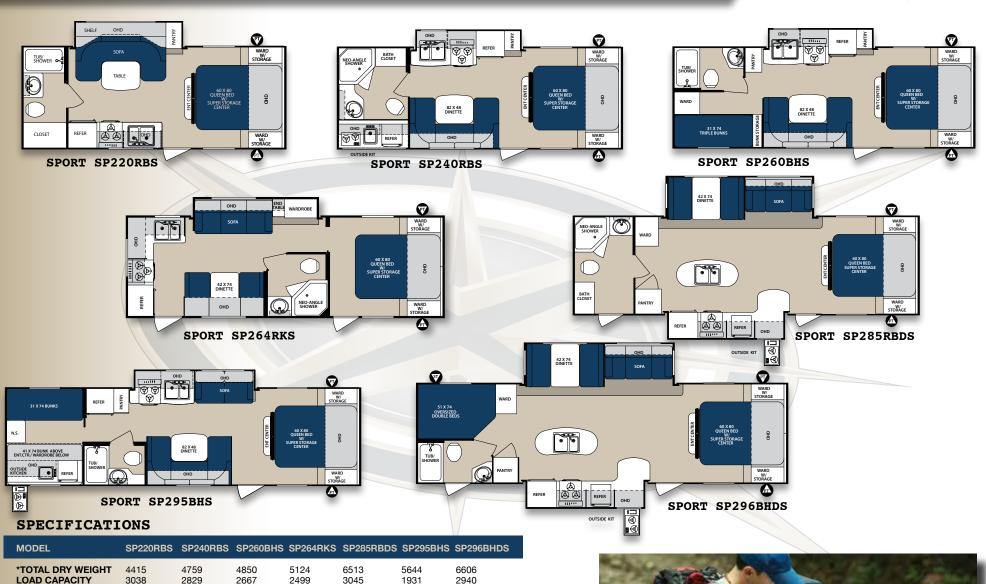
46

40

30

13'





*We know weights and dimensions are an important part of your buying decision. Surveyor weighs every model to ensure accuracy, although refinements to the product can create variations to weights and dimensions. Review a current model at your nearest authorized Surveyor Dealer today.

517

28'9"

8'0"

10'5"

46

40

30

16'

623

29'9"

8'0"

46

60

30

20'

10'5"

758

32'7"

8'0"

46

40

30

18'

11'3"

575

8'0"

10'5"

46

40

30

18'

33'11"

746

34'3"

8'0"

11'3"

46

40

30

20'

WELCOME TO FIRST CLASS CAMPING Pilot

SV32RBDS SADDLE


You will feel right at home in our Island Kitchen models, spacious countertops provide you with the room you need to prepare even the most elaborate meals.

Convenience. Ladies you'll enjoy the built in vanity, located right in your bedroom.



Pilot

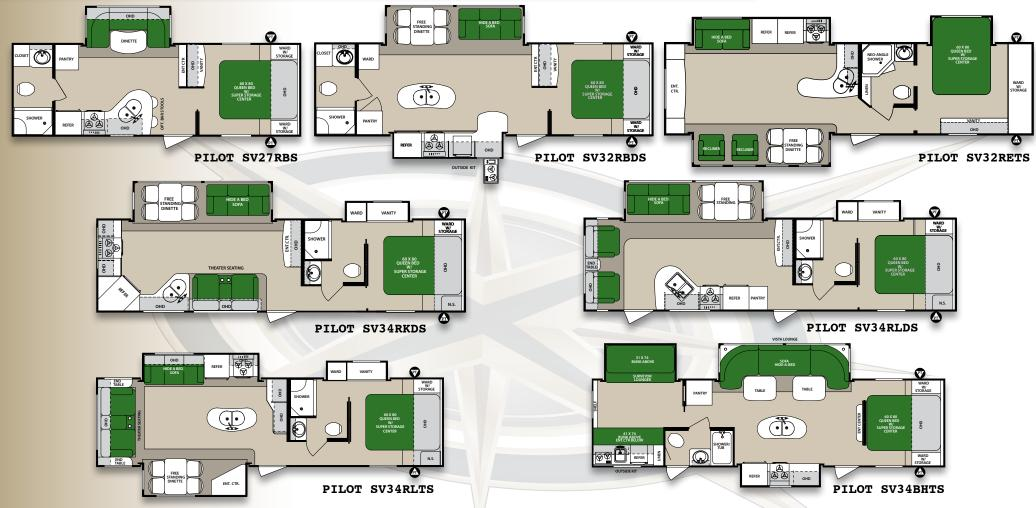
THE BEST WAY TO ENJOY ISLAND LIVING



SV34RLTS JAVA

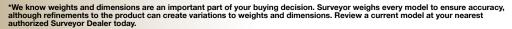
The Pilot SV34RLTS triple slide offers you all the comforts of home, even at the most remote camping spot. A large LED TV, an electric fireplace, a fully equipped kitchen and a spacious bedroom are the hallmarks of the SV34RLTS.





SPECIFICATIONS

MODEL	SV27RBS	SV32RBDS	SV32RETS	SV34RKDS	SV34RLDS	SV34RLTS	SV34BHTS
*TOTAL DRY WEIGHT	6293	6934	7293	7164	7034	7442	7931
LOAD CAPACITY	3144	2698	2076	2634	2671	2556	1761
HITCH WEIGHT	637	665	1199	998	905	1198	892
OVERALL LENGTH	28'8"	32'2"	36'0"	35'7"	36'0"	34'9"	36'0"
EXT. WIDTH	8'0"	8'0"	8'0"	8'0"	8'0"	8'0"	8'0"
EXT. HEIGHT (W/ AC)	11'3"	11'3"	11'3"	11'3"	11'3"	11'3"	11'3"
FRESH WATER (GAL)	46	46	46	46	46	46	46
GREY WATER (GAL)	40	75	75	60	40	75	40
BLACK WATER (GAL)	30	35	35	30	30	35	30
AWNING SIZE	20'	20'	13'	20'	20'	20'	17'



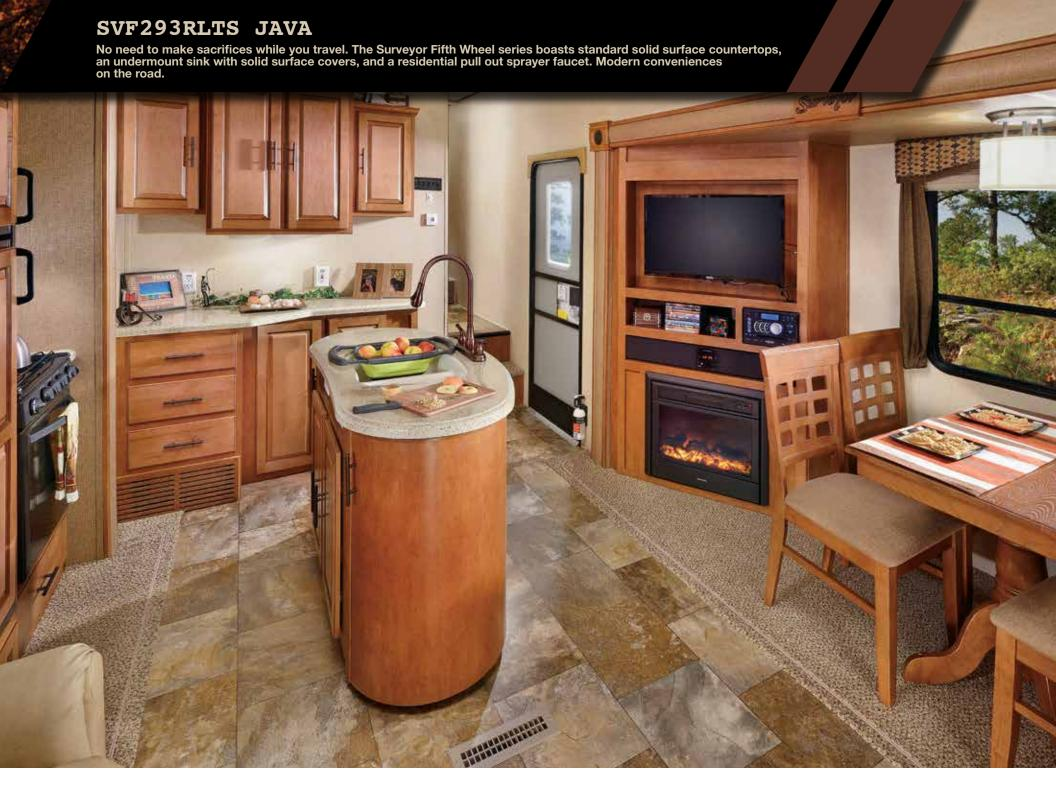


FIFTH'S

ACTUALLY, THERE IS A PLACE LIKE HOME



PAGE 11



HALF TON FIFTH'S TOWABLE SVF278RLDS SADDLE The SVF278RLDS is perfect for the traveler that doesn't want to own a gas guzzler, our half ton Fifth Wheel line up takes advantage of today's more economical pickup trucks.

FIFTH'S

FLOORPLANS AND SPECIFICATIONS

ST=STORAGE PT=PASS THRU STORAGE OHD=OVERHEAD CABINET









HIDE-A-BED SOFA 84 X 45 DINETTE 31 X 74 BUNKS 41 X 74 BUNK ABOVE ENT.CTR./WARDROBE BEI N.S.

FIFTH WHEEL SVF320BHTS

SPECIFICATIONS

FIFTH WHEEL SVF292RKDS

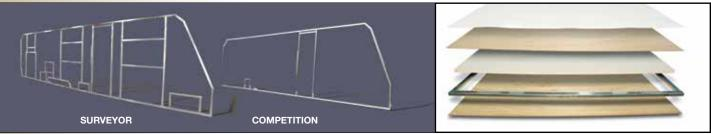
MODEL	SVF278RLDS	SVF292RKDS	SVF293RLTS	SVF320BHTS
*TOTAL DRY WEIGHT LOAD CAPACITY HITCH WEIGHT OVERALL LENGTH EXTERIOR WIDTH EXTERIOR HEIGHT W A/C FRESH WATER(GAL) GREY WATER(GAL) BLACK WATER(GAL)	7769 2481 1450 30'4" 8'0" 12'5" 47 75 35	8266 3398 1504 32'10" 8'0" 12'3" 47 75 35	8496 3456 1792 32'10" 8'0" 12'7" 47 75 35	8943 2690 1473 35'8" 8'0" 12'10" 47 75 35

*We know weights and dimensions are an important part of your buying decision. Surveyor weighs every model to ensure accuracy, although refinements to the product can create variations to weights and dimensions. Review a current model at your nearest authorized Surveyor Dealer today.





SURVEY THE ADVANTAGES



SUPERIOR CONSTRUCTION

Surveyor is one of the strongest light weight trailers because of our aluminum framed openings and lamination process. High quality materials, 100% glue coverage and fully framed aluminum floor, roof, walls, front and backs provide you a structure for peace of mind. Not found in most RV's today.



LED AWNING LIGHT

The integrated LED awning light provides you with an abundance of light for added safety and security. (Standard in Exterior Luxury package)



FRESH WATER

Like to carry this much fresh water? You can now, Surveyor's 46 gallon fresh water tank allows you to camp longer.



RADIUS SHOWER CURTAIN

You will have a little more room to move around in your shower with our residential style radius door. With the curved design and sliding door you won't have to worry about that plastic shower curtain sticking to you or allowing water to get out.

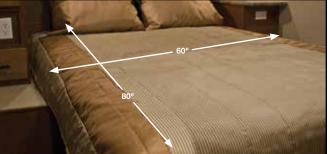


SOLID OAK CABINETRY

Quality, solid built cabinet doors are all raised panel, not only the upper doors but the lower doors as well. Some manufacturers put in the raised uppers, but not the lowers to save money, just open and close the doors a and you will feel the quality of our doors. You will also quickly notice our residential hidden and adjustable hinges.




Setting up your dinette for eating or sleeping is made "EZ" with our convenient swing up and down table, no more lifting that heavy bulky table, just pull the release, it's that "EZ". Want to use it in more ways? In the down position it makes a great coffee table or even take it outside.



60" X 80" MATTRESS

You'll sleep like a King on our fully sized bed, don't be fooled by those "RV" or "short" queen sized beds. We give you the extra room so you can stretch out and not have you feet hanging off the end of the bed. We can also provide you an upgraded Serta™ mattress for even more comfort.



PASS THRU STORAGE

You will find all the room you need in your fully finished exterior compartment, the large 32" X 15" baggage door gives you plenty of room for all your camping needs. No raw wood or exposed aluminum here, just the quality and peace of mind you deserve.



BARRELED ROOF CONSTRUCTION

Our barreled roof gives you the height you deserve, the 82 1/2" interior headroom is one of the highest in its class. The radius aluminum roof rafters on 16" centers and consistent thickness of the rafters gives you one of the strongest roofs today, we even offer a rear ladder for easy access to clean and maintain your seals, If the trailer that you are considering doesn't offer this, there is a pretty simple reason for that, they don't want you on their roof. Makes you wonder how strong is it?






FIFTH WHEEL




ONE PIECE PAINTED FIBERGLASS FRONT CAPS

Surveyor's one piece painted fiberglass front caps provide superior aerodynamics to help save fuel and protect from road debris. Our convenient LED docking lights help you light up when hooking or unhooking at night.



LED AWNING LIGHT

The integrated LED awning light provides you with an abundance of light for added safety and security. (Standard in Exterior Luxury package)



EXTERIOR STORAGE

Our Fifth Wheels give you even more room with our 40" X 30" storage door and our "Z" frame design, largest storage in its class.



BATTERY DISCONNECT

Standard in all Fifth Wheels, this convenient switch lets you power down all 12V.



UTILITY CENTER (FW)

Our centralized utility center provides all of your hook-ups in one convenient location. Standard on all Fifth Wheels.



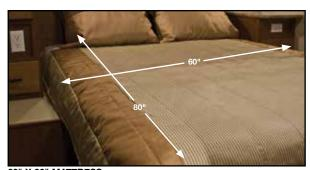
FIREPLACE AND 50 AMP SERVICE

Standard on Fifth Wheels and optional on Pilots. No worries about having enough power to run all of your appliances. The fireplace offers additional electric heat, saves on your propane costs.



8 CUBIC FOOT REFRIGERATOR

Standard on all Fifth Wheels and Pilot travel trailers, this large refrigerator provides you more room for all your perishables. (N/A SV32RETS)



60" X 80" MATTRESS

You'll sleep like a King on our fully sized bed, don't be fooled by those "RV" or "short" queen sized beds. We give you the extra room so you can stretch out and not have your feet hanging off the end of the bed. We can even provide you an upgraded Serta™ mattress for even more comfort.



40" SHOWER Our spacious 40" one piece

fiberglass shower with triple sliding doors and 59" adjustable slide shower head. (N/A SV32RETS)



DYSON CLOSET

Standard on Fifth Wheels, the portable Dyson Vacuum allows you to sweep on any surface, vinyl or carpet. With the easy clean out, you don't have to worry about dusty, damp bags you have to dump.



Standard on all Fifth Wheels and Pilot travel

trailers, our solid surface countertops give you the high end amenities you deserve.



BARRELED ROOF CONSTRUCTION (TT)

Our barreled roof gives you the height you deserve, the 82 1/2" interior headroom is one of the highest in its class. The radius aluminum roof rafters on 16" centers and consistent thickness of the rafters gives you one of the strongest roofs today, we even offer a rear ladder for easy access to clean and maintain your seals, If the trailer that you are considering doesn't offer this, there is a pretty simple reason for that, they don't want you on their roof. Makes you wonder how strong is it?

PACKAGES

CADET

INTERIOR LUXURY PACKAGE: JENSEN "BLUETOOTH" AM/FM/CD/DVD STEREO WITH REMOTE CONTROL, 40" ACOUSTIK SOUND BAR, RESIDENTIAL GOOSE NECK FAUCET WITH PULL OUT SPRAYER, RAISED PANEL CABINET DOORS W/RESIDENTIAL HIDDEN HINGES, 6 GALLON G/E DSI WATER HEATER, DUCTED AIR CONDITIONING WITH "QUICK COOL" FEATURE, DOUBLE DOOR REFRIGERATOR, SKYLIGHT OVER TUB/SHOWER, 80" QUEEN BED WITH "EVERGREEN" MATTRESS, 82 1/2" BARRELED CEILING AND QUILTED TENT/BUNK MATTRESSES (WHERE APPLICABLE).

EXTERIOR LUXURY PACKAGE: LED AWNING LIGHT BAR, 20# LP BOTTLES WITH ABS COVER, DETACHABLE 30 AMP POWER CORD, DUAL BATTERY RACK, BLACK TANK FLUSH, OUTSIDE SHOWER, OUTSIDE STEREO SPEAKERS, FOUR SCISSOR STABILIZING JACKS, SPARE TIRE WITH COVER AND LARGER HOLDING TANKS (46 GALLON FRESH WATER/40 GALLON GREY TANK).

SPORT

INTERIOR LUXURY PACKAGE: JENSEN 32" LED FLAT SCREEN TV, JENSEN "BLUETOOTH" AM/FM/CD/DVD STEREO W/REMOTE CONTROL, 40" ACOUSTIK SOUND BAR, RESIDENTIAL GOOSE NECK FAUCET WITH PULL OUT SPRAYER, RAISED PANEL CABINET DOORS W/RESIDENTIAL HIDDEN HINGES, 6 GALLON G/E DSI WATER HEATER, DUCTED A/C WITH "QUICK COOL" FEATURE, E-Z GLIDE DINETTE TABLE, SKYLIGHT OVER TUB/SHOWER, 80" QUEEN BED WITH "EVERGREEN" MATTRESS, SOFA HIDE-A-BED (WHERE APPLICABLE), 82 1/2" BARRELED CEILING, RADIUS SHOWER CURTAIN WITH TRACK AND QUILTED BUNK MATS (WHERE APPLICABLE).

EXTERIOR LUXURY PACKAGE: ELECTRIC AWNING WITH LED LIGHT BAR, 30# LP BOTTLES WITH ABS COVER, DETACHABLE 30 AMP POWER CORD, POWER TONGUE JACK, FOLD DOWN BIKE RACK, EXTERIOR TV BRACKET, OUTSIDE STEREO SPEAKERS, LARGE FOLDING ASSIST HANDLE, FULLY ENCLOSED UNDERBELLY, BLACK TANK FLUSH, OUTSIDE SHOWER AND LARGER HOLDING TANKS (46 GALLON FRESH WATER/40 GALLON GREY TANK).

PILOT

INTERIOR LUXURY PACKAGE: JENSEN 39" LED FLAT SCREEN TY, JENSEN "BLUETOOTH" AM/FM/CD/DVD STEREO W/ REMOTE CONTROL, 40" ACOUSTIK SOUND BAR, SOLID SURFACE COUNTERTOPS WITH UNDER MOUNT SINK, SOLID SURFACE SINK COVERS, RESIDENTIAL GOOSE NECK FAUCET WITH PULL OUT SPRAYER, 22" OVEN & 3 BURNER RANGE, 8 CU. FT. DOUBLE DOOR REFRIGERATOR, PLEATED NIGHT SHADES, FREE STANDING DINETTE WITH FOUR CHAIRS, RAISED PANEL CABINET DOORS W/ RESIDENTIAL HIDDEN HINGES, 40" FIBERGLASS SHOWER WITH TRIPLE SLIDING GLASS DOOR (N/A SV32RETS), RESIDENTIAL SHOWER HEAD W/S9" SLIDE BAR (N/A SV32RETS), SOFA HIDE-A-BED, 80" QUEEN BED WITH "EVERGREEN" MATTRESS AND 82 1/2" BARRELED CEILING.

EXTERIOR LUXURY PACKAGE: ELECTRIC AWNING W/LED LIGHT BAR, PAINTED FIBERGLASS FRONT CAP WITH LED DOCKING LIGHTS, ALUMINUM SPLIT SPOKE RIMS, POWER TONGUE JACK, SLAM LATCH BAGGAGE DOORS, "COOL VANILLA" GEL COATED FIBERGLASS, 30" ENTRANCE DOOR, OUTSIDE STEREO SPEAKERS, BLACK TANK FLUSH, LARGE FOLDING ASSIST GRAB HANDLE AND DETACHABLE POWER CORD.

FIFTH'S

INTERIOR LUXURY PACKAGE: JENSEN 39" LED FLAT SCREEN TV, JENSEN "BLUETOOTH" AM/FM/CD/DVD STEREO W/REMOTE CONTROL, 40" ACOUSTIK SOUND BAR, SOLID SURFACE KITCHEN COUNTERTOPS WITH UNDER MOUNT SINK, SOLID SURFACE SINK COVERS, STOVE COVER, RESIDENTIAL GOOSE NECK FAUCET W/PULOUT SPRAYER, RAISED PANEL CABINET DOORS W/RESIDENTIAL HIDDEN HINGES, SKYLIGHT OVER SHOWER, 6 GAL. G/F DSI WATER HEATER, PLEATED NIGHT SHADES, ELECTRIC FIREPLACE, HIDE-A-BED SOFA, 8 CU. FT. REFRIGERATOR AND QUILTED BUNK MATS, (WHERE APPLICABLE).

EXTERIOR LUXURY PACKAGE: 15K AIR CONDITIONER, REAR ELECTRIC STABILIZER JACKS, ELECTRIC FRONT LANDING GEAR WITH SNAP PINS, ELECTRIC AWNING WITH LED LIGHT BAR, OUTSIDE SPEAKERS, LARGE FOLDING ASSIST HANDLE, 12V BATTERY DISCONNECT SWITCH, BLACK TANK FLUSH, OUTSIDE SHOWER W/ 15' SPRAYER HOSE, BUILT IN UTILITY CENTER, FULLY ENCLOSED UNDERBELLY, FOLD DOWN BIKE RACK, SLAM LATCH BAGGAGE DOORS, ALUMINUM SPLIT SPOKE RIMS, DETACHABLE 50 AMP POWER CORD AND LED DOCKING LIGHTS.

				(0
	Ä	NET .	5	FIFTH'S
	CADET	SPORT	PILOT	Ē
APPLIANCES/EQUIPMENT		0)	ш.	ш.
Dometic, G/E Flush-Mount Refrigerator	Χ	Χ	Χ	X
Power Range Hood w/ Light	Χ	Χ	Χ	Х
Six Gallon G/E DSI Water Heater				
w/ Quick Recovery	X	X	X	X
Three Burner Range Top	X	X	Χ	X
Gas Oven with Piezo Ignition	X	Χ	Χ	X
Microwave Oven	X	X	X	X
20,000 BTU Furnace (Ducted 23'-26')	X	X	N/A	N/A
30,000 BTU Ducted Furnace (27' and Above)	Χ	Χ	Χ	X
13.5K Air Conditioning (Ducted ALL MODELS)	X	X	X	N/A
15K Air Conditioning (Ducted ALL MODELS)	0	0	0	X
Digital Wall Thermostat	X	X	X	X
Stereo CD/DVD with MP3/SD Card/USB				
Ports and Remote Control	X	X	X	X
BATH				
Fiberglass Tub/Shower	X	X	X	X
Adjustable Shower Head/Faucet	X	Χ	Χ	Χ
Lavatory Sink and Faucet	X	X	X	X
Wood Medicine Cabinet with Mirror	X	Χ	Χ	X
Thetford Commode with Foot Flush	Χ	Χ	Χ	Χ
Skylight in Tub/Shower	X	Χ	Χ	X
Monitor Panel	X	X	X	X
CONSTRUCTION				
Full Aluminum Cage Construction	X	Χ	Χ	Χ
Full Walk on Roof	Х	Х	Х	Х
Radius Roof with Aluminum Trusses				
16" on Center (82" of headroom)	X	Χ	Χ	Χ
3/8" Decking	Х	Χ	Χ	Χ
2" Laminated Sidewall (R9)	N/A	N/A	Χ	X
1-1/2" Laminated Sidewall (R7)	Χ	Χ	N/A	N/A
2" Laminated Floor (R9)	Х	Χ	Χ	Χ
Electric Powered Slide-Out Mechanism				
with/ Manual Override	X	X	X	X
ELECTRICAL				
Detachable 28', 30-amp Power Cord	X	Χ	Χ	NA
Detachable 28', 50-amp Power Cord	0	0	0	X
Outside TV Bracket	N/A	X	X	X
Cable Connection on Door Side	X	X	X	X
55 amp Converter with Charger	Х	X	Х	X
Exterior 120 volt Recept	X	X	X	X
Patio Light with Amber Lens	X	X	X	X
Hitch Light	Х	Х	Х	X
Pass Thru Storage Light	X	X	X	X
12-volt Interior Lighting	X	X	X	X
120-volt GFI Protected Circuit Safety	X	X	X	X
Cable & Satellite Ready	X	X	X	X
EXPANDABLE BEDS				
Attached Vinyl Weathershield Tent(s)	Х	N/A	N/A	N/A
Automotive Rubber Gasket		1 4/ / 1	14//1	. 1//
and Compression Latches	Χ	N/A	N/A	N/A
Quilted Bunk Cushions	X	N/A	N/A	N/A
Radius Door w/ Hinge	X	N/A	N/A	N/A
1,000# Capacity	X	N/A	N/A	N/A
.,			,, ,	. 1// 1

STANDARDS AND OPTIONS

_				
			_	
	-	—		တ္
	CADET	SPORT	7	FIFTH'S
	Ä	<u>A</u>	PILOT	<u> </u>
	0	S		ш
SAFETY				
Break-Away Switch	X	X	X	X
Fire Extinguisher	X	X	X	X
LP Detector	X	X	X	X
Smoke Detector Ground Fault Protected Electrical Circuit(s)	X	X	X	X
Dead-Bolt Door Lock	X	X	X	X
Safety Chains	X	X	X	N/A
CO ² Detector	X	X	X	X
Tinted Safety Glass	Χ	Χ	Χ	X
EXTERIOR				
One Piece Roof Membrane with 12 Year Warranty	~	V	V	V
Radius Corner Windows	X	-	X	
Flush Mount Outside Storage	^	^	^	^_
Compartment(s) w/ Rubber D-Seal	Χ	Χ	Χ	Χ
Flush Mount "Slam Latch" Outside Storage				
Compartment(s) w/ Rubber D-Seal	N/A	N/A	Χ	X
Self-Storing Double Entrance Step(s)	X	X	Χ	N/A
Self-Storing Triple Entrance Steps (Some models)	X	X	X	X
Butyl Tape Sealant on Seams	X	X	X	X
Combination Entrance/Screen Door w/ Dead-Bolt Lock	~	V	V	V
Designer Exterior Graphics	X	X	X	X
20# LP tanks w/ Molded Cover	X	N/A	N/A	N/A
30# LP tanks w/ Molded Cover	N/A	X	X	X
Enclosed Underbelly	Ö	Х	N/A	N/A
Heated Enclosed Underbelly (Select models sport)	N/A	Χ	Χ	X
Extended Drip Rail and Down Spout	X O	X	X	X
Electric Awning w/ Adjustable Rain Dump				
Manual Awning	X	N/A	N/A	N/A
LED Awning Light Heavy Duty Scissor Jacks	X	X	X	X N/A
Omni-Directional TV Antenna	X	X	X	X
Dual Battery Rack	X		X	
4" Square Bumper w/ Sewer Hose Storage	X X	X	X	X
Outside Shower	Χ	X	X	X
Spare Tire w/ Carrier	X	X	X	X
INTERIOR				
Deep Double-Bowl Kitchen Sink				
w/ High Rise Faucet	Χ	Χ	Χ	X
Knife Block Behind Stove	X	X	X	X
Panoramic Galley Window	Χ	Χ	Χ	X
Valances with Mini-Blinds	X	X	N/A	N/A
Designer Carefree® Flooring Solid Lumber Core Cabinet Fronts Assembled	X	X	X	X
Solid Lumber Core Cabinet Fronts Assembled	Х	Х	Х	X
w/ Screws Residential Style Cabinet Doors				
w/ Concealed Hinges	X	Χ	Χ	X
Power Range Hood with Light	X	X	X	X
Residential Style Wood Drawers				
w/ Ball Bearing Glides In-Floor Heat Ducts (Where available)	X	X	X	X
In-Floor Heat Ducts (Where available)	N/A			
82 1/2" Interior Height	X	X	X	X
80# Gas Bed Struts (Queen beds) Adjustable Shelves in Pantry (Where applicable)	X	X	X	
E-Z Glide Dinette Table	N/A	X	X	X
Ceiling Light Switch at Entrance Door	X	X	X	$\frac{\hat{x}}{x}$
60x80 Queen Beds	X	X X	X	X
Screwed & Glued Cabinetry	X	Χ	X	X
Sink Cover(s)	<u> </u>	<u> </u>	X	X X X
Stove Cover	O NI/A		X	<u>X</u> _
Shaw® r2x Stain and Soil Resistant Carpet	N/A			X

	CAL	SPC	- Fi	뜶
PLUMBING				
Black Tank Flush	Χ	Х	X	X
Color-Coded Water Lines	X	X	X	X
Copper Gas Lines, Double Flared	X	Х	X	X
Rotocast Holding Tanks, Underfloor	Х	Х	Χ	X
Rotocast Fresh Water Tank, Underfloor	Χ	Χ	Χ	X
Demand Waterpump, 12-volt	Χ	X	Χ	X
City Water Fill	Χ	Χ	Χ	X
Gravity Water Fill	Χ	Χ	Х	X
Water Heater Bypass Kit	Χ	Χ	X	X
Winterization Kit	Χ	Χ	Х	X
RUNNING GEAR				
Super-Lube Hubs	X	X	X	X
Galvanized Steel Wheel Wells	X	X	X	X
Equa-Flex Suspension System (N/A SC-191T)	0	0	0	0_
Leaf Spring Axle(s)	X	X	X	X
Radial Trailer Tires	X	X	X	X
Nev-R-Adjust® Electric Brakes, All Wheels	X	X	X	X
Tough, Powder Coated Frame	Х	X	X	X
2-5/16" Coupler	X	X	X	N/A
205/75/R14C Tires (Model specific)	X	X	N/A	N/A
225/75/R15D Tires (Model specific)	X	X	X	X
SURVEYOR OPTIONS		.,		

X = STANDARD EQUIPMENT, O = OPTIONAL, ILP= INTERIOR LUXURY PACKAGE ELP= EXTERIOR LUXURY PACKAGE N/A = NOT APPLICABLE



Interior Luxury Package

Serta® Mattress

SC226RBDS)

Power Tongue Jack

Aluminum Wheels

Dyson Cordless Vacuum

Fireplace

Exterior Luxury Package 15K Air Conditioner IPO 13.5 BTU A/C

Jensen 32" LED TV (N/A Expandables) Jensen 39" LED TV

Hide-A-Bed Sofa (Select models) Arctic Package (12V heat pads)

Slide-Out Awning Topper(s)
CO² Detector (Required in all models)
Power Stabilizer Jacks

Detachable 28', 50-amp Power Cord

Two (2) Bar stools (SC291BHSS, SV27RBS, SV34RLDS & SVF278RLDS)
8' cu. ft. Refer (N/A SV32RETS)

Pleated Night shades Roof Ladder (N/A SC192T, SC225T, SC224T &

Raised Panel Refer Door Inserts (Std. SV32RETS)

For Details on Surveyor's complete warranty program, see your Surveyor dealer. Surveyor offers the following additional limited warranties to the original purchasers. Consult written warranty for details.

- Twelve year roof membrane warranty
 Two year fiberglass warranty
- 3. Two year axle warranty
- 4. One year bumper to bumper warranty
- 5. Available second-year warranty



JAVA



SADDLE

N/A ILP O

N/A

ILP

N/A

o

ELP

N/A

0

N/A

0

0

Ō N/A

0 N/A

0



PEBBLE









PRE-DELIVERY INSPECTION FACILITY

20,000 square feet of quality assurance. The bare essentials for a premium product. This state-of-the-art facility gives immediate daily feedback to production for quality assurance in every unit built.





Forest River, Inc. encourages our customers to purchase their Forest River products from a local dealership whenever possible for the following reasons:

- Forest River, Inc. dealers are independently owned and operated businesses so priority service and scheduling is at their discretion and is often provided to customers that purchased their unit at that dealership.
- Purchasing locally allows customers to establish meaningful relationships with a dealer, enhancing the RV experience through assistance with product questions, user tips or RV regulations for your state or country, and much more!
- 3) Canadian customers must meet requirements to bring an RV purchased out of the country to their home. These requirements may involve additional inspections and certifications, taxes and fees. Your local Canadian Dealer is a professional at meeting these requirements.
- 4) Scheduling timely warranty repairs and adjustments through a local dealership provides far greater flexibility and convenience to you, the customer!

It is the goal of Forest River, Inc. that all of our RV owners fully enjoy the RV experience and that customer satisfaction meets or exceeds their expectations!



Learn More

Scan this barcode using a QR Reader on your smart phone to learn more about Forest River.



Forest River, Inc. 2405 Century Dr. Goshen, IN 46528 (574) 642-3119 www.forestriverinc.com/surveyor www.forestriveraccessories.com

FREE MEMBERSHIP to Forest River Owners' Group
www.forestriverfrog.com

All specifications contained herein are based on the latest product information at time of printing. Forest River reserves the right to make changes in colors, materials, equipment and specifications at any time without notice and assumes no responsibility for any errors in this brochure. The pictures in this brochure may show props and optional equipment. PLD918