





Thank you for taking the time to consider Livin' Lite in your search for your family's recreational vehicle. Camping for me is about having a great time in the outdoors. It's about sitting around the campfire and making s'mores. And most importantly, it's about quality time spent with family. I believe our team of designers, engineers and builders in Wakarusa, Indiana produce the highest quality and most value-packed toy haulers available today that <u>can be towed by the SUV or truck you already own</u>. With Quicksilver VRV Toy Haulers, you will find ultra lite weight, all-aluminum construction, block foam insulation and composite wallboard throughout each and every model. Not a stitch of wood to mildew, warp or rot anywhere at anytime. In fact, Quicksilver VRV is known to be one of the most environmentally friendly RVs you will come across,

boasting of 98% recyclable materials yet <u>built to last for generations</u>. It is this type of forward-thinking and ingenuity along with a commitment to customer satisfaction that has earned Livin' Lite the honor of being named one of the Top 500 Fastest Growing Privately Owned Companies in the country by *INC. magazine* three years in a row...and counting. I encourage you to check out the competition and compare. I believe you'll find the strength and durability of Quicksilver VRV to be unrivaled in the ultra lightweight toy hauler market.

Sincerely,

Scott Tuttle *Livin' Lite Founder*

Quicksilver VRV Ultra Lightweight Toy Hauler Standards

All Tubular Aluminum Construction Aerodynamic Front Profile Exterior Graphics Package Independent Torsion Suspension 2 Electric Brake Axles Aluminum Mag Wheels Fully Insulated Sidewalls and Roof All Aluminum Cabinetry Fire Extinguisher & Smoke Detector 12V&110V Electrical Outlets Hehr Tinted Windows and Screens Combo LP & CO Detector Four Stabilizer Jacks Exterior Entrance Step Spring Balanced Ramp Door (No Cables or Head Spring) Choice of Faux or Diamond Plate Gray Azdel Wallboard Side Entry Door (Screen and/or Window Optional) Lighted, Molded License Plate Cover Safety Chains





Quicksilver VRV Ultra Lightweight Toy Hauler Options

LP Package: Refer, Furnace, Water Heater, Range, Tank (Includes Refer Cabinet)

AM/FM/IPOD Stereo w /Antenna 4 Speakers Inside & 2 Speakers Outside

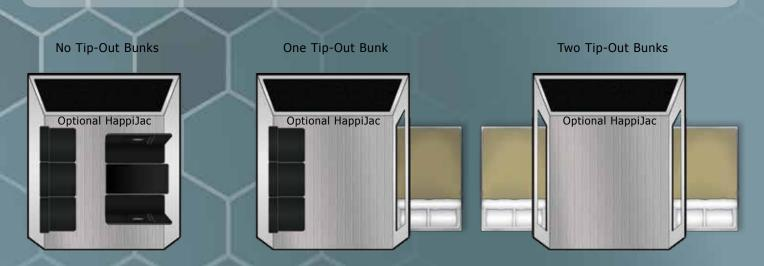
13.5 BTU Low Profile Penguin AC
9.2 BTU Low Profile AC (Runs on 2KW Generator)
19" Flat Screen TV w/ Swivel Bracket & Outlet Dry Bath (most models)
Fold-Up Furniture (Sofa-Bed and/or Dinette-Bed) HappiJac Power Benches and/or Bed
Exterior Shower with Flexible Hose & Sprayer
E-Track Flooring (D-Rings Standard)
Helmet Racks or Overhead Cabinets
Lizardskin Spray on Floor Insulation
Camo Pkg - Ext Tents and Black Trim

Pull Down Rear Screen Screwless Exterior Off Road Package Awning **Digital TV Antenna** Black Exterior Trim Pkg **Removable Carpet Mats** Custom Ext. Paint Color **Custom Cabinetry Color** Windows with Blinds **Custom Rims Custom Designed Interiors** Porta Potty for Closet Surge Brakes High Powered Fan/Vent Foxworthy Edition



The Quicksilver VRV is All About Flexibility!

There are a number of different sleeping options available on every QS VRV floorplan. You can choose from the selection of Tip-Out Bunk options illustrated below available in a standard 46"x 80" or as a Queen 56"x 80". In addition to adding fold-up Sofa/Bed or Dinette/Beds, every model is also available with optional HappiJac Power Beds or Sofa/Beds.





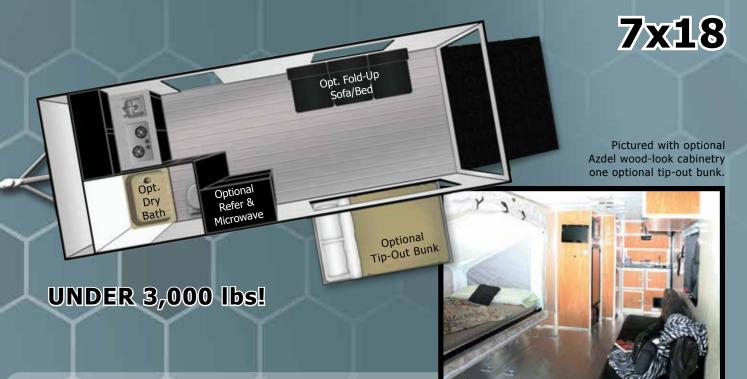
Box Length: 15'-0" Overall Length: 18'-5" Overall Width: 7'-6" Height w/AC: 9'-9"

6x15 Specifications

GVWR: 4,400 lbs. Dry Weight: *2,300 lbs. Load Capacity: *2,100 lbs. Hitch Weight: 420 lbs.

*Weights based upon standard equipment. Options will add weight.

Tire Size: 15" [†]Grey Water: 13 Gal. [†]Black Water: 13 Gal. [†]Fresh Water: 38 Gal. [†]With Optional Bath.



7x18 Specifications

Box Length: 18'-0" Overall Length: 22'-0" Overall Width: 8'-5" Height w/AC: 9'-9"

GVWR: 7,000 lbs. Dry Weight: *2,950 lbs. Load Capacity: *4,050 lbs. Hitch Weight: 420 lbs.

*Weights based upon standard equipment. Options will add weight.

Tire Size: 15" [†]Grey Water: 28 Gal. [†]Black Water: 13 Gal. [†]Fresh Water: 38 Gal. [†]With Optional Bath.



Tubular Aluminum Frame Will not rust like typical steel frames.

Inter-Locking Aluma-Plank[®] Floor Deck Will not rot, sag or soften like typical plywood floor decking.

> **Tubular Aluminum Sidewalls** Will not bow or rot away like wood.

Lightweight. Strong Will NOT mildew, rust, I Designed to stand the t

Aluminum Skinned Exterior Sidewalls Rigid durability that offers the option of colors.

Diamond Plate Aluminum Rockguard and Trim Package Protection that adds a great look to the exterior of the camper.

Tubular Aluminum Bed, Dinette & Cabinet Framing Water resistant and will not rot away like typical wood bases

Durable. ot or warp. est of time.

Aluminum Skinned Cabinetry Will not mildew, warp or rot like typical wood panel cabinets.

Finished Aluminum Cabinet Doors Will not rot, swell or sag like typical "presswood" doors.





ONLY 3,200 lbs!

Opt. Dry Bath

Box Length: 18'-0" Overall Length: 22'-0" Overall Width: 8'-5" Height w/AC: 9'-9"

8.5x18 Specifications

GVWR: 7,000 lbs. Dry Weight: *3,200 lbs. Load Capacity: *3,800 lbs. Hitch Weight: 650 lbs.

*Weights based upon standard equipment. Options will add weight.

Tire Size: 15" [†]Grey Water: 28 Gal. [†]Black Water: 13 Gal. [†]Fresh Water: 43 Gal. [†]With Optional Bath.

Optional Refer & Microwave

Pictured with one optional tip-out bunk.

Optional Tip-Out Bunk

Optional Tip-Out Bunk



Pictured with optional silver aluminum cabinetry two optional tip-out bunks.

UNDER 4,000 lbs!

Optional

Refer &

Microwave

Opt. Fold-Up Dinette/ Bed w/ Portable Table

> Opt. Fold-Up Sofa/Bed

Box Length: 22'-0" Overall Length: 26'-0" Overall Width: 8'-6" Height w/AC: 9'-9"

8.5x22 Specifications

GVWR: 8,000 lbs. Dry Weight: *3,950 lbs. Load Capacity: *4,050 lbs. Hitch Weight: 650 lbs.

*Weights based upon standard equipment. Options will add weight.

Opt.

Dry

Bath

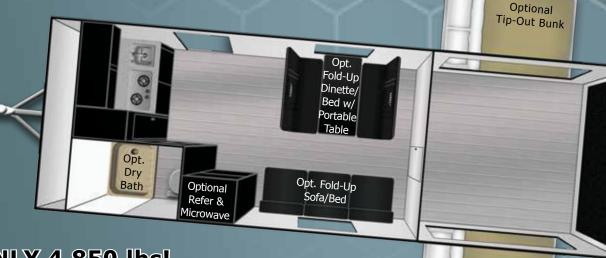
Tire Size: 15" [†]Grey Water: 28 Gal. [†]Black Water: 13 Gal. [†]Fresh Water: 43 Gal. [†]With Optional Bath.

Optional HappiJac

Power Bed







ONLY 4,850 lbs!

Box Length: 26'-0" Overall Length: 30'-0" Overall Width: 8'-6" Height w/AC: 9'-9"

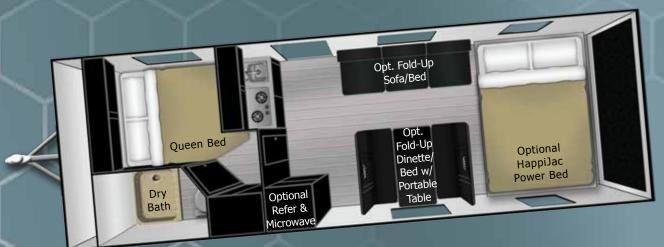
8.5x26 Specifications

GVWR: 10,000 lbs. Dry Weight: *4,850 lbs. Load Capacity: *5,150 lbs. Hitch Weight: 720 lbs.

*Weights based upon standard equipment. Options will add weight.

Tire Size: 15" [†]Grey Water: 28 Gal. [†]Black Water: 13 Gal. [†]Fresh Water: 43 Gal. [†]With Optional Bath. Optional Tip-Out Bunk

8.5x26 FBD



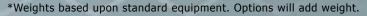
UNDER 5,000 lbs!

8.5x26 FBD Specifications

Box Length: 26'-0" Overall Length: 30'-0" Overall Width: 8'-6" Height w/AC: 10'-4"

GVWR: 10,000 lbs. Dry Weight: *4,999 lbs. Load Capacity: *5,001 lbs. Hitch Weight: 720 lbs.

Tire Size: 15" Grey Water: 28 Gal. Black Water: 13 Gal. Fresh Water: 43 Gal.





When you go camping, you want to truly get away and spend time relaxing with friends and family - NOT maintaining a camper. At Livin' Lite, we are proud to work with top suppliers to give you a worry-free camping experience today and for years to come.



Quicksilver VRV	6x15	7x18	8.5x18	8.5x22	8.5x26	8.5x26 FBD
Box Length	15'-0"	18'-0"	18'-0"	22'-0″	26′-0″	26′-0″
Overall Length	18'-5″	22′-0″	22′-0″	26'-0"	30′-0″	30'-0″
Overall Width	7′-6″	8′-5″	8'-6″	8'-6″	8'-6"	8'-6″
Height (w AC)	9'-9″	9'-9″	9'-9"	9′-9″	9′-9″	10'-4″
GVWR (lbs.)	4,400	7,000	7,000	8,000	10,000	10,000
*Dry Weight (Total)	2,300	2,950	3,200	3,950	4,850	4,999
*Load Carry Cap.	2,100	4,050	3,800	4,050	5,150	5,001
*Hitch Weight	420	420	650	650	720	720
Tire Size	15″	15″	15″	15″	15″	15″
**Sleeping Capacity	4	4	4	6	6	8
[†] Gray Water	13	28	28	28	28	28
[†] Black Water	13	13	13	13	13	13
[†] Fresh Water	38	38	43	43	43	43
Bath Type	Wet	Dry	Dry	Dry	Dry	Dry

*Weights based upon standard equipment. Options will add weight.

**Max sleeping capacity is with all available options.

[†]With Optional Bath.

All illustrations and specifications contained in this literature are based on the latest product information available at the time of publication. Images may show options which are not included with the base price of a model. Due to our commitment to continuous product improvement, we reserve the right to make changes to components, standards, specifications, and materials without notice or obligation to Livin Lite Recreational Vehicles. ND.1112.SP

All Aluminum, Ultra Lightweight Camper with Floorplans Starting at Under 2300 lbs.

Made of 98% Recyclable Material

A Full 6'-8" of Interior Headroom (7'-2"+ Available)

Offroad Package and Custom Paint Colors Available on Every VRV Model

Your Authorized Livin' Lite Dealer:



