

Earth



Monte Carlo



Coastal



Wave



Global



Mink



Logic







# Milan Metal



### **Optional Upgrades**

	20FBUS	22FBUS	23RGS	24BHS	26RLS
100 Gal Fresh Water IPO 50 Gal	X	Χ	X	Χ	X
15,000 BTU A/C IPO 13,500	X	Χ	Χ	Χ	X
6 Gal Gas/Elec/DSI WH IPO Std	X	Χ	X	Χ	X
Black Tank Flush	Х	Χ	X	Χ	Χ
Chrome Rims IPO White	Х	Χ	X	Χ	X
CO Detector (Mandatory)	X	Χ	Χ	Χ	Χ
CSA Canada	Х	Χ	X	Χ	Χ
Double Insulation in Roof	X	Χ	Χ	Χ	X
Electric Awning IPO Std	X	Χ	Χ	Χ	Χ
Enclosed/Heated Carriage	Х	Χ	X	Χ	N/A
Enclosed/Heated Tanks	N/A	N/A	N/A	N/A	Χ
Exterior TV Bracket & Hookups	X	Χ	Χ	X	X
Free Standing Dinette	X	Χ	Χ	Χ	Χ
Front power Jack	X	Χ	Χ	Χ	Χ
Ladder w/Walk on Roof	Х	Χ	Χ	Χ	Χ
Large TV Living Room	X	Χ	X	Χ	X
Large TV Bedroom	N/A	N/A	X	N/A	Χ
Medicine Cabinet (Plastic)	X	Χ	X	Χ	X
Outside Speakers	X	Χ	X	Χ	X
Sky Light over shower	X	Χ	X	X	Χ
Sliding Glass Tub Door	N/A	N/A	Χ	Χ	N/A
Spare Tire w/Carrier	X	Χ	Χ	Χ	X
Swing-a-way Grab Handle	X	Χ	X	Χ	X
2nd Swing-a-way Grab Handle	N/A	N/A	X	N/A	Χ
Thermo Pane Windows	X	Χ	X	Χ	X
Winterize	X	Χ	X	Χ	X
X-Large 8 Cubic Refrigerator	N/A	N/A	N/A	Х	X
X-Large TV Living Room	N/A	N/A	N/A	Χ	Χ





### **Standard Features**

Mesa/Yoder Metal Siding 13,500 BTU A/C 15" Wheels & Tires 18,000/25,000 BTU Furnace 4 Stab Jacks Drawers Under Dinette Doorside Flood Light 6 Gal DSI Water Heater Awning Battery Disconnect Dual LP Bottles W/Cover Triple Entry Step
Plumbed for Exterior BBQ Hook Up
Screwed Together Face Frames
Double Door Refer
Large Pass Through Storage
Microwave
Powder Coated Chassis
Radius Entry Door
Stereo AM/FM/CD
Sky Light Over Tub/Shower
Tinted Windows

Outside Shower TV Antenna Pleated Shades Flush Floor Slides Folding Entry Assist Handle





### 18CKLSG 22CKRB



### 22CKLSG





### 24LSBHG





### Standard Features

13.5 BTU A/C 15" Wheel & Tires 18 BTU Furnace 3-Burner Cook Top w/Piezo Igniter w/Oven 6 Gal Attwood Water Heater Microwave Awning Battery Disconnect Dual LP Bottles Entry Step Single EPS Foam R-11 Insulation Walls and Floor

Plumbed for Exterior BBQ Hook-Up Large Pass Through Stor-Large Refergerator Coated Chassis Radius Entry Door Stereo AM/FM/CD Tinted Windows Ultra Light Chassis Range Hood

Fiberglass Laminated Aluminum-Frame Walls Fiberglass Laminated Aluminum-Framed Floor Two (2) Stabilizer Jack Rear



**Optional Upgrades** 

	18CKLSG	22CKRBG	22CKLSG	24LSBHG
2 Front Stabilizer Jacks	X	Χ	Χ	Χ
6 Gallon DSI Water heater	Х	Χ	Χ	X
Black Tank Flush	Χ	Χ	Χ	Χ
Chrome Rims IPO White	X	Χ	Χ	Χ
CO Detector (Mandatory)	X	Χ	Χ	Χ
CSA Canada	X	Χ	Χ	Χ
Double Door Refrigerator	X	Χ	Χ	Χ
Double Entry Step	X	Χ	Χ	Χ
Double Insulation in Roof	X	Χ	Χ	Χ
Dual 30 lbs LP Tanks IPO Dual 20	X	Χ	Χ	Χ
DVD Player	X	Χ	Χ	Χ
Electric Awning IPO STD	X	Χ	Χ	Χ
Enclosed/Heated Tanks	Х	Χ	Χ	Χ
Exterior TV Bracket & Hookups	X	Χ	Χ	Χ
Front Window w/OH Cabinet	X	Χ	Χ	Χ
Medicine Cabinet (Plastic)	X	Χ	Χ	Χ
Outside Shower	X	Χ	Χ	Χ
Outside Speakers	X	Χ	Χ	Χ
Pleated Shades	X	Χ	X	Χ
Sky Light Over Tub / Shower	X	Χ	Χ	Χ
Sliding Glass Tub Door	N/A	N/A	N/A	Χ
Spare Tire w/Carrier	X	Χ	Χ	Χ
Thermo Pane Windows	X	Χ	Χ	Χ
Tub Surround	Х	Χ	Χ	Χ
TV Antenna	Х	Χ	Χ	Χ
TV Living Room	X	Χ	Χ	Χ
Winterize	X	Χ	X	Χ
Performance Pack	X	Χ	Χ	Χ
Double Door Refrigerator				

Skylight Over Tub

2 Front Stabilizer Jacks

DSI Water Heater

Spare tire

Outside Speakers

Black Tank Flush

Chrome Rims TV Antenna

Cable Hook Up

LP Cover

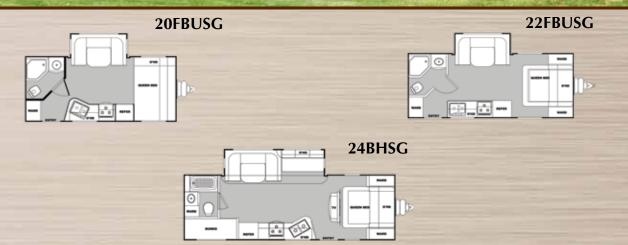
Performance Pack Will Supersede Standard Build Options





### **Optional Upgrades**

	20FBUSG	22FBUSG	24BHSG
100 Gal Fresh Water IPO 50 Gal	Х	Χ	Χ
15,000 Btu A/C IPO 13.5	Х	Χ	Χ
6 Gal Gas/Elec/DSI WH IPO Std	Х	Χ	X
Black Tank Flush	Х	Χ	Χ
CO Detector (Mandatory)	Х	Χ	Χ
CSA Canada	X	Χ	Χ
Deluxe Sound System	Х	Χ	Χ
Double Insulation in Roof	Х	Χ	X
Electric Awning IPO Std	X	Χ	X
Enclosed Heated Tanks	X	Χ	Χ
Exterior TV Bracket & Hookups	Х	Χ	Χ
Front Power Jack	Х	Χ	X
Ladder w/Walk on Roof	X	Χ	Χ
Outside Speakers	X	Χ	X
Sky Light Over Tub / Shower	X	Χ	Χ
Sliding Glass Tub Door	N/A	N/A	Χ
Spare Tire w/Carrier	X	Χ	Χ
Swing-a-way Grab Handle	Χ	Χ	X
Thermo Pane Windows	Х	Χ	X
Winterize	Х	Χ	Χ
X-Large TV Living Room IPO Std	Х	Χ	Χ
X-Large 8 Cubic Refrigerator	N/A	N/A	X





Halogen Light Package

13.5 BTU A/C 15" Chrome Rims 2 Drawers Under Dinettes 6 Gal DSI Water Heater Awning
Ball Bearing Drawer Glides
Deluxe Slide-Trim Dual 30Lb LP Bottles w/Cover Exterior BBQ Hook-Up Fiberglass Laminated Aluminum Frame Walls Four (4) Stabilizer Jacks

Large Double Door Refer Large Oven w/Cooktop & Piezo ignition Microwave Outside Shower Pleated Shades Powder Coated Chassis Radius Entry Doors Scare Light Stereo AM/FM/CD/DVD Combo Tinted Windows Tub Surround

TV Antenna w/Cable Hook-Up

TV w/Remote Water Purification System EPS Foam R-11Insulation Walls and Floor R22 Roof Folding Entry Assist Handle



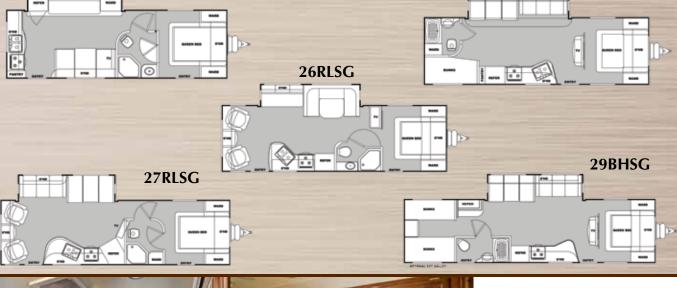


## Milan Series

Optional Upg	irades
--------------	--------

	25RKSG	26BHSG	26RLSG	27RLSG	29BHS0
10 Gal Gas/Elec/DSI WH IPO Std	Х	Х	Х	X	X
10 Gallon DSI Water heater	X	Х	Χ	Х	X
100 Gal Fresh Wtr IPO 50 Gal	X	Χ	Χ	X	X
15,000 BTU A/C IPO 13,500	Х	Χ	Χ	Х	X
6 Gal Gas/Elec/DSI WH IPO STD	X	Χ	Χ	X	X
Aluminum Wheels IPO Chrome	Х	X	Χ	X	X
Black Tank Flush	X	Х	Χ	X	X
Central Vacuum System	Х	Χ	Χ	Х	X
CO Detector (Mandatory)	Х	Χ	Χ	X	X
CSA Canada	X	Χ	Χ	Х	Х
Deluxe Sound System	X	X	X	Х	X
Double Insulation in Roof	X	Χ	Χ	Х	X
Electric Awning IPO Std	X	X	X	X	Х
Enclosed/Heated Carriage	Х	X	Х	Х	X
Exterior TV Bracket & Hookups	Х	Х	Х	Х	Х
Electric Fireplace	N/A	Х	N/A	Х	Х
Free Standing Dinette	N/A	Χ	X	X	X
Front power Jack	Х	Χ	Χ	Х	Х
Hide-a-Bed	N/A	Χ	Χ	Х	X
Ladder w/Walk on Roof	Х	Χ	Χ	Х	X
Outside Speakers	Х	Х	X	Х	Х
Sky Light Over Shower / Tub	Х	Χ	Χ	X	X
Solid Surface Counter Top w/Covers	Х	Х	Х	Х	X
Spare Tire w/Carrier	X	Χ	Χ	X	X
Swing-a-way Grab Handle	X	Х	Χ	Х	X
2nd Swing-a-way Grab Handle	X	N/A	Χ	Х	X
Thermo Pane Windows	Х	Χ	Χ	Х	X
TV Bedroom	X	N/A	X	X	N/A
U-Shaped Dinette	Х	Х	STD	Х	X
Winterize	X	X	Х	X	X
X-Large TV Living Room IPO Std	X	Χ	Χ	X	X
X-Large 8 Cubic Refrigerator	Х	X	X	Х	Х
Outside Kitchen	N/A	N/A	N/A	N/A	X
Cooktop w/ 2 Burners					
C II C: 1 /F /					

Outside Kitchen
Cooktop w/ 2 Burners
Galley Sink w/ Faucet
Refrigerator
Overhead
3 Drawer Base Cabinet



25RKSG

### **Standard Features**

26BHSG

010

13.5 BTU A/C
15" Chrome Rims
2 Drawers Under Dinettes
6 Gal DSI Water Heater
Awning
Ball Bearing Drawer Glides
Deluxe Slide Trim
Deluxe Sliding Pantry
Dual 30 Lb LP Bottles w/Cover
EPS Foam R-11Insulation Walls
Insulation Floor R22 Roof
Plumbed for Exterior BBQ Hook-Up

Fiberglass Laminated Aluminum Framed Walls
Flood Light DS
Four (4) Stabilizer Jacks
Halogen Light Package
Large Double-Door Refergerator
Large Oven w/Cooktop
& Piezo Ignition
Microwave
Outside Shower
Pleated Shades
Powder Coated Chassis

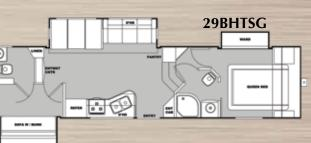
Radius Entry Doors Stereo AM/FM/CD/DVD Combo Tinted Windows Tub Surround TV Antenna w/Cable Hook-Up TV w/Remote Water Purification System Folding Entry Assist Handle





Optional Upgrades	29BHTSG	29RLSSG	29RKSG	29RLTSG	37FL5SG	
10 Gal Gas/Elec/DSI WH IPO Std	Χ	Χ	X	Χ	Х	
100 Gal Fresh Wtr IPO 50 Gal	Х	Χ	X	Χ	Χ	
15,000 BTU A/C IPO 13,500	Х	Χ	X	X	Χ	
13,500 BTU A/C Bedroom	Х	Χ	X	Χ	Χ	
Black Tank Flush	X	Χ	Χ	Χ	Χ	
Central Vacuum System	X	Χ	X	Χ	Χ	
CO Detector (Mandatory)	X	Χ	X	Χ	X	
CSA Canada	X	Χ	Χ	Χ	Χ	
Deluxe Aluminum Wheels	Χ	Χ	X	Χ	Χ	
Deluxe Sound System	X	Χ	X	Χ	X	
Double Insulation in Roof	Χ	Χ	X	Χ	Χ	
Electric Awnng IPO Std	Χ	Χ	X	Χ	Χ	
Electric Rear Stabilizer Jacks	X	Χ	X	Χ	X	
Enclosed/Heated Carriage	X	Χ	Χ	Χ	Χ	
Exterior TV Bracket & Hookups	X	Χ	X	Χ	Χ	
Electric Fireplace	N/A	Χ	X	Χ	Χ	
Free Standing Dinette	X	Χ	Χ	Χ	Χ	
Hide-a-Bed (N/A w/U-Dinette)	Χ	Χ	X	Χ	Χ	
Outside Speakers	Х	Χ	X	Χ	Χ	
Rear Ladder	X	Χ	X	Χ	Χ	
Solid Surface Counter Top w/Covers	X	Χ	X	Χ	Χ	
Spare Tire w/Carrier	X	Χ	X	Χ	Χ	
Thermo Pane Windows	X	Χ	Χ	Χ	Χ	
U-Shaped Dinette	Χ	Χ	X	N/A	STD	
Winterize	X	Χ	Χ	Χ	Χ	
3X-Large TV Living Room	N/A	N/A	X	Χ	Χ	
X-Large 8 Cubic Refrigerator	X	Χ	X	Χ	Χ	
Royal Package	Χ	Χ	X	Χ	Χ	
Solid Wood Bedroom Dresser Top	Black	Black	Black	Black	Black	
Glass Bowl Lavy	Brown	Brown	Brown	Brown	Brown	
Deluxe Lavy Faucet						
Solid Surface Lavy Top						









29RLTSG

29RLSSG

### Standard Features

10 Gal DSI Gas/Electric Water Heater 13.5 BTU A/C Bedroom 15.5 BTU Living Room A/C 16" Aluminum Rim's 2 Deluxe Chairs 50 Amp Service Black Water Tank Flush Deluxe Sony Sound System Deluxe Wood Slide-Out trim Electric Awning Electric Front Jacks EPS Foam R-11 Insulation

Walls & Floor R22 Roof Plubed for Exterior BBQ Hook-Up Heated Enclosed Underbelly Hide-a Bed Sofa Large TV in Bedroom Matching Sink Covers Outside Speakers Pleated Shades Porcelain Toilet Pull-Out Faucet Rear Stabilizer Jacks Folding Entry Assist Handle Skylight Over Shower

Solid Surface Galley Spare Tire Swing-A-Way Grab Handle Top Over Head Raised Panel Cabinet Doors Water Purifier Welded Aluminum-Framed Fiberglass w/FRT Cap Welded Aluminum Vacuum Bonded Floor 2XL Large TV Living Room

29RKSG







		11:4-1-	A ! -	F. 4	0.4		0	Disal	
Milan	GVWR	Hitch	Axle	Exterior	O.A.	Fresh Water	Gray	Black	LP
		Weight	Weight	Height	Length		Water	Water	Capacity
Milan Metal									
20FBUS	7000	500	4100	10'-8"	21'-5"	54 Gal. (+48 opt.)	50 Gal.	50 Gal.	60#
22FBUS	7000	500	4200	10'-8"	23'-11'	54 Gal. (+48 opt.)	50 Gal.	50 Gal.	60#
23RGS	7000	540	4320	10'-8"	27'-5"	54 Gal. (+48 opt.)	50 Gal.	50 Gal.	60#
24BHS	9000	605	5735	10'-8"	28'-1"	54 Gal. (+48 opt.)	50 Gal.	50 Gal.	60#
26RLS	9000	960	5060	10'-6"	29'-10"	54 Gal. (+48 opt.)	50 Gal.	50 Gal.	60#
20KL3	9000	900	3000	10-6	29-10	54 Gai. (+46 Opt.)	50 Gai.	50 Gai.	00#
Milan CK Series									
18CKLSG	7000	520	3480	10'-3"	22'-0"	54 Gal.	50 Gal.	50 Gal.	40#
22CKLSG	7000	400	3760	10'-3"	26'-3"	54 Gal.	50 Gal.	50 Gal.	40#
22CKRBG	7000	380	3580	10'-3"	23'-5"	54 Gal.	50 Gal.	50 Gal.	40#
24LSBHG	7000	680	4120	10'-3"	28'-4"	54 Gal.	50 Gal.	50 Gal.	40#
Milan Series									
20FBUSG	7000	540	4280	10'-8"	21'-5"	E4 Col (149 opt)	50 Gal.	50 Gal.	60#
	_	1		10-8	23'-11"	54 Gal. (+48 opt.)			
22FBUSG	7000	TBD	TBD			54 Gal. (+48 opt.)	50 Gal.	50 Gal.	60#
24BHSG	9000	TBD	TBD 5780	10'-6" 11'	28'-3" 28'-10"	54 Gal. (+48 opt.)	50 Gal. 40&40 Gal.	50 Gal.	60# 60#
25RKSG 26BHSG	9000	620 820	5780	11'	29'-9"	56 Gal. (+50 opt.)	40 Gal.	40 Gal. 40 Gal.	60#
26RLSG	9000	800	5100	10'-6"	30'-1"	56 Gal. (+50 opt.)	50 Gal.	50 Gal.	60#
27RLSG	9000	880	6100	11'	31'-4"	54 Gal. (+48 opt.) 56 Gal. (+50 opt.)	40 Gal.	40 Gal.	60#
29BHSG	9000	1100	6500	11'	34'-6"	56 Gal. (+50 opt.)	40 Gal.	40 Gal.	60#
290130	9000	1100	0300	11	34-0	30 Gai. (+30 opt.)	40 Gai.	40 Gai.	00#
Milan 5th									
29RLTSG	11500	TBD	TBD	12'-8"	33'-3"	56 Gal. (+50 opt.)	50 Gal.	40 Gal.	60#
29RKSG	11500	2120	8060	12'-8"	33'-10"	1 1	50&40 Gal.	40 Gal.	60#
29RLSSG	11500	2360	6660	12'-8"	33'-10"	56 Gal. (+50 opt.)	50 Gal.	40 Gal.	60#
29BHTSG	12500	2140	9700	12'-8"	35'-5"	· · · · · ·	50&40 Gal.	50 Gal.	60#
37FL5SG	14000	TBD	TBD	12'-8"	39'-10"	56 Gal. (+50 opt.)	50 Gal.	50 Gal.	60#



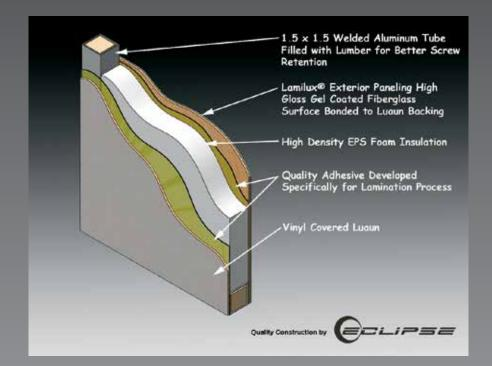
# BUY LOGALLY



Eclipse Recreation Vehicles Inc. strongly encourages our retail customer to purchase from their local dealership whenever possible

- Our Dealers are as a rule, independently owned and operated businesses. Dutside of those customers they personally sold products to, they are not contractually obligated to perform warranty service of Eclipse products that were purchased elsewhere. There may be an occasion that you would be required to return to the point of purchase to satisfy warranty requirements.
- Although many dealerships will eventually service products not purchased at their place of business, they will usually take care of their customers and other Eclipse customers who are traveling away from their local dealer as they would their own.
- Local purchases allow a customer to establish a relationship with a dealer close to home. This relationship provides the customer with a convenient location for service and support from a local dealer.
- The opportunity for a thorough inspection (PDI) and product orientation is an additional benefit of buying from your local dealer, further providing the opportunity for refresher courses and the ability to get questions answered much more conveniently.
- For our Canadian customer, there are also requirements which
  must be met to bring an RV purchased out of the country to their
  home. Although not insurmountable, these requirements may
  involve such things as additional inspections and verifications.
   Your local Canadian Dealer is a professional at meeting these
  requirements.

Eclipse Recreational Vehicles, Inc.'s goal is for all RV Owners to fully enjoy their RV experience. In light of this goal, and considering the advantages of buying local, we encourage you to be thorough when determining what product to purchase and which dealer to purchase it from, as both are key to your ultimate satisfaction and the realization of our dreams.









Manufactured by Eclipse Recreational Vehicles, Inc. 3016 Kansas Ave., #14, Riverside, CA 92507 951-684-6868 www.eclipservmfg.com

All product data, graphics and photography in this brochure were as accurate as possible at press time. Subsequent refinements during the model year may be evident in the actual product. Eclipse RV, Inc. reserves the right to change prices, colors, materials, equipment and specifications without notice – as well as to add, modify or discontinue models shown in promotional materials and/or on its website. Unloaded vehicle weight and carrying capacities will vary upon optional equipment.







Your Local Eclipse Dealer is