# SPIRIT and SPIRIT SILVER





• MCD solar/blackout shades

(Silver Package)

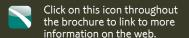
• Silver Package Upgrade

• Bunk beds (31H | 31HP)

• Available HDTVs

SPIRIT

# SPIRIT | SPIRIT SILVER







#### LET YOUR SPIRIT MOVE YOU

Experience the freedom of the open road in the modestly-priced, full-featured Class C Itasca Spirit. Bring the whole family and still rest comfortably with generous sleeping spaces, including a private bedroom and cab overhead bed. A large living area with an available HDTV and DVD player provides plenty of opportunities for fun and relaxation. Your Spirit has plenty of storage, including a large exterior

storage area for all your gear. Choose the Spirit® Silver loaded with upscale features and deluxe graphics that are sure to turn heads. Best of all, you'll have peace of mind knowing that your Itasca Spirit or Spirit Silver are built with the SuperStructure® construction you will only find from Winnebago Industries.®



RECOGNIZED QUALITY The RV Dealers Association bestows its annual Quality Circle Award based on dealer ratings to manufacturers that provide exceptional products, service and support. Only one manufacturer has received this award for seventeen consecutive years: Winnebago Industries.\*



#### BEST IN CLASS

See how Winnebago Industries takes motorhome design and function to the next level, and why we've earned the right to be called the Most Recognized Name in Motorhomes.®



Click on this icon throughout the brochure to link to more information on the web.



**Lower Entrance Step** is designed for easy access (Ford® Chassis) (Chevrolet® Chassis features a single pull-out step.)



**Above Door Storage** Stow a few more items with this extra storage shelf.



**HDTV** with a DVD player are included in Premier Package Upgrade.



**Radio/Rearview Monitor System** Listen to AM/FM radio or connect your iPod®/MP3 player to the 6" color, touch screen.





**U-Shaped Dinette** The 22R and 31K/31KP feature a roomy dinette that easily converts into a comfortable bed for guests.






You'll feel right at home in your Spirit watching your HDTV with a DVD player in the comfort of your leatherette dinette or sofa. Upgrade to the Spirit Silver Package (NA 22R/25B) for more plush living with Corian® countertops in the galley and MCD solar/blackout roller shades so you can control the level of light and privacy that you prefer.











Enjoy a home-cooked meal from your full-featured galley that includes a microwave oven, three-burner range, and vented range hood. The Spirit features a double-door refrigerator and Wilsonart® high-definition laminate countertops. With the Spirit Silver Package you can upgrade to Corian® countertops and also have a sink cover, a large double-door refrigerator with raised panel door inserts, and an optional three-burner range with an oven.





The walk-around queen bed (corner double bed in the 22R and 25B) will be a welcome escape after a day full of adventure. If you travel with kids, the bunk beds in the 31H/31HP could be the sleeping solution you've been looking for. A wardrobe in each model offers plenty of space for your clothes.









Multiple adjustment points in the cab seats will keep you comfortable during extended road trips. Add the available touch screen Radio/Rearview Monitor System for total command on the road. Enhance the style of your cab with the Spirit Silver Package that features a brushed aluminum dash appliqué. It also includes optional power mirrors with defrost and a sideview camera system.











A generous rear storage compartment provides extra storage capacity you won't find in many Class C motorhomes. For added style, select the premium high-gloss fiberglass exterior or choose the deluxe graphic design with taupe sidewalls that are available in the Spirit Silver Package. The available stainless steel wheel liners and a powered patio awning open up several entertaining options around the campsite.







Fiberglass Roof The one-piece fiberglass roof is backed by a 10-year limited parts-and-labor roof skin warranty.

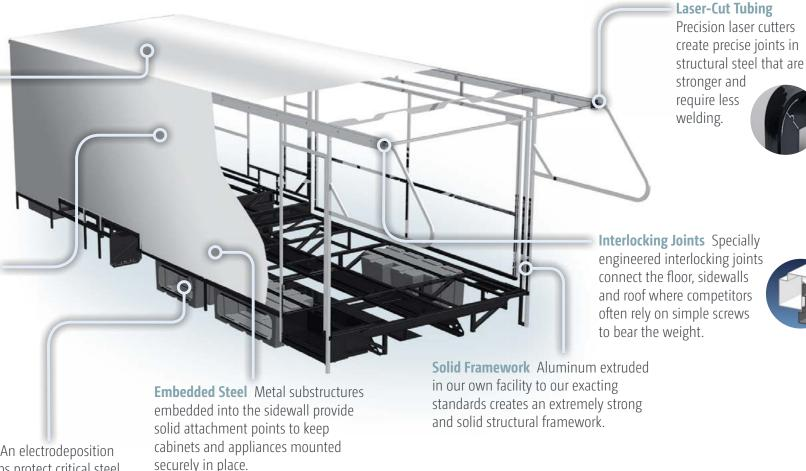
#### Rubber Can't Cut It

Rubber roofs used by competitors can streak and degrade over time.

#### Thermo-Panel® Sidewalls

By layering fiberglass and high-density block foam insulation with welded aluminum support structures, we create some of the industry's strongest, most durable and lightweight sidewalls.

**E-Coating** An electrodeposition coating helps protect critical steel components.





Every coach—from our smallest Class C to our largest diesel-pusher model—is built to Winnebago Industries'® legendary SuperStructure® construction standards. It's a process developed and refined over more than 50 years of building some of the strongest, most durable coaches in the industry.



**TESTING** Before rolling out of our factories, every coach undergoes an extensive 113-point inspection. Each coach also passes a high-pressure water test that simulates rain at a rate of 50-inches per hour to check for leaks. During the design process, our computer simulations, physical testing center, and rigorous test track ensure each model is built to last.

**DETAILS** At Winnebago Industries, we treat the features you can't see with the same care as the ones you can. Look in the access panels of some of our competitors' coaches and you'll see loose insulation and wires haphazardly strewn about. Winnebago Industries maintains a clean fit and finish throughout so your coach will last for the long haul.

# **BUILT IN-HOUSE** We extrude our own aluminum. We rotocast our own plastic components. In fact, we manufacture most of our own parts so they are designed to fit the space, rather than fitting the space to an awkward off-the-shelf component size.
























Visit BetterBuiltRVs.com to gain real insight into what goes into a Winnebago Industries motorhome.

# **TAKE A TOUR** We're proud of our processes, state-of-the-art facilities, and the people who make Winnebago Industries number one. We invite you to visit our complex in Forest City, lowa, for a first-hand look at the dedication and technology behind every motorhome we build.





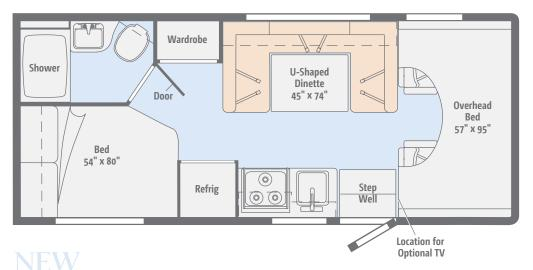






Dimensions shown are for sleeping space only and may vary due to styling differences. Dashed lines denote overhead storage areas. Floorplans and specifications are also available online at **Goltasca.com**.





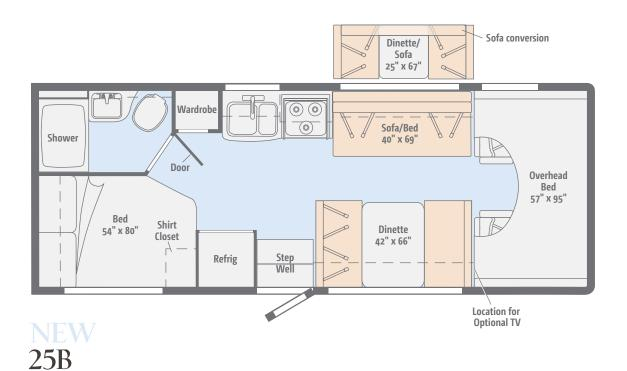
22R

Get a good night's rest in the comfortable rear corner bed and stow your belongings in the large wardrobe.



Dimensions shown are for sleeping space only and may vary due to styling differences. Dashed lines denote overhead storage areas. Floorplans and specifications are also available online at **Goltasca.com**.





With four sleeping spaces and a large rear storage compartment, there's no limit to where the 25B can take you.



Dimensions shown are for sleeping space only and may vary due to styling differences. Dashed lines denote overhead storage areas. Floorplans and specifications are also available online at **Goltasca.com**.



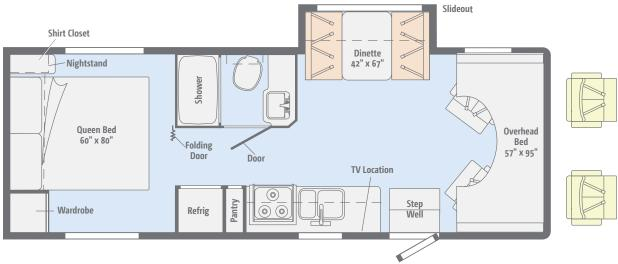




Leatherette Cab Seats with Silver Package Upgrade

Leatherette

Vinyl



This floorplan features a slideout dinette, private bath, and a walk-around queen bed.



Dimensions shown are for sleeping space only and may vary due to styling differences. Dashed lines denote overhead storage areas. Floorplans and specifications are also available online at **Goltasca.com**.





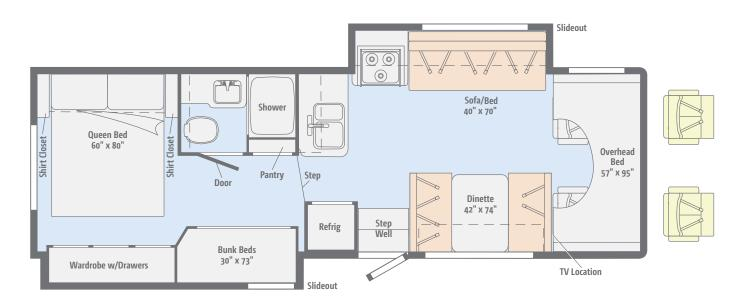


Leatherette Cab Seats with Silver Package Upgrade

lab Leathe ver

Leatherette

Vinyl



NEW 31H|31HP

A roomy lounge, bunk beds, and a walk-around queen bed make this floorplan ideal for the traveling family.



Dimensions shown are for sleeping space only and may vary due to styling differences. Dashed lines denote overhead storage areas. Floorplans and specifications are also available online at **Goltasca.com**.



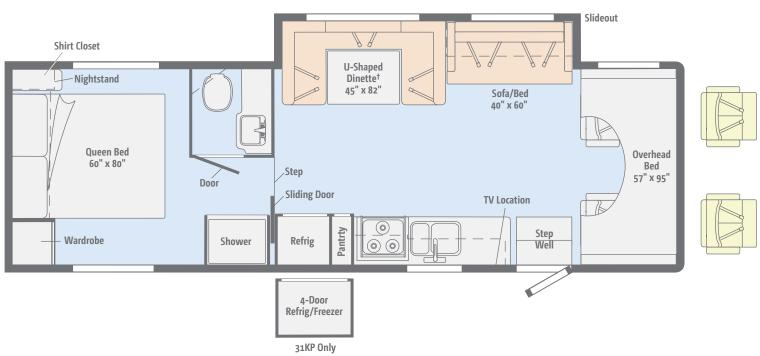




Leatherette Cab Seats with Silver Package Upgrade

Leatherette

Vinyl





The U-shaped dinette allows the entire family to gather around for meals, conversation, or game night.



Choose from three fabric collections. Select Forest Cherry or Coffee-Glazed Vienna Maple Cabinetry with the Spirit, each with Satin Nickel hardware. Choose from Coffee-Glazed Vienna Maple or Coffee-Glazed Honey Cherry with the Spirit Silver Package upgrade.

# Coastal





Forest Cherry (Spirit only)



Coffee-Glazed Vienna Maple



Coffee-Glazed Honey Cherry (Spirit Silver only)

Winnebago Industries® reserves the right to change décor materials and specifications without notice or obligation.





Choose from three fabric collections. Select Forest Cherry or Coffee-Glazed Vienna Maple Cabinetry with the Spirit, each with Satin Nickel hardware. Choose from Coffee-Glazed Vienna Maple or Coffee-Glazed Honey Cherry with the Spirit Silver Package upgrade.

# Cider













Leatherette

Accent

Bedspread

Corian Countertop (Silver Galley)

Wall Board



Forest Cherry (Spirit only)



Coffee-Glazed Vienna Maple



Coffee-Glazed Honey Cherry (Spirit Silver only)

Winnebago Industries® reserves the right to change décor materials and specifications without notice or obligation.





Choose from three fabric collections. Select Forest Cherry or Coffee-Glazed Vienna Maple Cabinetry with the Spirit, each with Satin Nickel hardware. Choose from Coffee-Glazed Vienna Maple or Coffee-Glazed Honey Cherry with the Spirit Silver Package upgrade.

# Sahara





Forest Cherry (Spirit only)



Coffee-Glazed Vienna Maple



Coffee-Glazed Honey Cherry (Spirit Silver only)

Winnebago Industries® reserves the right to change décor materials and specifications without notice or obligation.





The Spirit offers a choice of standard graphics with white sidewalls or taupe sidewalls. The Spirit Silver comes with deluxe graphics and taupe sidewalls. Champagne sidewalls replacing Taupe sidewalls as running line change December 2013.



Pearl with white sidewalls STANDARD GRAPHICS



Hazel with taupe sidewalls STANDARD GRAPHICS



Moonstone with taupe sidewalls DELUXE GRAPHICS



Weights & Measures	22R	25B	27Q 27QP	31H 31HP	31K 31KP
Length	23'11"	26'5"	28'6"	32'7"	32'7"
Exterior Height <sup>1</sup>	11'	11'	11'1"	11'1"	11'2"
Exterior Width <sup>2</sup>	8'5.5"	8'5.5"	8'5.5"	8'5.5"	8'5.5"
Exterior Storage <sup>3</sup> (cu. ft.)	61	76	83	85	101
Awning Length	14'	17'	17'	10'5"	20'
Interior Height	6'10"	6'10"	6'10"	6'10"/6'5.5"**	6'10"/6'5.5"*
Interior Width	8'	8'	8'	8'	8'
Freshwater Tank Capacity <sup>4</sup> (gal.)	40	40	44	44	44
Water Heater Capacity (gal.)	6	6	6	6	6
Holding Tank Capacity - Black/Gray <sup>4</sup> (gal.)	21/24	23/27	30/35	34/30	30/30
LP Capacity <sup>5</sup> (gal.)	18	18	18	18	18
Fuel Capacity (gal.)	55	55	55	55	55
GCWR <sup>6</sup> (lbs.)	13,000/18,500 <sup>A</sup>	18,500 <sup>A</sup>	<b>22,000</b> <sup>B</sup>	<b>22,000</b> <sup>B</sup>	<b>22,000</b> <sup>B</sup>
GVWR (lbs.)	11,500 <sup>A</sup>	11,500 <sup>A</sup>	14,500 <sup>B</sup>	14,500 <sup>8</sup>	14,500 <sup>B</sup>
GAWR - Front (lbs.)	<b>4,600</b> <sup>A</sup>	<b>4,600</b> <sup>A</sup>	5,000 <sup>B</sup>	5,000 <sup>B</sup>	5,000 <sup>B</sup>
GAWR - Rear (lbs.)	<b>7,800</b> <sup>A</sup>	<b>7,800</b> <sup>A</sup>	<b>9,600</b> <sup>B</sup>	9,600 <sup>B</sup>	<b>9,600</b> <sup>B</sup>
Wheelbase	158"	182"	190"	190"	220"

<sup>\*\*</sup>Rear of coach A - Ford E350 Chassis B - Ford E450 Chassis

#### CHASSIS

**Ford® E350 Chassis** (22R) 255-hp 5.4L Triton® V8 engine, Torqshift™ 5-speed automatic transmission w/overdrive, 120-amp. alternator

**Ford E350 Chassis** (25B) 305-hp 6.8L SEFI Triton V10 engine, Torqshift 5-speed automatic transmission w/overdrive, 120-amp. alternator

**Ford E450 Chassis** (27Q/27QP, 31H/31HP, 31K/31KP) 305-hp 6.8L SEFI Triton V10 engine, Torqshift 5-speed automatic transmission w/overdrive, 120-amp. alternator

#### 4-wheel ABS

Wheel covers (Ford Chassis)

#### Optional Equipment

Ford E350 Chassis (22R) 305-hp 6.8L SEFI Triton V10 engine, Torqshift 5-speed automatic transmission w/overdrive, 120-amp. alternator

#### Stainless steel wheel liners

**Trailer Hitch** 5,000-lb. drawbar/350-lb. maximum vertical tongue weight (22R, 25B, 27Q, 31H, 31K) (NA if Convienience and Appearance Package is ordered)



# Optional Package Upgrades

Convenience and Appearance Package auxiliary rear air springs (NA 22R, 25B), front bunk ladder, glass shower door, powered patio awning with LED lighting, HDTV w/DVD player, rear ladder, Radio/Rearview Monitor System, stainless steel wheel liners and valve extenders, 5,000-lb. trailer hitch w/7 pin connector, premium high-gloss fiberglass skin in white or taupe

Comfort and Safety Package 15,000 BTU roof A/C, 80" bed, child seat tether, double-door refrigerator, vinyl floor covering throughout coach, 4,000-watt Cummins Onan® gas generator, high-definition laminate countertops, high-gloss fiberglass, in-dash radio/CD player, leatherette, patio awning, reinforced seat belt mounts, residential size toilet, roadside assistance, RVIA seal, sealed cabinet for cooktop, steel appliance tie-downs, steel stepwell

Spirit Silver Package Convenience and Appearance Package, Comfort and Safety Package, auxiliary start circuit, front fiberglass cab, deluxe exterior graphics, glazed cabinetry, Corian® countertop for galley w/undermount sink and Corian sink cover, fiberglass shower surround, soft vinyl ceiling, fiberglass running boards w/wheel lips, deluxe exterior mirror upgrade w/chrome heads and sideview camera, leatherette cab seats, large refrigerator w/raised panel inserts, 19" HDTV (2) bunk bed area (31HP), 24" HDTV bedroom (27QP, 31KP), 39" HDTV (31KP), black tank flush system, bunk privacy curtain, cabinet over U-Dinette (31KP), headboard, Dream Dinette™ table mechanism (27QP, 31HP), fabric/leatherette trim on U-Dinette (31KP), fold-over bedspread w/pillow fillers, dash appliqué, Jack digital HDTV antenna, LED ceiling lights, MCD solar/blackout roller shades (lounge, dinette, bedroom), porcelain toilet, rear trunk storage liner, stainless steel lavatory sink (31HP, 31KP), struts on overhead cabinet doors (31HP, 31KP), bath towel bar, (Two) deep-cycle, Group 24 batteries, single control faucets, window treatment upgrade

#### **Silver Package Options**

Dual-glazed, thermo-insulated windows

3-burner range w/oven

Heated drainage system



#### Cab Conveniences

**Cab Seats** armrests, lumbar support and multiadjustable slide/recline (27Q swivel)

Seat belts

Air bags driver and passenger

12-volt powerpoint

Power steering w/tilt and cruise control

**Power door locks** 

**Sunvisors** 

Manual mirrors w/breakaway arms

Optional Equipment

Radio/Rearview Monitor System 6" LCD touch screen color monitor, remote, AM/FM stereo, iPod®/MP3 input, color rear camera

#### **Interior**

Amplified digital TV antenna system

**Pleated night shades** (lounge, dinette, and bedroom)

Mini blinds (galley)

Systems monitor panel

Roof vent (bedroom and front bunk area)

Powered roof vent (bath)

Cab divider curtain

**Tinted windows** 

Vinyl ceiling

Optional Equipment

**26" HDTV** w/DVD player and remote (22R, 25B, 31H)

**32" HDTV** w/DVD player and remote (27Q, 31K)

Tinted, dual-glazed, thermo-insulated windows

#### Galley

Microwave oven

3-burner range top w/storage below

Vented range hood

Optional Equipment 3-burner range w/oven

#### Bath

Shower curtain

Flexible showerhead

Skylight

#### Bedroom

**Bunk beds** w/covered foam mattresses, mattress covers, storage compartment and privacy curtains (31H)

Mattress cover (22R, 25B)

Bedspread (27Q, 31H, 31K)

Optional Equipment
Two HDTVs (31H bunk beds)

#### Exterior

Porch light

Running boards

Storage compartment

Optional Equipment
Slideout cover(s) (27Q, 31H, 31K)

# Heating & Cooling System

20,000 BTU furnace (22R, 25B)

**30,000 BTU furnace** (27Q/27QP, 31H/31HP, 31K/31KP)

### **Electrical System**

AC/DC load center, 45-amp. converter/charger

30-amp. power cord

TV jack and AC receptacle near entrance door

Deep-cycle, Group 24 battery

Coach battery disconnect system

Automatic dual-battery charge control

## **Plumbing System**

City water hookup

On-demand water pump

6-gallon LP water heater w/electronic ignition

Permanent-mount LP tank w/gauge

Optional Equipment
Heated electric drainage system

## Safety

LP, smoke and carbon monoxide detectors

10 BC fire extinguisher

**Ground fault interrupter** 

Child seat tether anchor (27QP, 31KP, 31HP)

#### Warranty<sup>7</sup>

12-month/15,000-mile basic limited warranty8

36-month/36,000-mile limited warranty on structure<sup>8</sup>

10-year limited parts-and-labor warranty on roof skin<sup>8</sup>

- 1 The height of each model is measured to the top of the tallest standard feature and is based on the curb weight of a typically equipped unit. The actual height of your vehicle may vary by several inches depending on chassis or equipment variations. Please contact your dealer for further information.
- 2 Floorplans feature a wide-body design over 96." In making your purchase decision, you should be aware that some states restrict access on some or all state roads to 96" in body width. Before making your purchase decision, you should confirm the road usage laws in the states of interest to you.
- 3 The load capacity of your motorhome is designated by weight, not by volume, so you cannot necessarily use all available space when loading your motorhome.
- 4 Capacities are based on measurements prior to tank installation. Slight capacity variations can result due to installation applications.
- 5 Capacities shown are tank manufacturer's listed water capacity (W.C.). Actual filled LP capacity is 80% of listing due to overfilling prevention device on tank.
- 6 Actual towing capacity is dependent on your particular loading and towing circumstances which includes the GWWR, GAWR, and GCWR, as well as adequate trailer brakes. Please refer to the Operator's Manual of your vehicle for further towing information.
- 7 See separate chassis warranty.
- 8 See your dealer for complete warranty information.

Winnebago Industries'® continuing program of product improvement makes specifications, equipment, model availability, and prices subject to change without notice. Published content reflects the most current product information at time of printing. Please consult your dealer for individual vehicle features and specifications.





Visit Goltasca.com on your computer, smartphone or tablet for the latest product information and updates.

#### COMMITTED TO SERVICE



We back our motorhomes with best-in-class support both before and after the sale:

- 12-month/15,000-mile basic limited warranty
- 36-month/36,000-mile limited warranty on structure
- 10-year limited parts-and-labor warranty on roof skin
- Complimentary 24-hour roadside assistance program



- TripSaver® Fast Track Parts guarantees that in-stock warranty parts ship directly to your dealer within 24 hours
- National dealer service network





## JOIN THE CLUB, JOIN THE FUN

As an Itasca motorhome owner, you are invited to join the WIT Club. It's a great way to take full advantage of your new coach and meet fun-loving WIT Club members from across the country who make motorhome adventures a way of life.



#### Members enjoy:

- Caravans and rallies
- Newsletters
- Local and state group activities
- RV travel benefits

See more at WITclub.com



#### GRAND NATIONAL RALLY

In 1969, two things happened: Neil Armstrong took mankind's first steps on the moon, and Winnebago Industries' WIT Club launched its first Grand National Rally in Forest City, Iowa. Every year since then, thousands of rally-goers connect with old friends to enjoy concerts, tours, activities, and more. Blast off for an adventurous week in July to celebrate 45 years of interstate land roving at the 2014 "Out of This World" Grand National Rally. It's a mission you'll never forget!