

Welcome...

The T@B teardrop travel trailer was birthed a decade ago, inspired by the classic teardrop camper trailer of the 1940's. This unique camper takes the concept of teardrop trailers to the next level by adding bright colors, dynamic lines, standing room and many creature comforts not available in typical teardrops.

The T@B is designed to be lightweight, easy to tow and even easier to set up and use. By staying significantly below the 2000 lb threshold, the T@B is uniquely positioned in a class all by itself. As such, most family cars, SUV's and lightweight trucks exert little to no effort to tow one. So pick out your floorplan, your colors, your options and personalize the T@B just for you!











Superior Craftsmanship EVERY DAY

Our products are built using fine, high grade materials and we pay attention to detail on every model we build. One look at the T@B and you'll understand it's not just the retro design and ultra-light weight nature that makes it popular—it's the quality.

Standard Features



High Gloss Exterior with Alloys



Spare Tire Mount



Sturdy Doorstep



Tongue Box



Sink & Stove



Easy-Up Table



Superior Craftsmanship EVERY DAY

Our products are built using fine, high grade materials and we pay attention to detail on every model we build. One look at the T@B and you'll understand it's not just the retro design and ultra-light weight nature that makes it popular—it's the quality.

Standard Features



High Gloss Exterior with Alloys



Spare Tire Mount



Sturdy Doorstep



Tongue Box



Sink & Stove




Easy-Up Table





U-Floorplan

The traditional floor plan got its name from the U-Shaped Sofa Bed/Dinette which converts into a 70"x73" sleeping area. The rear wall features 3 overhead cabinets as well as European Styled Lighting. The kitchen area features a sink, 2-burner stove, overhead cabinetry and a tall shirt closet.







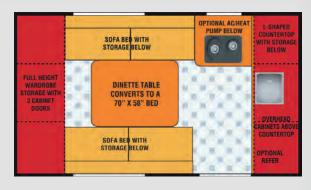
Kitchen and Entrance



Seating Area

L-Floorplan

If you need storage space, this is your floor plan. The L shaped countertop comes complete with sink & 2-burner stove and features ample cabinetry — both overhead and underneath. Ceiling to floor cabinetry, located on the rear wall, provides loads of deep storage.








Kitchen and Entrance

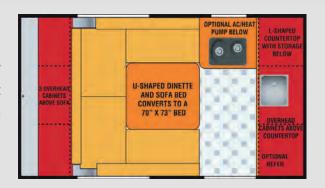


Seating Area



Q-Floorplan

What do you get when 2 T@Bs fall in love? A true hybrid of the L & U floor plans, the Q offers the same front kitchen area as the L floor plan while providing the sofa sleeper/dinette and rear cabinetry as the U floor plan.







Kitchen and Entrance

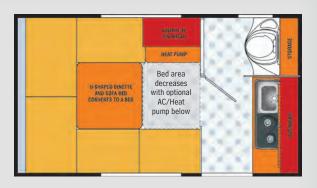


Seating Area



S-Floorplan

Love the T@B but can't pull the trigger without a restroom? Here's your answer. The S Model offers the traditional U floor plan with respect to both kitchen and sleeping areas, but swaps out the cabinet and floor mounted AC for a wetbath, giving you the ability to shower as well. Your 73"x70" sleeping area will not be compromised whatsoever should you wish to add the ceiling mounted AC unit.







Kitchen and Entrance



Seating Area



shown with optional pole table base

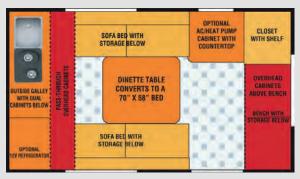


Ceiling Mounted AC




Clamshell Floorplan

Maximize your cabin area while enjoying nature as you cook outdoors! The Clamshell model originates from the traditional teardrop trailers where kitchens are set in the rear of the camper. A bench, with cushion & storage, sets in the front in lieu of an internal kitchen area. And just like the S-Floorplan, the CS also offers the option to add a wetbath.









Front Bench and Entrance



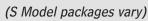


Seating Area

shown with optional pole table base

Options & Packages

Quickst@rt Package Features













9" Flip-down TV/DVD/AM/FM

12v-110 Refrigerator

Air Conditioner

PortaPotty

M@xx Package Features

(S Model packages vary)











Alde System

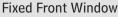
3Way

Grey Tank

Air Conditioner

Options







Side Portal Window



CoolCat AC/Heat Pump




Table w/Pole Base

NATURE HAS NOT BEEN REARRANGED

Fabric Options









STANDARD FEATURES

included on all T@B Packages

Exterior

Skin Colors: Polar White, Silver Frost

Trim Colors: Black, Red, Blue, Yellow, Orange, White

Foam Block Insulation 14" tires on Alloy Wheels

100% Aluminum Frame w/ Foam Block Insulation

Rubber Torsion, Independent Suspension

7-way plug/5000 lb safety chain

Diamond Plate Gravel Guard

2 Sets of Grab Handles; 2 Sets of Stabilizer Jacks

Custom Taillights & External Porch Light

Spare Tire with Under Mount

Pre-Installed Keder (Awning) Rail

20 Pound LP Bottle & ABS Bottle Cover

Hydraulic Surge Brake System (prior to Aug. 2013)

Electric Brake System (Aug. 2013 and beyond)

Interior

Colors Available: Hazelnut Sunset, Pebble Wine,

Scuba Black, Pipeline Blue

Birch Hardwood Cabinetry

Side Windows with Roll-a-way Shades/Screen

Dual Directional, 3-Speed Roof Fan

Easy Up Indoor/Outdoor Table

Sink with 12v Water Pump, 10 gal. tank & city water

2 Burner Range with Glass Cover

12v LED Light Fixtures

110v to 12v Power Converter w/battery charger

Screen Door

Quilted aluminum backsplash

OPTIONAL FEATURES

	B@sic	Quickst@rt	М@хх
12v-110 Fridge	OPT	X	OPT
3-Way (12v-110-LP) Norcold Fridge *Not available in CS floorplan	OPT	OPT	Х
LP Furnace	OPT	X	OPT
AC Unit	OPT	X	Χ
CoolCat AC with Heat Pump	OPT	OPT	OPT
110 Water Heater	OPT	OPT	OPT
Alde LP-110 Hot Water & Central Heat System (110 & LP Dual Powered System)	OPT	OPT	Х
19 Gal. Grey Tank	OPT	OPT	Χ
Port-a-Potty	OPT	Х	Х
110v 9" Flip Down TV w/ DVD/CD/AM/FM	OPT	Х	OPT
12v 19" LED TV w/power center& speakers	OPT	OPT	Х
Side Portal Window	OPT	OPT	OPT
Front Window	OPT	OPT	OPT

X=Equipment is Standard OPT=Optional Feature

New for 2014 (models produced August 2013)

Notes

Options may be ordered ála carte

When fridge or AC is not ordered, a large storage cabinet is installed

Wetbath Model Notes

Gray & Black Tanks Alde System

Alde Heat System Electric Brakes
Ceiling Mounted AC Unit OPT Italian Hinged Stove

5 gal. Fresh Water Tank 6 Gal. Black Water Tank

Specifications

Exterior		Overall				
Width (including trim)	76"	Weight				
Length (tip to tail)	15'2"	B@sic	1490 lbs	GAWR	2900 lbs	
Height (including fan)	89"	Quickst@rt	1600 lbs	GVWR	2800 lbs	
Interior		М@хх	1670 lbs	Tire Size	205/75/14	
Width	71"	Tongue Weight				
Length (at max)	103" in L and CS;	B@sic	135 lbs			
	124" in U, Q, S	Quickst@rt	165 lbs	*All specifications are subject to		
Height (at max)	69"	M@xx	180 lbs	change without notice		

Your ToB. YOUR WAY.

Check out our accessories and optional features to make your T@B unique and beautiful; just the way you like it.



Accessories



Cover

Sap, acid rain and a litany



rail on your T@B.





It is pleasant to have been to a place the WAY A RIVER WENT.





Quality Construction

In building the T@B, our charge is to construct it with the utmost care, employing only the highest grade materials. From the all-aluminum framing to the beautiful and pure birch interiors to each individual component, we take great pride in the construction process and strive for perfection. We want you to enjoy your trailer in every way possible: functionally, practically and aesthetically.

We strictly adhere to NFPA/1192 and CSA/Z240 Certification requirements and implement multiple quality control checkpoints during and after the construction process. When the trailer is completed, every component and system is re-tested to ensure that it is issue-free and ready for you to take home!

Dealer Body

Our dealer body is the heart and soul of our organization. Each one is independently owned and operated—free from any corporate requirements. Purchasing locally has a litany of benefits. From the investigation/education process to purchasing to servicing your trailer to possibly trading it in on a new one, your dealer will forge a personal relationship with you that is both meaningful and long lasting. Other superlatives a local dealer can offer include proximity/ease of access, custom information on ordering and maintenance for the state in which you live and general tips to operate your T@B in the most efficient and effective manner.



Scan code to see even more beautiful product

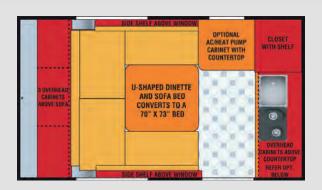


Your Local Dealer



U-Floorplan

The traditional floor plan got its name from the U-Shaped Sofa Bed/Dinette which converts into a 70"x73" sleeping area. The rear wall features 3 overhead cabinets as well as European Styled Lighting. The kitchen area features a sink, 2-burner stove, overhead cabinetry and a tall shirt closet.







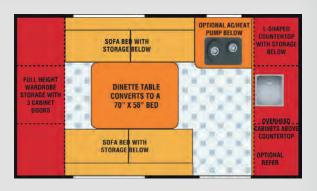
Kitchen and Entrance



Seating Area

L-Floorplan

If you need storage space, this is your floor plan. The L shaped countertop comes complete with sink & 2-burner stove and features ample cabinetry — both overhead and underneath. Ceiling to floor cabinetry, located on the rear wall, provides loads of deep storage.








Kitchen and Entrance



Seating Area



Q-Floorplan

What do you get when 2 T@Bs fall in love? A true hybrid of the L & U floor plans, the Q offers the same front kitchen area as the L floor plan while providing the sofa sleeper/dinette and rear cabinetry as the U floor plan.







Kitchen and Entrance




Seating Area



S-Floorplan

Love the T@B but can't pull the trigger without a restroom? Here's your answer. The S Model offers the traditional U floor plan with respect to both kitchen and sleeping areas, but swaps out the cabinet and floor mounted AC for a wetbath, giving you the ability to shower as well. Your 73"x70" sleeping area will not be compromised whatsoever should you wish to add the ceiling mounted AC unit.







Kitchen and Entrance



Seating Area



shown with optional pole table base




Ceiling Mounted AC for models with wet bath




Clamshell Floorplan

Maximize your cabin area while enjoying nature as you cook outdoors! The Clamshell model originates from the traditional teardrop trailers where kitchens are set in the rear of the camper. A bench, with cushion & storage, sets in the front in lieu of an internal kitchen area. And just like the S-Floorplan, the CS also offers the option to add a wetbath.









Front Bench and Entrance






Seating Area

shown with optional pole table base

Options & Packages

Quickst@rt Package Features













9" Flip-down TV/DVD/AM/FM

12v-110 Refrigerator

Air Conditioner

PortaPotty

M@xx Package Features

(S Model packages vary)











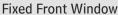
3Way

Grey Tank

Air Conditioner

Options







Side Portal Window



CoolCat AC/Heat Pump




Table w/Pole Base

NATURE HAS NOT BEEN REARRANGED

Fabric Options









Your ToB. YOUR WAY.

Check out our accessories and optional features to make your T@B unique and beautiful; just the way you like it.



Accessories



Cover

Sap, acid rain and a litany



rail on your T@B.

