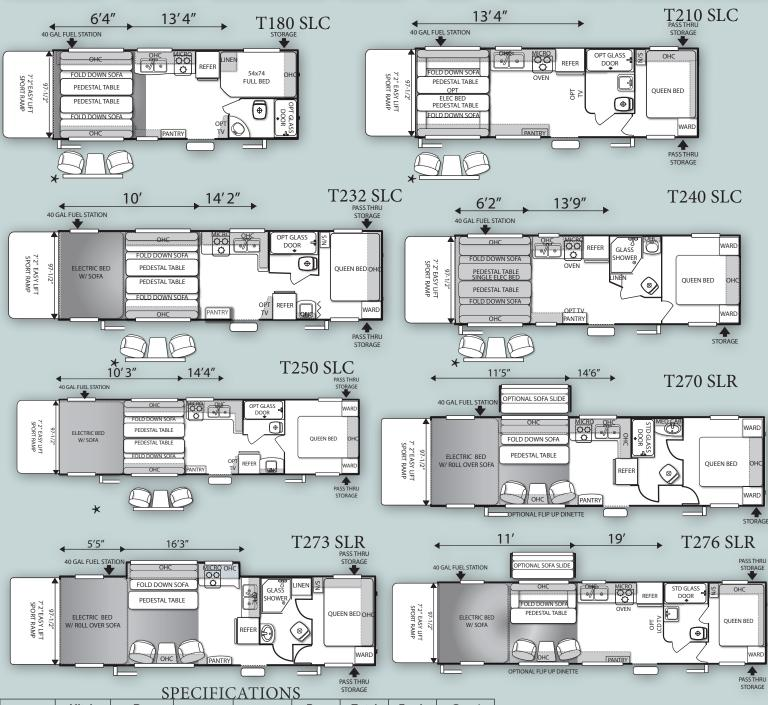
SANDSTORNI.



Model	Hitch Weight	Dry Weight	GVWR	ccc	Box Length	Total Height	Fresh Water	Grey/ Black
T 1 8 0	758 lbs	5,250 lbs	7,758 lbs	2,470 lbs	19'5"	12'	106 gal	60/40 gal
T 2 1 0	822 lbs	5,990 lbs	9,980 lbs	3,952 lbs	22' 11"	12'	106 gal	60/40 gal
T 2 3 2	1,094 lbs	6,562 lbs	9,980 lbs	3,380 lbs	24' 9"	12'	106 gal	60/40 gal
T 2 4 0	867 lbs	6,485 lbs	9,985 lbs	3,462 lbs	25' 6"	12'	106 gal	60/40 gal
T 2 5 0	987 lbs	6,671 lbs	9,980 lbs	3,271 lbs	26' 3"	12'	106 gal	60/40 gal
T 2 7 0	1,030 lbs	6,990 lbs	9,980 lbs	2,952 lbs	28' 5"	12'	106 gal	60/40 gal
T 2 7 3	1,097 lbs	7,937 lbs	12,100 lbs	4,125 lbs	29' 5"	12'2"	106 gal	60/40 gal
T 2 7 6	1,076 lbs	7,290 lbs	10,660 lbs	3,272 lbs	28' 7"	12'	106 gal	60/40 gal



OPTIONAL SWIVEL CHAIRS
W/ BAY WINDOW ON SLC MODELS



Forest River Inc. California Division 909 873 3777

www.ForestRiverInc.com/Sandstorm



STANDARD FEATURES:

- 102" Wide Body Construction
- 106 gal Fresh Water
- 13.5 BTU Ducted Air Conditioner
- 17" Gas Oven w/ 3 Burner Cook Top
- 30# LP Btls w/ Cover (20# on SLC)
- 30,000 BTU Furnace, Ducted Heat Throughout
- 40 gal Fuel Station
- 4 Corner Stabilizer Jacks
- 7'2" Radius Ramp Door
- 8" or 10" I- Beam Powder Coated Chassis w/ Z-Outriggers Full Extension Metal Drawer Guides

- Black Tank Flush (Opt on SLC)
- Deep Single Bowl Sink w/ 2 Covers
- Drive Up Wheel Well
- Electric Bed w/ Sofa (T232, T250, T270, T273,
- Exterior Marine Grade Speakers
- EZ Lube Axles & Self Adjusting Brakes
- Family Message Center w/ Electronic Charging Stations (Bedroom + Living Room)

- Fully Insulated 2" Floor w/ 5/8" Tongue & Groove Marine Decking
- Generator Prep (SLC)
- Built In Generator (SLR)
- Matching Spare Tire w/ Carrier
- Microwave w/ Carousel
- Oversized Kitchen Window
- Power Awning (SLR Models)
- Single Electric Bed (T240 SLC) (OPT T210)

POPULAR OPTIONAL EQUIPMENT:

- 15k BTU Air Conditioner
- 160W Solar Panel & LED Light Pkg
- Additional 60 gal Fresh Water (NAT180, T210)
- Aluminum Wheels
- Built In Onan Generator (STD on SLR) •
- Day / Night Shades
- Glass Shower (18'-25' Models, STD on Water Filter System T240)
- Flipped Axles
- Kicker Audio Sound System
- Living Room LED TV
- Power Tongue Jack
- Retractable Roof Ladder
- Stainless Steel Appearance Appliance Pkg
- Swivel Chairs w/ Bay Window (SLC)
- Toy Lok Security System

 - Water Heater By Pass

Available at your Local SandstormDealer:

G-Series Package SLC:

- Aluma Wall Fiberglass Exterior
- Aluminum Wheels w/ Matching Spare
- Kicker Audio Sound System
- Day / Night Shades
- Power Awning

G-Series Package SLR:

- Aluma Wall Fiberglass Exterior
- Aluminum Wheels w/ Matching Spare
- Kicker Audio Sound System
- Day / Night Shades

Radius Auto Mold

Fender Skirts

Arctic Package:

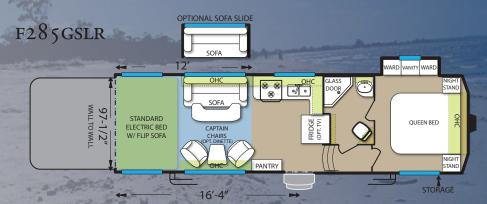
- Reflex Foil Insulation on Roofs and Floors (R-38)
- Insulated & Enclosed Tanks
- 12V Heat Strips
- Double Insulation Roof & Floor

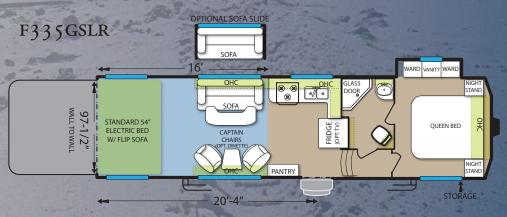
FIFTH WHEEL FEATURES

- 106 Gal Fresh Water
- 15K BTU Air Conditioner
- Aluma Wall Const W/ Fiberglass Ext
- Convenience Center In Basement
- Fiberglass Front Cap W/ LED Lighting
- 4.0 Onan Gen W/ Transfer Switch
- Power Awning W/ LED Light Strip
- Wardrobe Slideout
- Kicker Sound W/ DVD, Amp, & 10" Sub
- 12v Electronics Charging Station
- 12" Self Adjusting Electric Brakes
- 30# Dual LP Bottles
- 30K Ducted Heat Throughout
- 3 Burner Cook Top W/ Cover & Oven
- 16" Aluminum Wheels W/ Matched Spare
- Bathroom Ducted Heat & A/C
- Bathroom Skylight
- Beaver Tailed I-Beam Chassis
- · Black Frame Tinted Safety Glass Windows
- Black Tank Flush
- · Blue LED Interior Feature Lighting
- Captain's Chairs W/ Table
- Deep Single Bowl Chef's Sink W/ Lids
- Deluxe Pull Out Faucet
- Dual Elec 40" or 54" Sport Beds W/ Sofa
- DVD Player W/ Bluetooth
- Exterior Speaker PKG Kicker Marine Grade
- Extra Large 8' DD Refer
- Family Message Center
- Flipped 6K or 7K LB Super Lube Axles
- Fold Down Sofa W/ Table
- Front Gravel Guard
- Fuel Station (40 Gallon)
- Full Length Metal Bearing Drawer Glides
- Fully Insulated 2" Floor W/ 5/8" T&G
- Glass Shower Door
- Kitchen & Bath Crown Molding
- Large Kitchen Window & Pantry
- LED Clearance & Brake Lights
- Lighted Storage Compartment
- LP Quick Connect
- Microwave W/ Carousel
- Night Shades
- Outside Shower
- Pillow Top Mattress (Master Bedroom)
- Porcelain Foot Flush Toilet
- Power Front Stab Jacks
- Rear Radius Cargo Door W/ 3,000 LB Rating
- Rear Stabilizer Jacks (2)
- Ramp Door, Scare Lights (2), & Porch Light
- Silverware Drawer W/ Insert
- Stainless Steel Appearance Package
- TV Antenna
- Trash Can Storage
- Walk On Roof
- Quick Recovery Gas DSI Water Heater
- Wide Body Construction

SANDSTORM







7	Model	Hitch Weight	Total Weight	GVWR	CCC	Total Length	Total Height	Fresh Water	Grey/Black
0	F285GSLR	2163 lbs	9,407 lbs	14,163 lbs	4,697 lbs	32' 6"	13' 4"	106 gal	60/40 gal
	F335GSLR	2362 lbs	9,922 lbs	14,999 lbs	5,018 lbs	36' 6"	13' 4"	106 gal	60/40 gal

The Cargo Carrying Capacity does not include the weight of water fluids, all popular options. Weights and capacities are approximate, the addition of optional equipment including floorglass siding will increase the overall weight. All illustrations and specifications contained in this fiterature are based on the latest product information at time of publication. Forest River refereves the right to make changes in once colors, materials, equipment, and specifications at any time wholen rotice and areas no reconsibility for any error if this literature.

0)27/10/1/4/5 []2G2/10/45

- 5.5 Onan Gen W/ 50 Amp (IPO 4.0)
- 13.5K BTU A/C In Bedroom (Req 5.5 Gen)
- Add A Wall
- Additional 60 Gal Fresh Water Tank
- Carpet Kit
- Extra Large 29" LED TV (Available in Bedroom and/or Living Area)
- Retractable Roof Ladder
- Sofa Slide W/ Cabinets (28 & 33)
- Tankless Water Heater (IPO 6 Gal)
- Tough Ply Flooring

- Toylok Door Side
- Water Heater Bypass (N/A W/ Tankless)
- 160W Solar Power W/ LED Light PKG
- Sidewinder Gray FIberglass Front Cap
- Climate Package (Radiant Foil Insulation in Roof and Floor (Total R-45), 12V Heat Strips.)
- Arctic Package (Insulated and Enclosed Tanks, Radiant Foil Insulation in Roof and Floor (Total R-45), 12V Heat Strips.)

TRAVEL TRAILER FEATURES

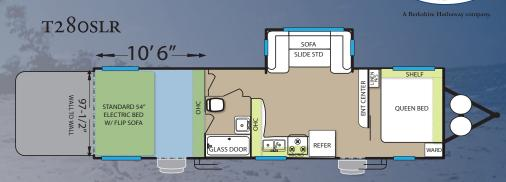
4.0 Onan Generator W/ Transfer Switch

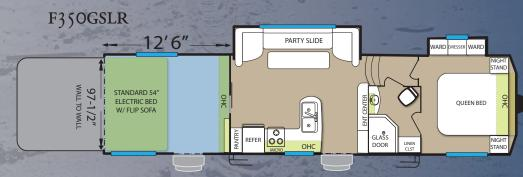
 106 Gal Fresh Water (Additional 60 Gal Tank Optional)

- Ducted 13,5000 BTU A/C
- 10' 6" Beaver Tailed Garage
- Power Awning W/ Adj Legs
- 16" Aluminum Wheels
- Outside Speakers
- 2" Fully Insulated Floor
- Electronic Charging Stations
- 40 Gal Black Water Capacity
- 40 Gal Fuel Station Road Side
- 60 Gal Grey Water Capacity
- AM/FM/DVD W/ Blue Tooth
- 17" Oven and Microwave (3 Burner Cook Top W/ Cover)
- Back Up Lights & Hitch Light
- Pull Out Faucet
- Dual 30# LP Bottles
- Electric Bed & Flip Sofa
- 30K Ducted Heat
- Full Length Walk On Roof
- Glass Shower Door
- Kitchen Pantry
- LED Marker Lights
- Matching Spare Tire & Carrier
- Mirrored Wardrobe
- One Piece Seamless Rubber Roof
- Outside Shower
- Power Awning W/ Adj Legs
- 3000# Radius Ramp Door
- Saftey Glass Tinted Windows
- Scare Lights
- Self Adjust Brakes
- Split Sink Covers
- · Stabilizer Jacks
- Super Lube Axles
- Distressed Cherry Cabinetry
- Wide Body Construction
- Optional Aluma Wall Construction W/ Fiberglass Exterior
- Gas DSI Water Heater (Tankless Optional)
- Optional 160W Solar Power

Sandstorn

NEW GARAGE MODELS





7	Model	Hitch Weight	Total Weight	GVWR	CCC	Total Length	Total Height	Fresh Water	Grey/Black
ı	T280SLR	1,207 lbs	8,505 lbs	12,100 lbs	3,557 lbs	34' 9"	12' 8"	106 gal	60/40 gal
l	F350GSLR	TBA	TBA	14,999	TBA	39' 9"	13' 9"	106 gal	100/40 gal

The Cargo Carrying Capacity does not include the weight of water, fluids, all popular options. Weights and capacities are approximate, the addition of optional equipment including fiberglass siding will increase the overall weight. All illustrations and specifications contained in this literature are based on the latest product information at time of publication. Forest River reserves the right to make changes in price, colors, materials, equipment, and specifications at any time without notice and assumes no responsibility for any error in this literature.

- 15K BTU Air Conditioner
- Aluma Wall Construction W/ Fiberglass Ext
- 12' 6" Beaver Tailed Garage
- Fiberglass Front Cap W/ LED Lighting
- 4.0 Onan Gen W/ Transfer Switch
- Power Awning W/ LED Light Strip
- 100 Gal Grey Water
- Kicker Sound W/ DVD, Amp, & 10" Sub
- 12" Self Adjusting Electric Brakes
- 30# Dual LP Bottles
- 16" Aluminum Wheels W/ Matched Spare
- Bathroom Ducted Heat & A/C
- Bathroom Skylight
- Beaver Tailed I-Beam Chassis
- Black Frame Tinted Safety Glass Windows
- Black Tank Flush

GARAGE MODEL EELIVINES

- Blue LED Interior Feature Lighting
- Convenience Center In Basement
- Deep Single Bowl Chef's Sink W/ Lids
- Deluxe Pull Out Faucet
- Dual Elec 54" Sport Bed W/ Sofa
- Exterior Speaker PKG Kicker Marine Grade
- Extra Large 8' DD Refer
- Family Message Center
- Flipped 7K LB Super Lube Axles
- Front Gravel Guard
- Full Length Metal Bearing Drawer Glides
- Kitchen & Bath Crown Molding
- Large Kitchen Window & Pantry
- LED Clearance & Brake Lights
- Lighted Storage Compartment
- LP Quick Connect

- Microwave W/ Carousel
- Night Shades
- Pillow Top Mattress (Master Bedroom)
- Porcelain Foot Flush Toilet
- Power Front Stab Jacks
- Rear Stabilizer Jacks (2)
- Ramp Door, Scare Lights (2), & Porch Light
- Silverware Drawer W/ Insert
- Stainless Steel Appearance Package
- TV Antenna
- Trash Can Storage
- Walk On Roof
- Quick Recovery Gas DSI Water Heater
- Wardrobe and Dresser Slideout
- Custom Party Slide Furniture
- Designer Headboard