



# ULTRA TRAVEL TRAILER 25UDT This model has a queen bed and a 32" x 34" shower. The 25UDT has an 18' 8" cargo length. It's wide and long enough to fit 2 standard "Razor" 4 x 4's.





SHOWN WITH ONYX WOOD AND GEO SAPPHIRE INTERIOR







WELCOME TO THE NEW ULTRA SERIES

## REDESIGNED FOR THE GREATEST BLEND OF PRACTICALITY WORKANDPLAY



**NO-DRIP EDGE** 

We rolled up our sleeves and examined every feature and asked ourselves, "How can we make this better?" At the end of the day, we stand behind an improved product line which reflects the current trends and needs of our buyers. You've spoken and we've responded.

## INTERIOR

- 6 cubic foot refrigerator (3 cubic foot in 16UL)
- · Convection microwave oven
- 6 gallon DSI water heater
- 6 D rings
- · Porcelain toilet
- Gas/water resistant floor spray
- · 3 burner cooktop
- Choice of 3 interiors
- Choice of 2 woods
- · 84" interior height
- Easy glide locking drawer guides
- Night shades in bedroom
- Tinted windows
- Lumber core stiles
- · Cabinets are screwed not stapled




**GEO SAPPHIRE INTERIOR** 

### EXTERIOR


- · Roof air conditioner
- Awnina
- Aluminum wheels
- · Corner crank down stabilizer jacks
- TV antenna
- Satellite/ cable hookup
- Twin 30 lb. propane tanks (Twin 20lb propane tanks in 16UL)
- Double step
- Nitro-filled tires
- · Hitch light
- Aluminum frame walls
- · One-piece aluminum roof
- · Ramp door Rated up to 3000 lbs.
- Rear load light
- · One-piece fiberglass front cap
- · Ritrand air release vinyl graphics

### **OPTIONS**

- Value package which includes generator rack, 1 pair outside speakers, rear pull down screen, outside shower, and AM/FM/CD/DVD steren
- · 32" flat screen TV
- · 4k Onan generator
- Fuel station
- · Bedspread and pillow shams
- Spare tire
- Power awning
- 4000 lb. electric tongue jack
- · Choice of furniture



CHICAGO RUBY INTERIOR



RENDEZVOUS GREY INTERIOR

WORKANDPLAY

## ULTRA SPECIFICATIONS

Model #	Cargo Length	Carry Capacity	Base Weight (lbs.)	Hitch Weight (lbs.)	Axle Weight (lbs.)	GVWR (lbs.)	Box Length	Total Length	Water Cap	Black Gray	Hitch Size
WPT16UL	8'3"RS/ 11'9"CS	4722	4806	766	4040	9566	18'6"	21'6"	110 gal	26/38	2 5/16"
WPT21UL	7'3"RS/ 8'10"CS	3000	5698	671	5027	9200	23'8"	26'4"	110 gal	38/38	2 5/16"
WPT23UL	9'3"RS/ 10'2"CS	3000	6210	806	5405	9200	23'-6"	28'	110 gal	38/38	2 5/16"
WPT25UL	11'3"RS/ 12'2"CS	3675	6152	1086	5066	9886	27'9"	30'5"	110 gal	38/38	2 5/16"
WPT19UFB	10'5"RS/ 13'1"CS	3656	5485	1032	4453	9200	19'6"	24'2"	110 gal	26/38	2 5/16"
WPT25UDT	18' 3"	3727	6201	1187	5014	9987	27'9"	30'5"	110 gal	38/38	2 5/16"
WPT25ULA	7'8"RS/ 9'1"CS	3665	6362	1286	5076	10086	27'9"	30'5"	110 gal	38/38	2 5/16"
WPT27ULPS	10'	2996	6929	1184	5745	9984	30'6"	33'1"	110 Gal	38/38	2 5/16"
WPT275ULSBS	9.6	3627	7843	1129	6714	11529	31'6"	34'-1"	110 Gal	38/38	2 5/16"
WPF27UL	8'11"RS/ 9'3"CS	4957	7154	2010	5144	12170	27'11"	28'9"	110 Gal	38/38	NA

ALL WEIGHTS AND LENGTHS ARE APPROXIMATE DEPENDING ON HOW UNIT IS EQUIPPED.

TRAVEL TRAILERS FROM GROUND TO TOP OF A/C ARE 10' 10" | FIFTH WHEELS FROM GROUND TO TOP OF A/C ARE 11' 5"

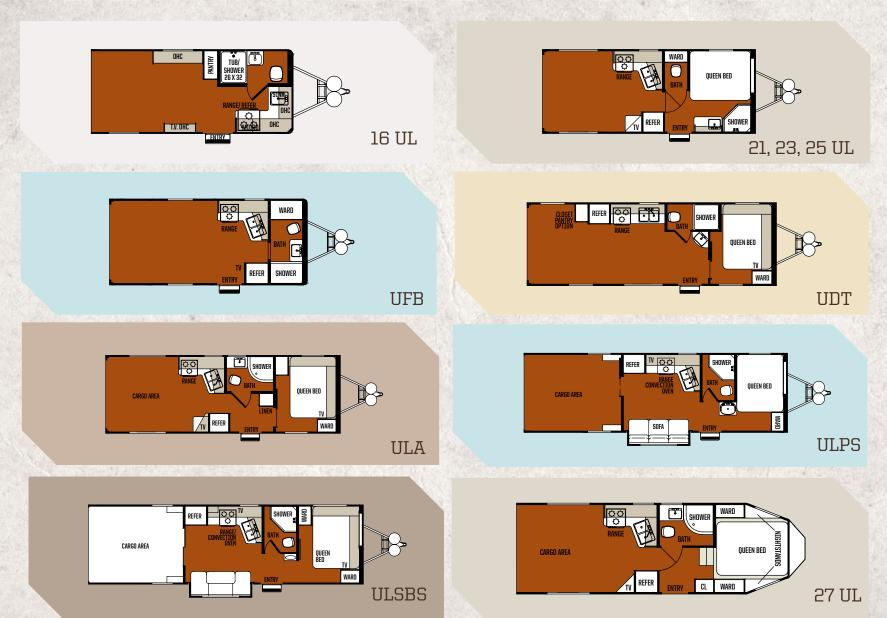
**BASE WEIGHT** | The weight of the unit with no fluids, cargo, optional equipment or accessories.

**CARRY CAPACITY** | The amount of weight available for all fluids, cargo, optional equipment or accessories

**GVWR** (Gross Vehicle Weight Rating) | The maximum permissible weight of the unit including the Base Weight plus all fluids, occupants, cargo, optional equipment and accessories. For safety and product performance, do not exceed the GVWR.

WORKANDPLAY

## ULTRA FLOORPLANS



## WORK and PLAY ULTRA 1/2 TON TOWABLE





Forest River, Inc. encourages our customers to purchase their Forest River products from a local dealership whenever possible for the following reasons:

- 1) Forest River, Inc. dealers are independently owned and operated businesses so priority service and scheduling is at their discretion and is often provided to customers that purchased their unit at that dealership.
- 2) Purchasing locally allows customers to establish meaningful relationships with a dealer, enhancing the RV experience through assistance with product questions, user tips or RV regulations for your state or country, and much more!
- 3) Canadian customers must meet requirements to bring an RV purchased out of the country to their home. These requirements may involve additional inspections and certifications, taxes and fees. Your local Canadian Dealer is a professional at meeting these requirements.
- 4) Scheduling timely warranty repairs and adjustments through a local dealership provides far greater flexibility and convenience to you, the customer!

It is the goal of Forest River, Inc. that all of our RV owners fully enjoy the RV experience and that customer satisfaction meets or exceeds their expectations!

## 24/7 EMERGENCY ROADSIDE ASSISTANCE

For a worry-free ownership experience Forest River includes one

call away.

year of Coach-Net RV Technical & Roadside Assistance with each RV purchase. Whether new to the RV lifestyle or an experienced RV enthusiast, Forest River owners have 24/7 access to technical, operational and emergency road service coverage throughout the US & Canada. Coach-Net's fast, dependable service is just a phone



## PRE-DELIVERY INSPECTION FACILITY

20,000 square feet of quality assurance. The bare essentials for a premium product. This state-of-the-art facility gives immediate daily feedback to production for quality assurance in every unit built.



### Learn More

Scan this barcode using a OR Reader on your smart phone to learn more about Forest River.



3010 College Avenue, Goshen, IN 46528 www.forestriverinc.com 574.533.5934 © Copyright 2011 Work and Play, a division of Forest River Inc. All rights reserved.

YOUR ULTRA DEALER