SPORTSMEN Show Stopper







Dry Hitch Weight^	IRD	480	540	500	IRD	680	630	IRD	720
Dry Axle Weight*	TBD	3,716	3,940	4,610	TBD	4,770	4,830	TBD	5,400
NCC (Net Carrying Capacity)	TBD	1,804	1,520	1,890	TBD	1,550	1,540	TBD	2,680
GVWR	TBD	6,000	6,000	7,000	TBD	7,000	7,000	TBD	8,800
Interior Height	TBD	78"	78"	78"	TBD	78"	78"	TBD	78"
Exterior Height w/ A/C	TBD	10' 1"	10' 1"	10' 7"	TBD	10' 8"	10' 7"	TBD	10' 11"
Exterior Width	TBD	96"	96"	96"	TBD	96"	96"	TBD	96"
Exterior Length	TBD	26' 6"	26' 9"	28' 8"	TBD	30' 9"	29' 9"	TBD	33' 6"
Refrigerator (cu. feet)	TBD	6	6	6	TBD	6	6	TBD	6
Water Heater Cap. (gal. G/E w/DSI)	TBD	6	6	6	TBD	6	6	TBD	6
Fresh Water Cap. (gal.)	TBD	40	40	40	TBD	40	40	TBD	40
Waste Water Cap. (gal.)	TBD	32	32	32	TBD	32	32	TBD	32
Gray Water Cap. (gal.)	TBD	32	32	32	TBD	32	32	TBD	32
LP Gas Cap. (lbs.)	TBD	40	40	40	TBD	40	40	TBD	40
Furnace BTUs (1,000s)	TBD	20	20	25	TBD	25	25	TBD	25
Tire Size	TBD	14"	14"	14"	TBD	14"	14"	TBD	15"
Awning	TBD	14'	14'	16'	TBD	15'	15'	TBD	15'

^{*}This weight reflects the rolling average unit weight for each model. Your trailer weight will vary according to optional equipment.

Sportsmen Show Stopper & Show Stopper LE







S202SRBSS

S242BHSS

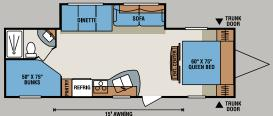
S242SBHSS



S270RKSS

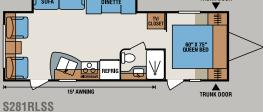


S272BHSS

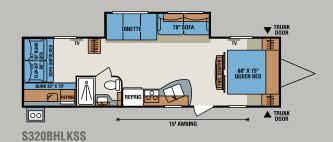


S280BHSS









Sportsmen Show Stopper LE										
Travel Trailers	S202SRBSS	S242BHSS	S242SBHSS	S270RKSS	S272BHSS	S280BHSS	S281RLSS	S290IKSS	S320BHLKSS	
UVW (Unloaded Vehicle Weight)*	4,070	4,323	4,628	TBD	4,736	5,290	5,410	TBD	TBD	
Dry Hitch Weight*	491	505	579	TBD	570	710	670	TBD	TBD	
Dry Axle Weight*	3,579	3,818	4,049	TBD	4,166	4,580	4,740	TBD	TBD	
NCC (Net Carrying Capacity)	1,430	1,677	1,372	TBD	2,264	1,710	1,590	TBD	TBD	
GVWR	5,500	6,000	6,000	TBD	7,000	7,000	7,000	TBD	TBD	
Interior Height	78"	78"	78"	TBD	78"	78"	78"	TBD	TBD	
Exterior Height w/ A/C	10' 1"	10' 1"	10' 1"	TBD	10' 1"	10' 8"	10' 7"	TBD	TBD	
Exterior Width	96"	96"	96"	TBD	96"	96"	96"	TBD	TBD	
Exterior Length	22' 5"	26' 6"	26' 9"	TBD	29' 11"	30' 9"	29' 9"	TBD	TBD	
Refrigerator (cu. feet)	5	5	5	TBD	5	6	6	TBD	TBD	
Water Heater Cap. (gal. G/E w/DSI)	6	6	6	TBD	6	6	6	TBD	TBD	
Fresh Water Cap. (gal.)	38	38	38	TBD	38	40	40	TBD	TBD	
Waste Water Cap. (gal.)	32	32	32	TBD	32	32	32	TBD	TBD	
Gray Water Cap. (gal.)	32	32	32	TBD	32	32	32	TBD	TBD	
LP Gas Cap. (lbs.)	40	40	40	TBD	40	40	40	TBD	TBD	
Furnace BTUs (1,000s)	16	20	20	TBD	20	25	25	TBD	TBD	
Tire Size	14"	14"	14"	TBD	14"	14"	14"	TBD	TBD	
Awning	12'	14'	14'	TBD	15'	15'	15'	TBD	TBD	

^{*}This weight reflects the rolling average unit weight for each model. Your trailer weight will vary according to optional equipment.







Standards

- 1 Piece Seamless Roof
- 13,500 BTU A/C
- 20 lb. Gas Bottles
- 30 Amp Service
- Acrylic Sink
- AM/FM CD Player
- Awning with Drip Rail and Spouts
- Bedspread
- Border Accent Tape
- · Built-In Medicine Cabinet with Mirror in Bath

- · Cable Hook Up
- Innerspring Mattress
- · Large Overhead Cabinets
- · Microwave with Turntable
- Mini Blinds
- Monitor Panel
- Patio Door Light
- Power Vent in Bath
- R7 Insulation
- Radius Entry Door

- · Range Hood with 12V Light and Exhaust Fan
- Rear Bumper with Sewer Hose
- Roller Ball Bearing Drawer Guides
- Show Stopper (Fiberglass Ext.) Show Stopper LE (Metal Ext.)
- · Solid Wood Framed Mortise and Tenon Cabinet Doors
- Tinted Windows
- TV Antenna with Booster

In Addition to the **Standard Specifications** the Show Stopper Includes:

- 4 Stabilizer Jacks
- 6 Cubic Refrigerator
- · Fiberglass Exterior (not available on LE)
- · Gas/Electric Water Heater
- Spare Tire and Carrier

Options

Lighted Power Awning



Dealer Satisfaction Index:

Ratings of manufacturers, by dealers, have consistently awarded KZ top honors for excellence of design, reliability, overall quality and value, communications and dealer support.





Dealer:



Join our Family Forum at www.kzfamilyforum.com

ASK ABOUT OUR 1-YEAR LIMITED WARRANTY!

For more product details and in-depth information, visit us at www.kz-rv.com







