



THE INTELLIGENT FIFTH WHEEL

Sanibel

THE INTELLIGENT CHOICE!

San

SANIBEL | FIFTH WHEELS WWW.PRIMETIMERV.COM



» in-tel-li-gent, adj. smart; clever; sensible or rational; showing or resulting from an ability to think and understand things clearly and logically.

rime Time Manufacturing is proud to introduce Sanibel – a luxury fifth wheel built to stand unequivocally on its own with a level of intelligence that far exceeds the status quo. Our objective for Sanibel is simple: to outperform by every measure and to invoke an experience that anticipates and satisfies your every need with thoughtful and intelligent design. From its well designed, spacious interior, to its modern amenities and extra creature comforts, the Sanibel is your home away from home. Within minutes of entering, Sanibel can transform you. The interior is crafted around comfort, sight, and convenience. Modern cabinetry, residential appointments, and rich textures create a sophisticated space of warmth and elegance. Fabrics are specially treated to provide the softest touch and breathability for comfort in heat or cold. Every element of Sanibel will create a personal connection with the user that focuses on enjoyment and satisfaction.

» Sanibell 3250 Living Room In Cocoa Décor



» Whether it's the placement of the optional central vacuum system or the hidden trash can storage, with Sanibel, every detail is carefully considered.

The Intelligent Lighting Lackage

3

When choosing lighting for Sanibel, we took the same uncompromising approach to intelligent design. For instance, the "Stay Cool" LED lights found at the critical seating areas offer both a stunning presence and smarter thinking. Along with lower energy consumption and longer life, the LEDs emit significantly less heat helping to maximize your comfort both day and night.

The Intelligent Ritchen. * (Left) The Sanibel 3551 features a 20 Cubic Foot residential refrigerator powered by a 800 watt inverter.

he Intelligent Kitchen is symbolic of the genius behind Sanibel's inspiration. Work spaces and storage areas have been carefully designed and positioned for instinctive reach and use. Premium components have been selected for long term durability. An advanced appliance package will indulge your residential desires while brilliant cabinet doors and drawers made from Native American Cherry Wood will welcome you with handsome looks. The Intelligent Kitchen, like each and every detail of the Sanibel, has been examined and questioned to ultimately provide a single result – the highest level of owner satisfaction.

4





created equal. LED lights, "Quick Cool" ducted air conditioning, and extra storage details, make bedroom,

The Intelligent Bedroom

The expansive interior of the Sanibel was astutely designed to adapt its volume to your needs. A quick examination under the king size bed will expose a massive storage area that is up to 300% larger. Shoe storage in the wardrobe, six large vanity drawers, and multiple overhead cabinets are additional examples of intelligent space utilization. However, the creation of space was also a priority with Sanibel. That's why you will find extra "convenience inches" in the bed slide and large "hidden" drawers recessed into the front wall. Our designers even added radius corners to the Ever Pedic pillow top mattress to assist in traffic flow.





- » Sanibel's innovative "Quiet Cool" ducted return air conditioning system is truly an intelligent feature that will dramatically improve your comfort and convenience. Similar to what you would find in your home, Sanibel has designed return air ducts that pull air from both sides of your RV creating up to 25% more efficiency. Since the return air is no longer required on the bottom of the air conditioner, the unit can be fully sealed on the bottom, reducing condenser and blower noise by 75%.
- » Because your comfort is a priority, every Sanibel is standard with a 13,500 BTU air conditioner in the bedroom. Utilizing "Quiet Cool" technology, the air conditioner is connected to your main 15,000 BTU A/C to provide maximum cooling while maintaining an ultra-quiet sleeping environment. Dual temperature sensors provide maximum temperature control throughout your Sanibel.
- » Sanibel extends intelligent design to all parts of the fifth wheel including how the holding tanks are heated. Each tank is equipped with oversized (1)12 Volt heating pads for direct heat application. Every tank is then wrapped with (2) Radiant Shield Technology (R-38) to help spread the heat over the tank surface while protecting it from cold exterior temperatures. This intelligent design ensures that ALL of your holding tanks are adequately protected while also ensuring that ALL of the heat from your furnace stays INSIDE your Sanibel to maximize your comfort. Unlike forced air applications, customers also appreciate that you can activate the heat pads during transit for additional protection.





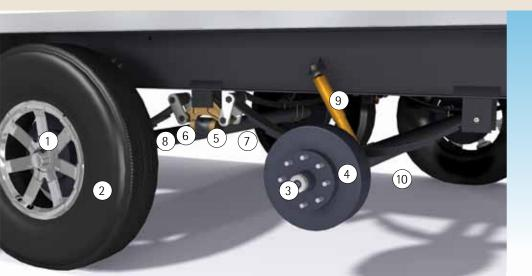
Roof Construction (R-52)*



- » 2. Heavy Duty EPDM Rubber Roof with 12 Year Warranty
- » 3. Walk-on Roof with 3/8" Decking
- » 4. Radiant Shield Technology (R-38)
- » 5. Two Layers of Fiberglass Insulation (R-14)
- » 6. 5" Snow Load Approved Rafters on 16" Centers
- » 8. Stain Resistant Vinyl Ceiling
- * R-Values Calculated at 80° Ambient Temperature

Floor Construction (R-52) *

- » 1. 12" I Beam Powder Coated Frame (Most Models)
- » 2. Enclosed Underbelly
- » 3. Radiant Shield Technology (R-38)
- » 4. "Floor Brace" Structural Enhancement Vapor Barrier
- » 5. 1/8" Plywood
- » 6. 3" Heavy Gauge Aluminum Floor Joists
- » 7. 3" Hi-Density EPS Foam (R-14)
- » 8. 1/8" Plywood
- » 9. 5/8" One-Piece Floor Decking
- » 10. Residential Grade Carpet Pad
- » 11. Deep Pile Residential Grade Carpeting
- » 12. Enclosed and Heated Galley Water Lines
- » 13. In-Floor Straight Line Heat Ducting
- * R-Values calculated at 80° Ambient Temperature



Suspension

(11)

(7)

5

(2)

(13)

The Intelligent Suspension!

(12)

(10)

(8)

(9)

- » 1. 16" Aluminum Wheels
- » 2. Upgraded Radial Tires
- » 3. "E-Z LUBE" Axle Hubs
- » 4. Heavy Duty 8-Lug Hub Face
- » 5. "E-Z FLEX" Rubberized Suspension
- » 6. Eight Point "Wet" Bolt Assembly
- » 7. Heavy Duty Brass Bushing Assembly
- » 8. Heavy Duty 1/2" Shackle Plates
- » 9. Heavy Duty Gas Shocks (4)
- » 10. Heavy Duty 7,000 lb. Axles (Most Models)









Sidewall Construction (R-14)

- » 1. "Dura Gloss" Gel Coated Fiberglass
- » 2. First Layer of 1/8" Plywood
- » 3. Second Layer of 1/8" Plywood
- » 4. Hi Density EPS Foam

8

» 5. Heavy Gauge Aluminum Framing

- » 6. Interior Layer of 1/8" Plywood Decor Board
- » 7. Strategically Placed Sheet Metal Backing Strips
- » 8. Aluminum Framed Window, Door, and Baggage Cut-Outs
- » 9. Radius Corner Blocks

5

8

7

6

4

9



When you take to the highway in Sanibel, your safety is a priority. Name brand radial tires offering high load capacities are mounted on your Sanibel with automotive style 8-lug wheel hubs. Inside the E-Z Lube hubs, you will find extra large brakes to maximize your ability to stop. Since you NEVER want to be broken down on the side of the road, your peace of mind is assured with a long list of "Best In Class" suspension features that offer heavy-duty dependability that will, in turn, provide years of reliable, stress-free towing.

(3)

2

(1)

Using a "no compromises" attitude, Sanibel's Super Turn front cap features a combination of industry-leading turning radius and advanced aerodynamics not normally found on high-profile luxury fifth wheels. Whether you are backing into tight campsites or maneuvering the city streets, Super Turn's uniquely engineered design will provide for an amazing 88 DEGREE TURNING RADIUS even on a short-bed, extended cab truck. You will also find that the Super Turn front cap has a soft, multi-contoured design that will cut through the wind to further enhance your towing experience while also improving your fuel economy.





ZERO DEGREE APPROVED

- » Tested at -13 Degrees
- » Heated, Enclosed Water Lines
- » Enclosed Underbelly
- » Heated Holding Tanks
- » 12 Volt Holding Tank Heat Pads
- » Radiant Shield Technology Wrapped Holding Tanks (R-38)
- » Double Layer of Fiberglass Insulation In Roof (R-14)
- » Radiant Shield Technology In Roof (R-38)
- » Digital Thermostat

R-Values calculated at 80° Ambient Temperature

- » 3" Hi-Density EPS Foam in Main Floor (R-14)
- » Radiant Shield Technology Under Main Floor (R-38)
- » Double Layer of Fiberglass Insulation In End Walls (R-14)
- » Radiant Shield Technology In End Walls (R-38)
- » Insulated Slide Room Floors (R-38)
- » Insulated Bath and Bed Deck Floors (R-38)
- » Heated Pass Thru Storage

» Dual Attic Vents

» Heated Universal Docking Center


-13° OUTSIDE

The Intelligent Thermal Package!

With an impressive list of construction innovations, Sanibel is creating a new standard for four season living. To prove the worthiness of Sanibel's intelligent design, we partnered with a world leader in heating and cooling technology – Dometic Corporation – and subjected a Sanibel to rigid testing in their famous extreme temperature test chamber. During the test, with temperatures below zero degrees, every room inside the Sanibel remained warm and comfortable.

Of course, inside temperatures are only part of the story. With our Intelligent Thermal Package, all the holding tanks and dump valves remained completely operational and the enclosed and heated galley water lines remained completely functional.

Not everyone needs this kind of protection, but when four season comfort becomes important, make an intelligent choice – ask for a Sanibel.



Comfort INDOORS






Forest River's Optional 2 Year Warranty Included At No Charge!



Double Volume Pantry



Four Season Comfort Starts With A 40,000 BTU Furnace



Large and Heated



Exterior Entertainment Center (TV not included)



Hydraulic Front Landing Gear Are Fast And Powerful



One Touch Electric Stabilizer Jacks



A 30" Residential OTR Microwave **Expands Your Cooking Options**



The Universal Docking Center Offers Amazing Convenience



A 90 AMP (12V) Converter Will **Keep Your Sanibel Powered**

STANDARDS & OPTIONS

CONSTRUCTION

- **FTFRNABOND** Construction
- * 2" Laminated Aluminum Framed Sidewalls * 3" Laminated Aluminum Framed Main Floor
- * 5/8" One-Piece Floor Decking
- * Laminated Aluminum Framed
- Slide Room Walls And Roofs
- * Welded Construction
- * 100% Glue Coverage On All Laminated Parts
- * EGS Backers In Walls And Floors
- The Intelligent Thermal Package * Tested At Zero Degrees
- * Heated, Enclosed Water Lines
- * Enclosed Underbelly
- * Heated Holding Tanks
- * 12 Volt Holding Tank Heat Pads
- * Radiant Shield Technology Wrapped Holding Tanks (R-38)*
- * Double Layer Of Fiberglass Insulation In Roof (R-14)
- * Radiant Shield Technology In Roof (R-38)*
- * 3" Hi-Density EPS Foam in Main Floor (R-14) * Radiant Shield Technology
- Under Main Floor (R-38)* * Double Layer Of Fiberglass
- Insulation In End Walls (R-14)
- * Radiant Shield Technology In End Walls (R-38)* * Insulated Slide Room Floors (R-38)*
- * Insulated Bath And Bed Deck Floors (R-38)*
- * Heated Pass Thru Storage
- * Heated Universal Docking Center "DURA GLOSS" Hi-Temp Fiberglass Sidewalls 5" Truss Rafters, 16" On Center 3/8" Walk-On Roof Decking One-Piece Rubber Roof With 12 Year Warranty Powder Coated I-Beam Frames Drop Frame Storage

STANDARDS & OPTIONS

Oversized Pass Thru Storage With Intelligent Design Pass Thru Luggage Tie Downs "SUPER TURN" Aerodynamic Fiberglass Front Cap Automotive Styled Fiberglass Rear Cap Upgraded Oetiker Clamp Ring Water Line Fittings

UTILITIES

Electric Rear Jacks Hvdraulic Front Landing Gear "SOLID STANCE" Front Jack Legs "SOLID STANCE" Oversized Landing Pads Convenient Hydraulic Selector Valves 15,000 BTU Premium Air Conditioner "Quiet Cool" Vented Return Air Ducting System 2nd A/C In Bedroom - "Quiet Cool" With Dual Zone Temperature Sensors 40,000 BTU Furnace Digital Thermostat 12 Gallon Quick Recovery Water Heater Direct Spark Ignition On Water Heater Water Heater By-Pass Hi-Capacity Water Pump 50 AMP (110) Power Detachable Power Cord 90 AMP (12V) Converter Washer/Drver Prep Dual 30# LP Bottles CO Detector LP Detector Smoke Detector Fire Extinguisher Fresh Water Capacity - 64 Gallons Black Water Capacity - 50 Gallons

Gray Water Capacity - 90 Gallons







EXTERIOR STANDARDS

- The Intelligent Suspension * "E-Z FLEX" Rubberized Suspension
- * Heavy Duty Shock Absorbers
- * 16" Aluminum Wheels
- * 8 Lua Wheels
- * Upgraded Radial Tires
- * Eight Point Greasable "Wet" Bolts
- * Long Lasting Brass Bushings
- * Long Lasting 1/2" Shackle Plates
- * 7.000 Pound Axles
- * "E-Z LUBE" Greasable Axle Hubs

Exterior Entertainment Center That Includes:

- * Swing Arm TV Bracket * Exterior AM/FM/CD Stereo w/Speakers
- * Coax TV Connection

* 110 V Electrical Outlet

Universal Docking Center That Includes:

- * Intelligent System Switch Panel
- * Outside Shower w/15' Flex Hose
- * Black Tank Flush
- * EZ Winterization Valve And Connection
- * Easy Access Low Point Drains
- * Low Point Drain Shut-Offs
- * City Water Connection
- * Battery Disconnect
- * Separate Cable and Satellite Connection * Holding Tank Gate Valve Pull Handles
- * Liaht
- * Ducted Heat
- * No Mess Drain Tube Electric Awning With Adjustable Arms
- Slam Latch Baggage Doors With
- "Dura Gloss" Finish
- Magnetic Baggage Door Catches

*** *** **

••

•••

Swing-Out Grab Handle Hitch Cover Undermount Spare Tire Digital Ready TV Antenna With Booster Dual Vented Attic Rear Back-Up Lights Rear Ladder 2 Scare Lights DOT Approved Deep Tint Safety Glass Easy Access Fresh Water Drain Valve Extra Large PVC Sewer Hose Storage Extended Drip Spouts

INTERIOR STANDARDS

Native American Glazed Cherry Hardwood Cabinet Doors Native American Glazed Cherry Hardwood Drawers

Baltic Birch Residential Drawer Boxes

- The Intelligent Kitchen * 12' SBS Refrigerator
- * 20' Residential Refrigerator (Residential Models Only)
- * 30" OTR Microwave
- * Deluxe Range With Heavy Grates
- * LG Solid Surface Kitchen Countertop
- * LG Solid Surface Flush-Mount Sink Covers
- * High Arch Kitchen Faucet With Spraver
- * 13 Gallon Trash Can (Most Models)
- * Pots-N-Pans Drawer
- * Full Extension Drawer Guides
- * Armstrong® "Tough Guard" Linoleum w/5 Year Wear Warranty

••

3551 RESIDENTIAL

3250

3500

3550

Lane[®] Furniture Residential

Recliners (Where Applicable)

SPECIFICATIONS

Dinette With Leaf And Storage Drawer (4) Dinette Chairs With Hidden Storage "Atrium" Dinette Windows Decorative "Space Saving" Atrium Window Moldings Laptop/Cell Phone Charging Station At Dinette

The Intelligent Lighting Package

- * "Stay Cool" Adjustable LED
- * "Stav Cool" Adjustable LED Reading Lights Above Recliners
- * "Stay Cool" Adjustable LED Reading Lights Above Bed
- * "Stay Cool" LED Ceiling Light Above Sofa
- * "Stay Cool" LED Vanity Light In Bath
- * Flush Mount LED Ceiling Lights With High Dispersion Lenses

* Easy-To-Reach Welcome Home Lighting * Safety Step Lights With Illuminated Switch

- Deluxe Power Vent Fan With Remote Lid End Table On RL Models
- Wood Assist Handle At Main Entrance
- King Size Showers
- Adjustable Shower Faucet
- Deluxe "Skyview" Skylight With 6'8" Of Headroom
- "STOR MOR" Shower Caddy
- Dual Lever Bath Faucet
- Linen Cabinet 12V Power Vent Fan In Bath
- Hi-Rise Porcelain Toilet Heated Bathroom

THE INTELLIGENT BEDROOM

- * 30" Deep Bedroom Slide
- Room (N/A 3600,3601)
- * Massive Under-bed Storage
- * Walk In Closet with Easy Access Light Switch
- * Shoe Storage In Closet

040 ****** 040 ⁹⁴

00

SPECIFICATIONS									
	3050	3250	3251	3500	3501	3550	3551	3600	3601
Ship Weight	11,834	12,461	12,461	12,505	12,505	12,365	12,365	12,640	12,640
Carrying Capacity	3,607	2,980	2,980	2,936	2,936	3,076	3,076	2,801	2,801
Hitch Weight	2,498	2,472	2,472	2,255	2,255	2,432	2,432	2,335	2,335
Length	36' 8"	38" 4"	38' 4"	39' 2"	39' 2"	39' 2"	39' 2"	40' 2"	40' 2"
Height	13' 1"	13' 1"	13' 1"	13' 1"	13' 1"	13' 1"	13' 1"	13' 1"	13' 1"

3600

- * Stainless Steel Kitchen Sink With Extra Deep Bowls



Large LED Television

Lane® Furniture Residential Hide-A-Bed

Residential DVD Player With 5.1 Speakers Day/Night Shades In Living Area

* Extra Wide Vanity With Six Large Storage Drawers * Four Hidden Drawers In Front Cap Large LED Bedroom TV King Size "Ever Pedic" Luxury Foam Pillowtop Mattress Radius Corner Mattress For Increased Mobility Decorative Bedroom Pillows

Stackable Washer/Dryer Prep

Easy-To-Use Wardrobe Door

Glass Bedoom Entrance Door

Cell Phone Charging Station

Generator Install - Onan 5.5KW

Central Vacuum With 30' Hose

4 GED 🔶 GED PANTR

3601 RESIDENTIAL

Champagne High Gloss Flberglass

"LEVEL UP" 6 Point Auto Leveling System

11

Travel Locks

Trail Air Pin Box

Generator Prep

Dual Pane Windows

Slide Out Awnings

OPTIONS

Fireplace

Solid Cherry Sliding Wardrobe Doors

- Reading Lights Above Sofa

DSI QUALITY CIRCLE AWARD WINNER - 2010, 2011, 2012, 2013

Prime Time Manufacturing is proud to be recognized as an industry leader in value, reliability, and overall quality by the Recreational Vehicle Dealers Association. This was accomplished by committing ourselves to "A Higher Standard" in design, construction, testing, and customer service. Check us out - we know you'll be impressed!





PRIME TIME

www.primetimerv.com



HERE'S JUST A SAMPLE OF THE BENEFITS*

Mobile Mechanic Fuel Delivery Service Assistance Free Jump Starts Tire Changes Custom Trip Routing and Maps \$2000 Trip Interruption Appointment Assistance

24 Hour Emergency Messaging

*Exclusions and restrictions apply. See member guide for details.



whenever possible for the

following reasons:

I) Forest River, Inc. dealers are independently owned and operated businesses so priority service and scheduling is at their discretion and is often provided to customers that purchased their unit at that dealership.

Lock Out Service

2) Purchasing locally allows customers to establish meaningful relationships with a dealer, enhancing the RV experience through assistance with product questions, user tips or RV regulations for your state or country, and much more!

3) Canadian customers must meet requirements to bring an RV purchased out of the country to their home. These requirements may involve additional inspections Forest River, Inc. encourages and certifications, taxes and fees. Your local Canadian Dealer is a professional at our customers to purchase their Forest River products from a local dealership meeting these requirements.

> 4) Scheduling timely warranty repairs and adjustments through a local dealership provides far greater flexibility and convenience to you, the customer!

It is the goal of Forest River, Inc. that all of our RV owners fully enjoy the RV experience and that customer satisfaction meets or exceeds their expectations!

All illustrations and specifications contained in this literature are based on the latest product information at time of publication. Time Manufacturing Prime reserves the right to make changes in prices, colors, materials, equipment and specifications at anytime, without notice, and assumes no responsibility for any error in this literature. All units are shipped F.O.B. point of manufacture.

F-66-367 © 2013 Forest River Litho U.S.A.





A Berkshire Hathaway company.