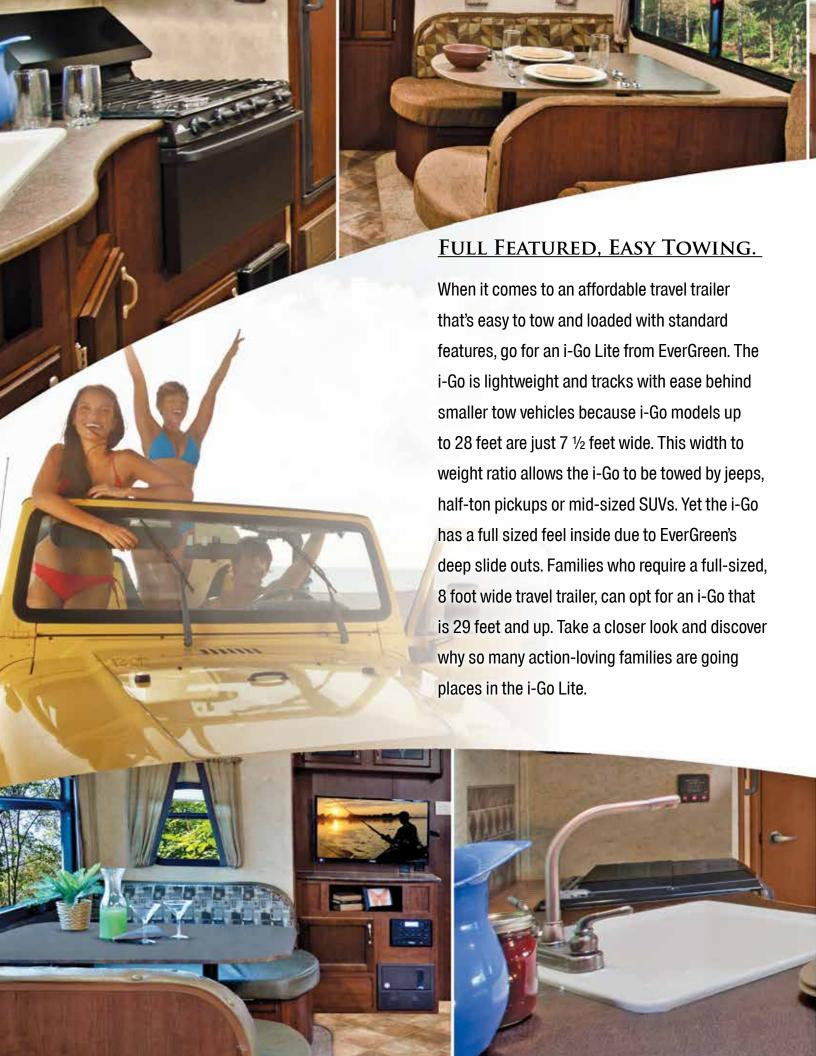
Lightweight - Affordable - Quality









DESIGNED TO GO THE DISTANCE – AND THEN SOME.

Built with "the EverGreen difference," i-Go is constructed to provide you years of trouble-free service.

CONSTRUCTION FEATURES

WALLS

- 1. ComposiTek™Inner Liner
- 2. DuraLite aluminum frame
- 3. High-density, block foam insulation
- 4. Plywood substrate
- 5. Glossy fiberglass reinforced exterior

ROOF

- 6. ComposiTek™Inner Liner
- 7. Fully welded, crowned aluminum frame
- 8. High-density, block foam insulation
- 9. Plywood substrate
- 10. Reflective, white TPO roofing

FLOOR

- 11. Enclosed seamless underbelly
- 12 Woven plastic floor brace
- 13. Plywood substrate
- 14. DuraLite aluminum frame
- 15. High density block foam insulation
- 16. Plywood substrate
- 17. Padded no crack vinyl floor
- 18. Steel I-beam frame

DURALITE[™] DOUBLE WELDED ALUMINUM STRUCTURE

i-Go is built with the DuraLite[™] Double Welded Aluminum Structure. It includes six-sided double-welded aluminum frame construction in the walls, roof and floors, with header framing around all doors, windows and baggage door openings. This strong, durable frame eliminates flexing and reduces leaks. So it's superior to wood construction used in other travel trailers, which can rot when exposed to water.

VACUUM LAMINATION

Like most EverGreen RVs, i-Go is built with vacuum lamination in the walls, roof and floor. Dense, block foam insulation is coated with a urethane adhesive which becomes super bonded under the heat and high pressure of EverGreen's vacuum lamination process. This results in a stronger, yet lighter and more durable coach that's better insulated for all seasons.





COMPOSITEK

Four times the strength of plywood, ComposiTek™inner sidewalls and ceiling panels are far superior to wood. Composite materials resist moisture, which can lead to rot, mold and mildew that destroy other travel trailers. Composites also weigh as much as 20 percent less, making the coach lighter and easier to tow with the vehicle you already own. And because ComposiTek™ replaces plywood elements in the i-Go Lite, there are less harmful VOCs, such as formaldehyde, allowing your family to breathe easier in an EverGreen.



With the double door refrigerator/freezer, microwave and three-burner range, everything is set to prepare meals.



SPACE TO UNWIND AND RECHARGE.

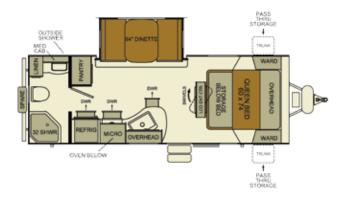
Reliving the thrills of the day inside a comfortable, well-equipped coach is almost as important as the outdoor experiences themselves. Apart from its upscale amenities, i-Go comes with slide-outs that are six inches deeper than the competition, opening up lots of living space. Need more room? Ask your dealer about the new eight-footwide i-Go models now available.

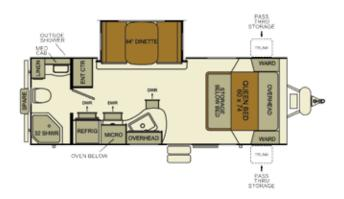
Deeper, 42-inch slide-outs, six inches deeper than the competition, provide a more spacious and comfortable interior..

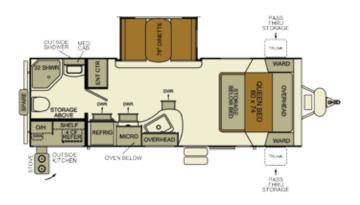
The well-crafted, solid wood cabinets are screwed and glued—never stapled—with solid wood panels.

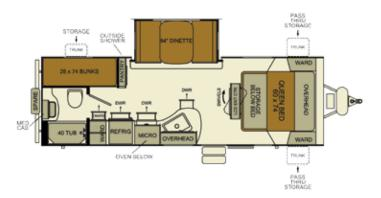


Furniture Features Linoleum









^{*}Estimated weights. Specifications subject to change.

MODEL G220RB

Total Dry Weight (UVW)	4.650
	,
Dry Hitch Weight (LBS)	495
GVWR (LBS)	5,995
Fresh Water Capacity (GAL)	36
Gray Water Tank Capacity (GAL)	29
Black Water Tank Capacity (GAL)	29
LP Capacity (LBS)	40
Cargo Carrying Capacity (LBS)	1,046
Overall Length	25' 6"
Height (including A/C)	10' 8"
Width	7' 7"
Bed Size	60" x 74"
Power Awning Length	15'
Tire Size	ST205/75R14-C
	•

MODEL G221RB

Total Dry Weight (UVW)	4,650
Dry Hitch Weight (LBS)	495
GVWR (LBS)	5.995
Fresh Water Capacity (GAL)	36
Gray Water Tank Capacity (GAL)	29
Black Water Tank Capacity (GAL)	29
LP Capacity (LBS)	40
Cargo Carrying Capacity (LBS)	1,046
Overall Length	25' 6"
Height (including A/C)	10' 8"
Width	7' 7"
Bed Size	60" x 74"
Power Awning Length	15'
Tire Size	ST205/75R14-C

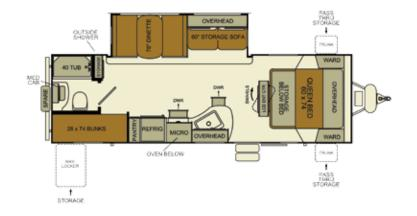
MODEL G236RBK

Total Dry Weight (UVW)	4,841
Dry Hitch Weight (LBS)	589
GVWR (LBS)	6,295
Fresh Water Capacity (GAL)	36
Gray Water Tank Capacity (GAL)	29
Black Water Tank Capacity (GAL)	29
LP Capacity (LBS)	40
Cargo Carrying Capacity (LBS)	1,055
Overall Length	26' 4"
Height (including A/C)	10' 8"
Width	7' 7"
Bed Size	60" x 74"
Power Awning Length	14'
Tire Size	ST205/75R14-C

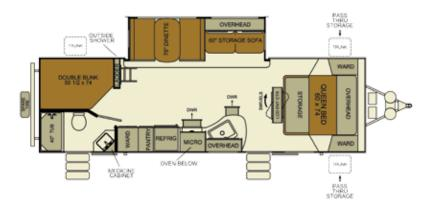
MODEL G239BH

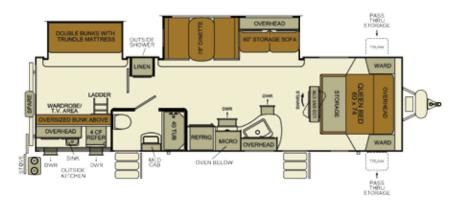
Total Dry Weight (UVW)	4,820
Dry Hitch Weight (LBS)	515
GVWR (LBS)	6,295
Fresh Water Capacity (GAL)	36
Gray Water Tank Capacity (GAL)	29
Black Water Tank Capacity (GAL)	29
LP Capacity (LBS)	40
Cargo Carrying Capacity (LBS)	1,176
Overall Length	27' 3"
Height (including A/C)	10' 8"
Width	7' 7"
Bed Size	60" x 74"
Power Awning Length	16'
Tire Size	ST205/75R14-C

Furniture Features Linoleum









^{*}Estimated weights. Specifications subject to change.

MODEL G256BH

Total Dry Weight (UVW)	5,108
, , ,	· · · · · · · · · · · · · · · · · · ·
Dry Hitch Weight (LBS)	593
GVWR (LBS)	6,495
Fresh Water Capacity (GAL)	36
Gray Water Tank Capacity (GAL)	29
Black Water Tank Capacity (GAL)	29
LP Capacity (LBS)	40
Cargo Carrying Capacity (LBS)	1,088
Overall Length	28' 10"
Height (including A/C)	10' 8"
Width	7' 7"
Bed Size	60" x 74"
Power Awning Length	17'
Tire Size	ST205/75R14-C

MODEL G281RLDS

T	F 750
Total Dry Weight (UVW)	5,752
Dry Hitch Weight (LBS)	670
GVWR (LBS)	8,795
Fresh Water Capacity (GAL)	50
Gray Water Tank Capacity (GAL)	58
Black Water Tank Capacity (GAL)	29
LP Capacity (LBS)	40
Cargo Carrying Capacity (LBS)	2,078
Overall Length	32'-5"
Height (including A/C)	11'-1"
Width	8'
Bed Size	60"x74"
Power Awning Length	20'
Tire Size	ST225/75R15-D

MODEL G282BHDS

Total Dry Weight (UVW)	5,969
Dry Hitch Weight (LBS)	670
GVWR (LBS)	8,795
Fresh Water Capacity (GAL)	50
Gray Water Tank Capacity (GAL)	29
Black Water Tank Capacity (GAL)	29
LP Capacity (LBS)	40
Cargo Carrying Capacity (LBS)	1,861
Overall Length	32'
Height (including A/C)	11'-1"
Width	8'
Bed Size	60"x74"
Power Awning Length	16'
Tire Size	ST225/75R15-D

MODEL G318BHS

Total Dry Weight (UVW)	*6,315
Dry Hitch Weight (LBS)	1,056
GVWR (LBS)	8,795
Fresh Water Capacity (GAL)	36
Gray Water Tank Capacity (GAL)	29
Black Water Tank Capacity (GAL)	29
LP Capacity (LBS)	40
Cargo Carrying Capacity (LBS)	1,381
Overall Length	35' 7"
Height (including A/C)	11' 1"
Width	8'
Bed Size	60" x 74"
Power Awning Length	16'
Tire Size	15"

Lightweight - Affordable - Quality



Standard Features

Construction

- Steel I-beam frame
- Vacuum-laminated sidewalls, roof and floor
- ComposiTek[™] inner liner on interior walls and ceiling
- Tough fiberglass reinforced exterior
- Fully welded DuraLite aluminum framed sidewalls, roof and floor includes window framing
- · Crowned roof fully laminated with white, reflective TPO material
- Protective enclosed underbelly

Exterior

- Automotive style, frameless windows with dark tint
- · Porch light
- 14 or 15-inch radial, nitro-filled tires with steel rims
- Outside shower
- Exterior speakers
- Four, frame-mounted stabilizer jacks
- Awning
- · Radius entry door with large grab handle
- Large pass-through storage
- Designer graphics
- Double entry steps
- Spare tire and kit with cover

Utilities

- Six-gallon gas/electric direct spark ignition water heater
- Detachable powercord
- (2) 20-pound LP tanks with hard cover
- Exterior LCD TV hook up with bracket, cable hookup
- Furnace

- Ducted roof A/C
- TV antenna and booster
- · Electronic tank readout
- · Water pump with winterizing inlet
- Fire extinguisher, carbon monoxide detector, smoke alarm
- Gear-driven 4-point slide-out system

Kitchen

- · Padded 'No Crack' vinyl flooring
- · Large kitchen window with blind
- · Full-size composite sink with cover and gooseneck faucet
- · Screwed and glued solid wood cabinetry
- Microwave
- Three burner range
- Double door refrigerator/freezer

Living

- Entertainment center
- AM/FM/DVD/CD, with USB/SD port
- · Ceiling speakers

Bath

- · Foot flush toilet
- Full tub/or neo-angled shower
- Skylight over shower/tub
- · Large medicine cabinet and mirror
- Towel hooks
- Power exhaust fan

Bedroom

- Queen bed with inner spring mattress
- · Under-bed storage with lift struts
- Bed spread, headboard
- Dual wardrobe

Options

- 15K BTU Air Conditioner
- 15K Low Pro A/C (220, 221, 236, 239 only)
- 50AMP Service w/2nd AC Prep (318 only)
- 28" TV
- 32" TV (N/A 221)
- Hide-A-Bed (256, 281, 282, 318 only)
- Aluminum Wheels
- Dual Pane Windows
- E Cube Game Chairs-ipo lower bunk (318)
- Power Awning
- Power Tongue Jack
- Shower Enclosure
- Tankless Water Heater
- Outside Grill
- Murphy Bed (221, 236 only)
- Power Stab Jacks Front & Rear

Optional Executive Package

- Power awning
- Aluminum Wheels
- Solid surface Corian™countertops in the kitchen

"Peace of Mind" Warranty

We're so confident in our quality that we're willing to stand behind our travel trailers and fifth-wheels with one of the best warranties in the industry.

- 1-Year Limited Warranty
- 3-Year Limited Structural Warranty*
- 12-Year Roofing Materials Warranty
- 1-Year Free Roadside Assistance Program

*Contact your EverGreen dealer for an applicable copy of all limited warranties

*Product and specifications subject to change without notice



Mineral Decor



Sienna Decor

You

Compliments of:













