



BIG THINGS COME IN SMALL PACKAGES





SC291BHSS PEBBLE

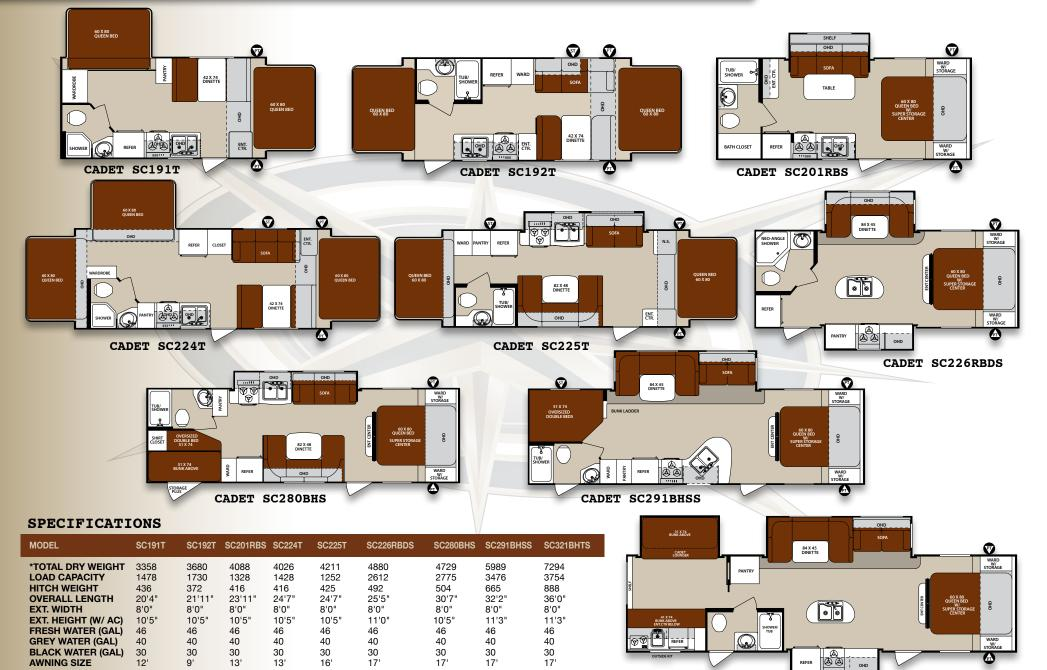
SC225T SADDLE

SC225T SADDLE / SC291BHSS PEBBLE (Both shown with optional wood planked vinyl flooring)

As with every series designed by Surveyor, a premium is placed on superior craftsmanship and unmatched value. By combining lightweight floorplans and efficient design, the Cadet delivers superior camping comfort.

NV





*We know weights and dimensions are an important part of your buying decision. Surveyor weighs every model to ensure accuracy, although refinements to the product can create variations to weights and dimensions. Review a current model at your nearest authorized Surveyor Dealer today.

16'

17'

17'

17'

17'

13'

AWNING SIZE

12'

9'

13'

REFER

CADET SC321BHTS

OHD



HIGH END FEATURES AT A VALUE PRICE

1.81




SP285RBDS JAVA

Sporty and innovative, the Sport Series offers you a true residential feel. Our Island Kitchen sink and high rise faucet with pull out sprayer is just one example of our commitment to your outdoor adventure.

WZ

SP240RBS JAVA

The Sport series provides you with everything you need for your next trip and more. The kitchen of our SP240RBS is designed to be efficient and provide you with abundant storage for all the necessities.





DESIGNED FOR COMFORT AND CONVENIENCE

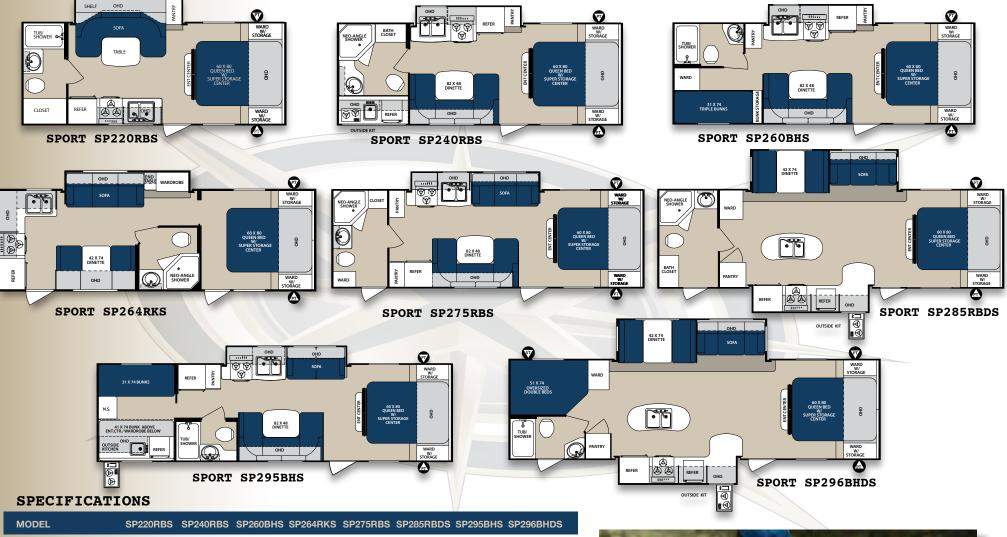
こうちゃうち こうちょう ちょうちょう ちょうちょう ちょうちょう



SP220RBS SADDLE The smart choice for those who choose to travel well but light.

12.25





*TOTAL DRY WEIGHT	4415	4759	4850	5124	4973	6513	5644	6606
LOAD CAPACITY	3038	2829	2667	2499	2532	4405	1931	4300
HITCH WEIGHT	453	588	517	623	505	758	575	746
OVERALL LENGTH	25'5"	27'3"	28'9"	29'9"	30'3"	32'7"	33'11"	34'3"
EXT. WIDTH	8'0"	8'0"	8'0"	8'0"	8'0"	8'0"	8'0"	8'0"
EXT. HEIGHT (W/ AC)	10'5"	10'5"	10'5"	10'5"	10'5"	11'3"	10'5"	11'3"
FRESH WATER (GAL)	46	46	46	46	46	46	46	46
GREY WATER (GAL)	40	40	40	60	40	40	40	40
BLACK WATER (GAL)	30	30	30	30	30	30	30	30
AWNING SIZE	15'	13'	16'	20'	20'	18'	18'	20'

*We know weights and dimensions are an important part of your buying decision. Surveyor weighs every model to ensure accuracy, although refinements to the product can create variations to weights and dimensions. Review a current model at your nearest authorized Surveyor Dealer today.





WELCOME TO FIRST CLASS CAMPING





SV32RBDS SADDLE

You will feel right at home in our Island Kitchen models, spacious countertops provide you with the room you need to prepare even the most elaborate meals.

WU

TAKE FLIGHT FROM THE ORDINARY

Whether it's time for dinner or you are just sitting back to relax, the "Vista Lounge" sofa slide in the SV34BHTS with its panoramic windows brings the outside in for more natural light and great views.





THE BEST WAY TO ENJOY ISLAND LIVING



SV34RLTS JAVA

The Pilot SV34RLTS triple slide offers you all the comforts of home, even at the most remote camping spot. A large LED TV, an electric fireplace, a fully equipped kitchen and a spacious bedroom are the hallmarks of the SV34RLTS.





MODEL	SV27RBS	SV32RBDS	SV34RKDS	SV34RLDS	SV34RLTS	SV34BHTS
*TOTAL DRY WEIGHT LOAD CAPACITY HITCH WEIGHT OVERALL LENGTH EXT. WIDTH EXT. HEIGHT (W/ AC) FRESH WATER (GAL) GREY WATER (GAL) BLACK WATER (GAL)	6293 3144 637 28'8" 8'0" 11'3" 46 40 30	6934 3476 665 32'2" 8'0" 11'3" 46 75 35	7164 3994 998 35'7" 8'0" 11'3" 46 60 30	7034 4031 905 36'0" 8'0" 11'3" 46 40 30	7442 3961 1198 34'9" 8'0" 11'3" 46 75 35	7931 3121 892 36'0" 8'0" 11'3" 46 40 30
AWNING SIZE	20'	20'	20'	20'	20'	17'

*We know weights and dimensions are an important part of your buying decision. Surveyor weighs every model to ensure accuracy, although refinements to the product can create variations to weights and dimensions. Review a current model at your nearest authorized Surveyor Dealer today.



FIFTH'S

ACTUALLY, THERE IS A PLACE LIKE HOME



SVF293RLTS JAVA

15

Features and quality you expect. Our handcrafted furniture built in the USA, 8 cubic foot refer, 22" oven and a standard fireplace are just a few of the high end items you will find in a Surveyor Fifth Wheel.

SVF293RLTS JAVA

No need to make sacrifices while you travel. The Surveyor Fifth Wheel series boasts standard solid surface countertops, an undermount sink with solid surface covers, and a residential pull out sprayer faucet. Modern conveniences on the road.



FIFTH'S

HALF TON TOWABLE

-

SVF278RLDS SADDLE

The SVF278RLDS is perfect for the traveler that doesn't want to own a gas guzzler, our half ton Fifth Wheel line up takes advantage of today's more economical pickup trucks.

NW

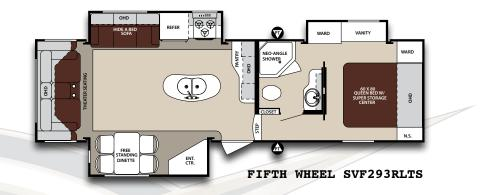
FIFTH'S

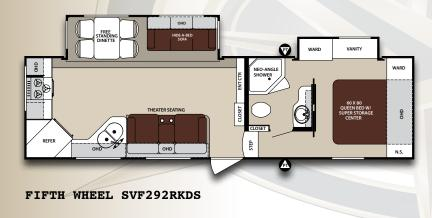
FLOORPLANS AND SPECIFICATIONS ST=STORAGE PT=PASS THRU STORAGE OHD=OVERHEAD CABINET

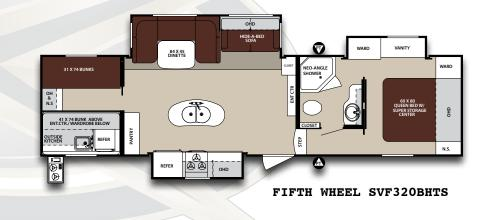




FIFTH WHEEL SVF278RLDS







SPECIFICATIONS

MODEL	SVF278RLDS	SVF292RKDS	SVF293RLTS	SVF320BHTS
*TOTAL DRY WEIGHT	7769	8266	8496	8943
LOAD CAPACITY	2481	3398	3456	2690
HITCH WEIGHT	1450	1504	1792	1473
OVERALL LENGTH	30'4"	32'10"	32'10"	35'8"
EXTERIOR WIDTH	8'0"	8'0"	8'0"	8'0"
EXTERIOR HEIGHT W A/C	12'5"	12'3"	12'7"	12'10"
FRESH WATER(GAL)	47	47	47	47
GREY WATER(GAL)	75	75	75	75
BLACK WATER(GAL)	35	35	35	35
AWNING SIZE	12'	20'	20'	20'

*We know weights and dimensions are an important part of your buying decision. Surveyor weighs every model to ensure accuracy, although refinements to the product can create variations to weights and dimensions. Review a current model at your nearest authorized Surveyor Dealer today.

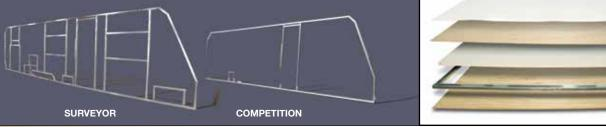




SURVEY THE ADVANTAGES



Sport





PASS THRU STORAGE You will find all the room you need in your fully finished exterior compartment, the large 32" X 15" baggage door gives you plenty of room for all your camping needs. No raw wood or exposed aluminum here, just the quality and peace of mind you deserve.



BARRELED ROOF CONSTRUCTION Our barreled roof gives you the height you deserve, the 82 ½" interior headroom is one of the highest in its class. The radius aluminum roof rafters on 16" centers and consistent thickness of the rafters gives you one of the strongest roofs today, we even offer a rear ladder for easy access to clean and maintain your seals, If the trailer that you are considering doesn't offer this, there is a pretty simple reason for that, they don't want you on their roof. Makes you wonder how strong is it?

SUPERIOR CONSTRUCTION

Surveyor is one of the strongest light weight trailers because of our aluminum framed openings and lamination process. High quality materials, 100% glue coverage and fully framed aluminum floor, roof, walls, front and backs provide you a structure for peace of mind. Not found in most RV's today.



LED AWNING LIGHT The integrated LED awning light provides you with an abundance of light for added safety and security. (Standard in Exterior Luxury package)



FRESH WATER Like to carry this much fresh water? You can now, Surveyor's 46 gallon fresh water tank allows you to camp longer.



RADIUS SHOWER CURTAIN You will have a little more room to move around in your shower with our residential style radius door. With the curved design and sliding door you won't have to worry about that plastic shower curtain sticking to you or allowing water to get out.



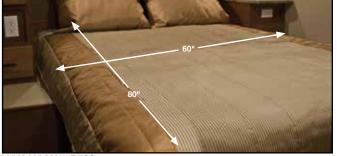
SOLID OAK CABINETRY

Quality, solid built cabinet doors are all raised panel, not only the upper doors but the lower doors as well. Some manufacturers put in the raised uppers, but not the lowers to save money, just open and close the doors a and you will feel the quality of our doors. You will also quickly notice our residential hidden and adjustable hinges.



EZ GLIDE TABLE

Setting up your dinette for eating or sleeping is made "EZ" with our convenient swing up and down table, no more lifting that heavy bulky table, just pull the release, it's that "EZ". Want to use it in more ways? In the down position it makes a great coffee table or even take it outside.



60" X 80" MATTRESS You'll sleep like a king on our fully sized bed, don't be fooled by those "RV" or "short" queen sized beds. We give you the extra room so you can stretch out and not have you feet hanging off the end of the bed. We can also provide you an upgraded Serta™ mattress for even more comfort.



Pilot



FIFTH WHEEL

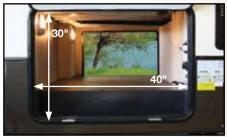





ONE PIECE PAINTED FIBERGLASS FRONT CAPS Surveyor's one piece painted fiberglass front caps provide superior aerodynamics to help save fuel and protect from road debris. Our convenient LED docking lights help you light up when hooking or unhooking at night.



LED AWNING LIGHT The integrated LED awning light provides you with an abundance of light for added safety and security. (Standard in Exterior Luxury package)



EXTERIOR STORAGE Our Fifth Wheels give you even more room with our 40" X 30" storage door and our "Z" frame design, largest storage in its class.



BATTERY DISCONNECT Standard in all Fifth Wheels, this convenient switch lets you power down all 12V.



UTILITY CENTER (FW) Our centralized utility center provides all of your hook-ups in one convenient location. Standard on all Fifth Wheels.



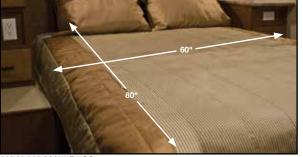
FIREPLACE AND 50 AMP SERVICE Standard on Fifth Wheels and optional on Pilots. No worries about having enough power to run all of your appliances. The fireplace offers additional electric heat, saves on your propane costs.



8 CUBIC FOOT REFRIGERATOR Standard on all Fifth Wheels and Pilot travel trailers, this large refrigerator provides you more room for all your perishables.



BARRELED ROOF CONSTRUCTION (TT) Our barreled roof gives you the height you deserve, the 82 ½" interior headroom is one of the highest in its class. The radius aluminum roof rafters on 16" centers and consistent thickness of the rafters gives you one of the strongest roofs today, we even offer a rear ladder for easy access to clean and maintain your seals, if the trailer that you are considering doesn't offer this, there is a pretty simple reason for that, they don't want you on their roof. Makes you wonder how strong is it?



60" X 80" MATTRESS You'll sleep like a King on our fully sized bed, don't be fooled by those "RV" or "short" queen sized beds. We give you the extra room so you can stretch out and not have your feet hanging off the end of the bed. We can even provide you an upgraded Serta™ mattress for even more comfort.



40" SHOWER Our spacious 40" one piece fiberglass shower with triple sliding doors and 59" adjustable slide shower head.



DYSON CLOSET Standard on Fifth Wheels, the portable Dyson Vacuum allows you to sweep on any surface, vinyl or carpet. With the easy clean out, you don't have to worry about dusty, damp bags you have to dump.



SOLID SURFACE COUNTERTOP Standard on all Fifth Wheels and Pilot travel trailers, our solid surface countertops give you the high end amenities you deserve.

PACKAGES

CADET

INTERIOR LUXURY PACKAGE: RAISED PANEL CABINET DOORS WITH RESIDENTIAL HIDDEN HINGES, AM/FM/CD/DVD STEREO SYSTEM WITH REMOTE CONTROL, 6 GAL. G/E DSI WATER HEATER, DUCTED AIR CONDITIONING WITH "QUICK COOL" FEATURE, DOUBLE DOOR REFRIGERATOR, SKYLIGHT OVER TUB/SHOWER QUILTED TENT/BUNK MATTRESSES (WHERE APPLICABLE).

EXTERIOR LUXURY PACKAGE: LED AWNING LIGHT BAR, 20# LP BOTTLES WITH ABS COVER, DETACHABLE 30 AMP POWER CORD, DUAL BATTERY RACK, BLACK TANK FLUSH, OUTSIDE SHOWER, OUTSIDE STEREO SPEAKERS, FOUR SCISSOR STABI-LIZING JACKS, SPARE TIRE WITH COVER & LARGER HOLDING TANKS (46 GALLON FRESH WATER/40 GALLON GREY TANK).

CROWN PACKAGE: JENSEN "BLUETOOTH" AM/FM/CD/DVD STEREO SYSTEM WITH REMOTE CONTROL, 40" ACOUSTIK SOUND BAR, KEYLESS ENTRY DOOR LOCK, RESIDENTIAL GOOSE NECK FAUCET WITH PULL OUT SPRAYER, POWER TONGUE JACK AND SATELLITE CONNECTIONS FOR BEDROOM AND OUTSIDE TV.

SPORT

INTERIOR LUXURY PACKAGE: RAISED PANEL CABINET DOORS WITH RESIDENTIAL HIDDEN HINGES, SKYLIGHT OVER TUB/ SHOWER, AM/FM/CD/DVD STEREO SYSTEM WITH REMOTE CONTROL, 28" LED JENSEN FLAT SCREEN TV, E-Z GLIDE DINETTE TABLE, 6 GAL. G/E DSI WATER HEATER, QUILTED BUNK MATTS AND RADIUS SHOWER CURTAIN WITH TRACK (WHERE APPLICABLE).

EXTERIOR LUXURY PACKAGE: ELECTRIC AWNING WITH LED LIGHT BAR, 30# LP BOTTLES WITH ABS COVER, DETACHABLE 30 AMP POWER CORD, EXTERIOR TV BRACKET, OUTSIDE STEREO SPEAKERS, LARGE FOLDING ASSIST HANDLE, FULLY ENCLOSED UNDERBELLY, BLACK TANK FLUSH, OUTSIDE SHOWER AND LARGER HOLDING TANKS (46 GALLON FRESH WATER/40 GALLON GREY TANK).

CROWN PACKAGE: JENSEN "BLUETOOTH" AM/FM/CD/DVD STEREO SYSTEM WITH REMOTE CONTROL, 40" ACOUSTIK SOUND BAR, KEYLESS ENTRY DOOR LOCK, RESIDENTIAL GOOSE NECK FAUCET WITH PULL OUT SPRAYER, POWER TONGUE JACK, FOLD DOWN BIKE RACK AND SATELLITE CONNECTIONS FOR BEDROOM AND OUTSIDE TV.

PILOT

INTERIOR LUXURY PACKAGE: JENSEN 32" LED TV, RAISED PANEL CABINET DOORS WITH RESIDENTIAL HIDDEN HINGES, 22" OVEN & 3 BURNER RANGE, 40" FIBERGLASS SHOWER WITH TRIPLE SLIDING GLASS DOOR, RESIDENTIAL SHOWER HEAD WITH 59" SLIDE BAR, PLEATED NIGHT SHADES, FREE STANDING DINETTE WITH FOUR CHAIRS, SOFA HIDE-A-BED, 80" QUEEN BED WITH "EVERGREEN" MATTRESS AND 82" BARRELED CEILING.

EXTERIOR LUXURY PACKAGE: ELECTRIC AWNING WITH LED LIGHT BAR, PAINTED FIBERGLASS FRONT CAP WITH LED DOCKING LIGHTS, ALUMINUM SPLIT SPOKE RIMS, SLAM LATCH BAGGAGE DOORS, "COOL VANILLA" GEL-COATED FIBERGLASS, 30" ENTRANCE DOOR, OUTSIDE STEREO SPEAKERS, BLACK TANK FLUSH, FOLDING ASSIST GRAB HANDLE AND DETACHABLE POWER CORD.

CROWN PACKAGE: JENSEN "BLUETOOTH" AM/FM/CD/DVD STEREO SYSTEM WITH REMOTE CONTROL, 40" ACOUSTIK SOUND BAR, KEYLESS ENTRY DOOR LOCK, SOLID SURFACE KITCHEN COUNTERTOPS WITH UNDER MOUNT SINK, SOLID SURFACE SINK COVERS, RESIDENTIAL KITCHEN FAUCET WITH SPRAYER, SATELLITE READY AT LIVING ROOM, BEDROOM & OUTSIDE TV LOCATIONS, 8 CU. FT. DOUBLE DOOR REFRIGERATOR AND POWER TONGUE JACK.

FIFTH'S

INTERIOR LUXURY PACKAGE: 32" LED JENSEN FLAT SCREEN TV, SOLID SURFACE KITCHEN COUNTERTOPS WITH UNDER MOUNT SINK AND SOLID SURFACE SINK COVERS, STOVE COVER, RAISED PANEL CABINET DOORS WITH RESIDENTIAL HIDDEN HINGES, SKYLIGHT OVER SHOWER, 6 GAL. G/E DSI WATER HEATER, PLEATED NIGHT SHADES, ELECTRIC FIREPLACE, HIDE-A-BED SOFA, 8 CU. FT. REFRIGERATOR AND QUILTED BUNK MATTS, (WHERE APPLICABLE).

EXTERIOR LUXURY PACKAGE: 15K AIR CONDITIONER, REAR ELECTRIC STABILIZER JACKS, ELECTRIC FRONT LANDING GEAR WITH SNAP PINS, ELECTRIC AWNING WITH LED LIGHT BAR, OUTSIDE SPEAKERS, LARGE FOLDING ASSIST HANDLE, 12V BATTERY DISCONNECT SWITCH, BLACK TANK FLUSH, OUTSIDE SHOWER WITH 15' SPRAYER HOSE, BUILT IN UTILITY CENTER, FULLY ENCLOSED UNDERBELLY, SLAM LATCH BAGGAGE DOORS, ALUMINUM SPLIT SPOKE RIMS, DETACHABLE 50 AMP POWER CORD AND LED DOCKING LIGHTS.

CROWN PACKAGE: JENSEN "BLUETOOTH" AM/FM/CD/DVD STEREO SYSTEM WITH /REMOTE CONTROL, 40" ACOUSTIK SOUND BAR, KEYLESS ENTRY DOOR LOCK, RESIDENTIAL GOOSE NECK FAUCET WITH PULL OUT SPRAYER, FOLD DOWN BIKE RACK AND SATELLITE CONNECTIONS FOR BEDROOM AND OUTSIDE TV.

	- C			S
	CADET	SPORT	OT	FIFTH'S
	CAL	Ъ.	PILOT	in the second se
APPLIANCES/EQUIPMENT	Ŭ		-	-
Dometic, G/E Flush-Mount Refrigerator	Х	Х	Х	Х
Power Range Hood w/ Light	Х	Х	Х	Х
Six Gallon G/E DSI Water Heater				
w/ Quick Recovery	Х	Х	Х	Х
Three Burner Range Top	Х	Х	Х	Х
Gas Oven with Piezo Ignition	Х	Х	Х	Х
Microwave Oven	Х	Х	Х	<u>X</u>
20,000 BTU Furnace (Ducted 23'-26')	Х	Х	N/A	N/A
30,000 BTU Ducted Furnace (27' and Above)	Х	Х	Х	Х
13.5K Air Conditioning (Ducted ALL MODELS)	X	Х	Х	<u>N/A</u>
15K Air Conditioning (Ducted ALL MODELS)	0	0	0	X
Digital Wall Thermostat	Х	Х	Х	Х
Stereo CD/DVD with MP3/SD Card/USB				
Ports and Remote Control	Х	Х	Х	X
BATH				
Fiberglass Tub/Shower	Х	Х	Х	<u>X</u>
Adjustable Shower Head/Faucet	Х	Х	Х	Х
Lavatory Sink and Faucet	Х	Х	Х	<u> </u>
Wood Medicine Cabinet with Mirror	X	Х	Х	<u> </u>
Thetford Commode with Foot Flush	Х	Х	Х	Х
Skylight in Tub/Shower	Х	Х	Х	X
Monitor Panel	Х	Х	Х	<u>X</u>
CONSTRUCTION				
Full Aluminum Cage Construction	X	Х	Х	<u> </u>
Full Walk on Roof	Х	Х	Х	Х
Radius Roof with Aluminum Trusses				
16" on Center (82" of headroom)	Х	Х	Х	X
3/8" Decking	Х	Х	Х	X
2" Laminated Sidewall (R9)	N/A	N/A	Χ	<u>X</u>
1-1/2" Laminated Sidewall (R7)	<u>X</u>	<u>X</u>	N/A	<u>N/A</u>
2" Laminated Floor (R9)	Х	Х	Х	Х
Electric Powered Slide-Out Mechanism				
with/ Manual Override	X	Х	Х	<u>X</u>
ELECTRICAL				
Detachable 28', 30-amp Power Cord	<u>X</u>	<u>X</u>	<u>X</u>	NA
Detachable 28', 50-amp Power Cord	0	0	0	<u>X</u>
Outside TV Bracket	<u>N/A</u>	<u> </u>	<u>X</u>	<u> </u>
Cable Connection on Door Side	<u>X</u>	<u>X</u>	<u>X</u>	<u> </u>
55 amp Converter with Charger	<u>X</u>	<u> X </u>	<u>X</u>	<u> </u>
Exterior 120 volt Recept	<u>X</u>	<u>X</u>	<u>X</u>	<u>X</u>
Patio Light with Amber Lens	<u>X</u>	<u>X</u>	<u>X</u>	<u> </u>
Hitch Light	<u>X</u>	<u>X</u>	<u>X</u>	<u>X</u>
Pass Thru Storage Light	<u> </u>	<u>X</u>	<u> X </u>	<u>X</u>
12-volt Interior Lighting	<u>X</u>	<u>X</u>	<u>X</u>	<u>X</u>
120-volt GFI Protected Circuit Safety	<u>X</u>	<u>X</u>	<u>X</u>	<u>X</u>
Cable & Satellite Ready	X	X	Х	<u> X </u>
EXPANDABLE BEDS	X	N1/A	N1/A	N1/A
Attached Vinyl Weathershield Tent(s)	Х	N/A	N/A	<u>N/A</u>
Automotive Rubber Gasket				
and Compression Latches	X	N/A	N/A	<u>N/A</u>
Quilted Bunk Cushions	<u> </u>	<u>N/A</u>	<u>N/A</u>	<u>N/A</u>
Radius Door w/ Hinge	<u> </u>	<u>N/A</u>	N/A	<u>N/A</u>

N/A

N/A

N/A

1,000# Capacity

STANDARDS AND OPTIONS

CADET SPORT PILOT FIFTH'S

SAFETY				
Break-Away Switch	Х	Х	Х	Х
Fire Extinguisher	Х	Х	Х	Х
LP Detector	Х	Х	Х	Х
Smoke Detector	Х	Х	Х	Х
Ground Fault Protected Electrical Circuit(s)	Х	Х	Х	X
Dead-Bolt Door Lock	Х	Х	Х	Х
Safety Chains	Х	Х	Х	N/A
CO ² Detector	Х	Х	Х	Х
Tinted Safety Glass	X	Х	Х	X

EXTERIOR

One Piece Roof Membrane with				
12 Year Warranty	X	X	X	<u>X</u>
Radius Corner Windows	Х	Х	Х	Х
Flush Mount Outside Storage				
Compartment(s) w/ Rubber D-Seal	Х	Х	Х	Х
Flush Mount "Slam Latch" Outside Storage				
Compartment(s) w/ Rubber D-Seal	N/A	N/A	Х	X
Self-Storing Double Entrance Step(s)	Х	Х	Х	N/A
Self-Storing Triple Entrance Steps (Some models)	Х	Х	Х	Х
Butyl Tape Sealant on Seams	Х	Х	Х	X
Combination Entrance/Screen Door				
w/ Dead-Bolt Lock	Х	Х	Х	Х
Designer Exterior Graphics	Х	Х	Х	X
20# LP tanks w/ Molded Cover	Х	N/A	N/A	N/A
30# LP tanks w/ Molded Cover	N/A	Х	Х	Х
Enclosed Underbelly	0	Х	N/A	<u>N/A</u>
Heated Enclosed Underbelly (Select models sport)	N/A	Х	Х	Х
Extended Drip Rail and Down Spout	Х	Х	Х	Х
Electric Awning w/ Adjustable Rain Dump	0	Х	Х	Х
Manual Awning	Х	N/A	N/A	<u>N/A</u>
LED Awning Light	Х	Х	Х	Х
Heavy Duty Scissor Jacks	Х	Х	Х	<u>N/A</u>
Omni-Directional TV Antenna	Х	Х	Х	<u>X</u>
Dual Battery Rack	Х	Х	Х	Х
4" Square Bumper w/ Sewer Hose Storage	Х	Х	Х	Х
Outside Shower	Х	Х	Х	<u>X</u>
Spare Tire w/ Carrier	X	X	X	Х

INTERIOR

Х	Х	Х	Х
Х	Х	Х	Х
Х	Х	Х	Х
Х	Х	N/A	N/A
Х	Х	Х	Х
Х	Х	Х	Х
Х	Х	Х	Х
Х	Х	Х	X
Х	Х	Х	Х
N/A	Х	Х	X
Х	Х	X	<u> X </u>
Х	Х	Х	Х
Х	Х	Х	X
N/A	Х	Х	<u> X </u>
Х	Х	Х	Х
Х	Х	Х	X
	~	V	V
X	X	~	
<u> </u>	<u>x</u> 0	X	X
X 0 0	X 0 0 X	X X X	X
	X X X X X X X X X X X X X	X X X X X X X X X X X X X X X X X X X X X X X X X X X X X X X X X X X X X X	X X X X X N/A X X X/A X X X X X X X X X X X X X X X X X X X X X X X X N/A X X X X X X X X X X X

PLUMBING				
Black Tank Flush	Х	Х	Х	Х
Color-Coded Water Lines	Х	Х	Х	Х
Copper Gas Lines, Double Flared	Х	Х	Х	Х
Rotocast Holding Tanks, Underfloor	Х	Х	Х	Х
Rotocast Fresh Water Tank, Underfloor	Х	Х	Х	Х
Demand Waterpump, 12-volt	Х	Х	Х	Х
City Water Fill	Х	Х	Х	Х
Gravity Water Fill	Х	Х	Х	Х
Water Heater Bypass Kit	Х	Х	Х	Х
Winterization Kit	X	X	X	X

RUNNING GEAR

Super-Lube Hubs	Х	Х	Х	Х
Galvanized Steel Wheel Wells	Х	Х	Х	Х
Equa-Flex Suspension System (N/A SC-191T)	0	0	0	0
Leaf Spring Axle(s)	Х	Х	Х	Х
Radial Trailer Tires	Х	Х	Х	Х
Nev-R-Adjust [®] Electric Brakes, All Wheels	Х	Х	Х	Х
Tough, Powder Coated Frame	Х	Х	Х	Х
2-5/16" Coupler	Х	Х	Х	N/A
205/75/R14C Tires (Model specific)	X	X	N/A	N/A
225/75/R15D Tires (Model specific)	Х	Х	Х	Х

SURVEYOR OPTIONS

X	Х	Х	<u>X</u>
Х	Х		<u> </u>
			Х
			X
			0
	0	Х	Х
0	0	0	0
0	0	0	0
0	N/A	N/A	N/A
		N/A	N/A
		0	0
			ILP
			0 X
			X
			0
			N/A
			0
			0 X 0
0	0	0	0
			0
		Х	X
			X
			Х
			Х
N/A	N/A	N/A	Х
	X 0 0 0 0 0	X X X X X X Q O O O O O O O O O O N/A O ILP N/A O O O O O	X X X X X X Q O O O O O O O O O O O O O O O O O O N/A N/A O ILP N/A N/A N/A ILP O O O N/A N/A ILP O O O O O O O O O O O O O O O O O O O O O O O O O O O O O O O O O O O O O O O O O

X = STANDARD EQUIPMENT, O = OPTIONAL, ILP= INTERIOR LUXURY PACKAGE N/A = NOT APPLICABLE

SURVEYOR WARRANTY INFORMATION

For Details on Surveyor's complete warranty program, see your Surveyor dealer. Surveyor offers the following additional limited warranties to the original purchasers. Consult written warranty for details.

1. Twelve year roof membrane warranty 2. Two year fiberglass warranty 3. Two year axle warranty 4. One year bumper to bumper warranty 5. Available second-year warranty



FIFTH'S

PILOT

SPORT

CADET

JAVA



SADDLE



PEBBLE





20" Annual RVDA DEALER SATISFACTION INDEX



PRE-DELIVERY INSPECTION FACILITY

20,000 square feet of quality assurance. The bare essentials for a premium product. This state-of-the-art facility gives immediate daily feedback to production for quality assurance in every unit built.

24/7 EMERGENCY ROADSIDE ASSISTANCE

For a worry-free ownership experience Forest River includes one

RV Technical & Roadside Assistance

year of Coach-Net RV Technical & Roadside Assistance with each RV purchase. Whether

new to the RV lifestyle or an experienced RV enthusiast, Forest River owners have 24/7 access to technical, operational and emergency road service coverage throughout the US & Canada. Coach-Net's fast, dependable service is just a phone call away.



Forest River, Inc. encourages our customers to purchase their Forest River products from a local dealership whenever possible for the following reasons:

 Forest River, Inc. dealers are independently owned and operated businesses so priority service and scheduling is at their discretion and is often provided to customers that purchased their unit at that dealership.

-) Purchasing locally allows customers to establish meaningful relationships with a dealer, enhancing the RV experience through assistance with product questions, user tips or RV regulations for your state or country, and much more!
- 3) Canadian customers must meet requirements to bring an RV purchased out of the country to their home. These requirements may involve additional inspections and certifications, taxes and fees. Your local Canadian Dealer is a professional at meeting these requirements.
- Scheduling timely warranty repairs and adjustments through a local dealership provides far greater flexibility and convenience to you, the customer!

It is the goal of Forest River, Inc. that all of our RV owners fully enjoy the RV experience and that customer satisfaction meets or exceeds their expectations!





Learn More Scan this barcode using a QR Reader on your smart phone to learn more about Forest River.



Forest River, Inc. 2405 Century Dr. Goshen, IN 46528 (574) 642-3119 www.forestriverinc.com/surveyor www.forestriveraccessories.com

All specifications contained herein are based on the latest product information at time of printing. Forest River reserves the right to make changes in colors, materials, equipment and specifications at any time without notice and assumes no responsibility for any errors in this brochure. The pictures in this brochure may show props and optional equipment. PLD918

©2014 SURVEYOR - a division of Forest River Inc. A Berkshire Hathaway company