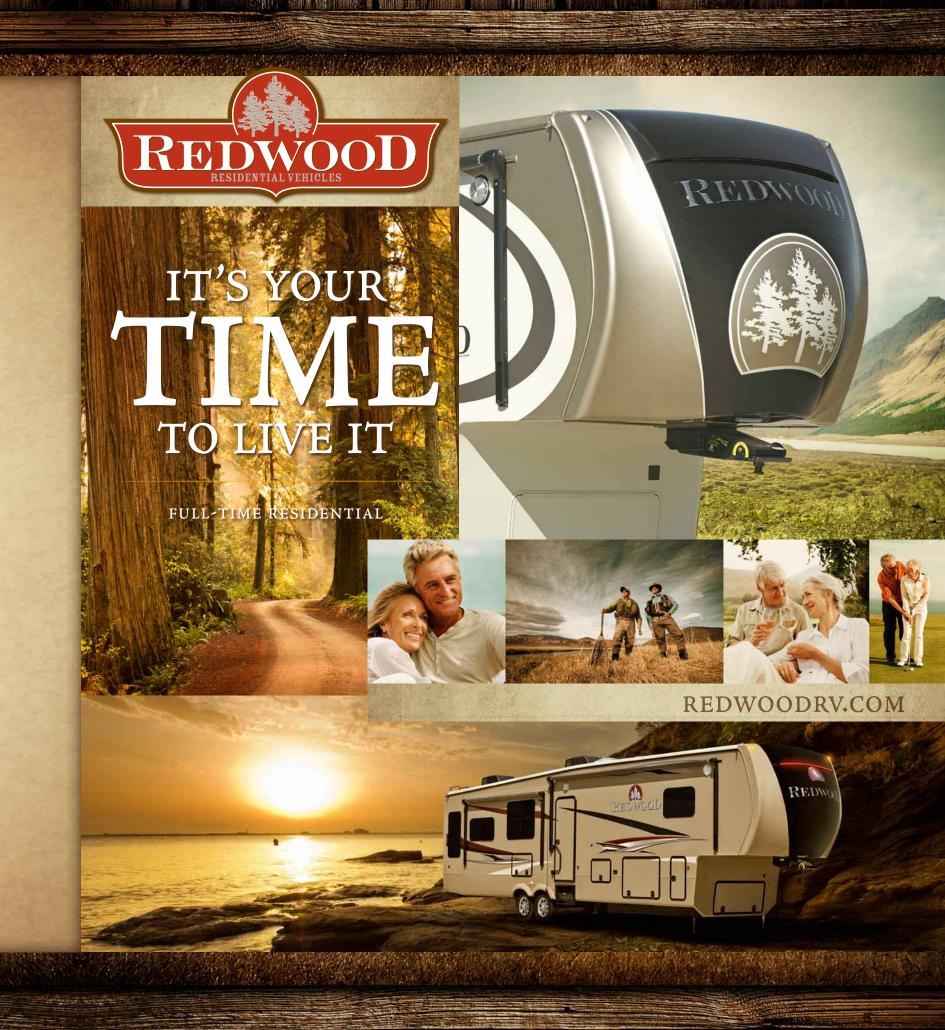


WITH PIONEERING INNOVATION, LUXURY AND DESIGN,
REDWOOD REMAINS NOT JUST THE FLAGSHIP FOR THOR,
BUT THE BEACON FOR AN INDUSTRY.

YOUR AUTHORIZED REDWOOD DEALER:



THE MOST POPULAR FULL-TIME RESIDENTIAL FIFTH WHEELS





# WE'RE MOVING ON UP

AT REDWOOD, WE BELIEVE OUR OWNERS DESERVE THE BEST.

THAT'S WHY EVERY FIFTH WHEEL REDWOOD MAKES IS BACKED BY THE REDWOOD SHIELD,

THE MOST COMPREHENSIVE I+5 YEAR WARRANTY OFFERED BY ANY LUXURY RV BRAND

IN THE WORLD. FROM INNOVATIONS LIKE FIT FOUNDATION,

THE DIAMOND FURNITURE COLLECTION, AND FULL-TIME, I+5 YEAR WARRANTY,

REDWOOD GIVES OWNERS EVERYTHING THEY NEED.







## MADE FOR YOU

IT WAS CLEAR FROM THE START THAT BABY BOOMERS WOULD LARGELY DICTATE THE DESIGN AND CONSTRUCTION of redwood's fifth wheel. The same SENSIBILITY WAS AT WORK IN THE INTERIOR. BEAUTIFUL BALANCE AND ELEGANT COMFORT ARE YOURS.



REDWOOD INTERIORS ARE A SHOWCASE FOR LUXURY RV LIVING. THEY'RE DESIGNED TO FLOW SEAMLESSLY, QUIETLY AND BEAUTIFULLY TOGETHER—FROM LIVING ROOM, DINING ROOM, KITCHEN, BEDROOM AND BATH, IT ALL COMES TOGETHER IN A REDWOOD VEHICLE.







GODIVA





MELROSE





top photo: REDWOOD 38RE

bottom left photo: REDWOOD 38RE

bottom right photo: REDWOOD 38RL



## BEST CONSTRUCTION

FALCON INTEGRATED TECHNOLOGY (FIT) MAKES EVERY-

THING EASIER. ONE SINGLE POINT OF CONTACT MAKES IT

EASIER FOR OWNERS TO UNDERSTAND AND EASIER FOR

SERVICING DEALERS TO GET ANSWERS AND SOLUTIONS.

### FLOOR -R42 TOTAL **INSULATION VALUE**

- 1. Shaw Residential Stain Guard Carpet 24. High Gloss Gel Coat Exterior
- 2. Residential Carpet Pad
- 3. Congoleum Vinyl Flooring
- 4. 5/8" Tongue & Groove Plywood Floor 27. EGS Steel Backers for Cabinets
- 5. 3" Welded Aluminum Frame, 11"
- 6. 1 Layer Flex Foil -R14 Insulation
- 7. 2 Layers Batten Insulation -R14
- 8. Darco Moisture Barrier
- 9. F.I.T. Frame
- 10. 1 Layer Flex Foil -R14 Insulation
- 11. 1 Piece Corragated Underbelly

# BATH DECK -R21 TOTAL INSULATION VALUE

- 12. 5/8" Tongue & Groove Plywood
- 13. 3" Aluminum Frame
- 14. Flex Foil & R7 Batten Insulation
- 15. Finished and Insulated Pass-Thru Ceiling

# ROOF -R28 TOTAL INSULATION VALUE

- 16. Alpha Ply Roofing
- 17. 3/8" Plywood Decking
- 18. 1 Layer Flex Foil -R14 Insulation
- 19. Stamped Steel Roof Trusses
- 20. 2 Layers Batten Insulation -R14
- 21. Interior Ceiling Board
- 22. Main 15,000 BTU A/C Located in Rear
- 23. Optional 2nd 15,000 BTU A/C Located Mid Ship Optional Heat Pumps on One or Both A/Cs

### SIDEWALLS -R9 TOTAL INSULATION VALUE

- 25. 2" Welded Aluminum Frame
- 26. Sanded Block Foam Insulation -R9
- 28. Interior Wall Board
- 29. Frameless Windows, Optional Dual Pane

### FRONT CAP -R21 TOTAL INSULATION VALUE

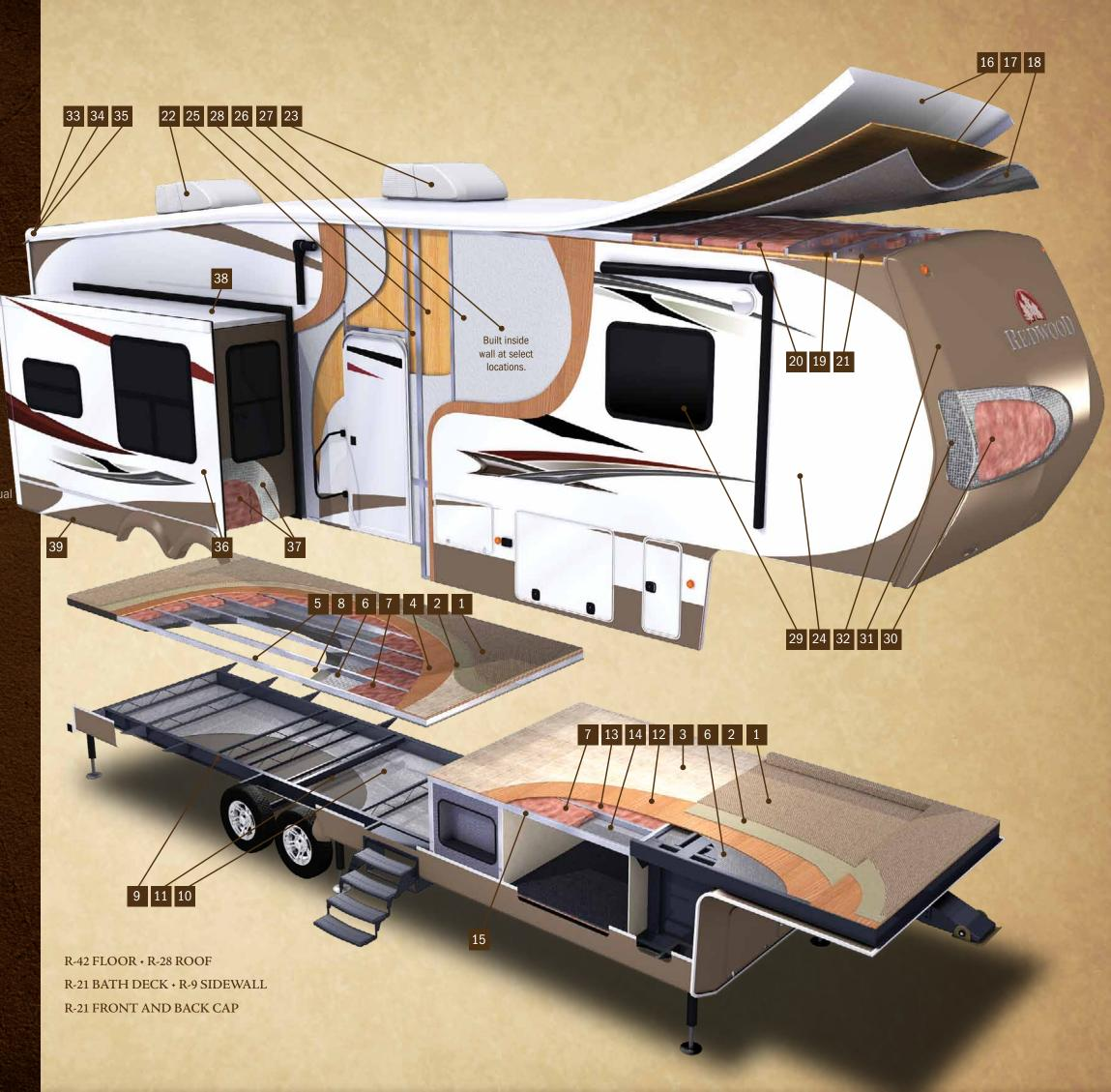
- 30. 2 Layers Batten Insulation -R14
- 31. 1 Vertical Layer of Flex Foil -R7 Insulation
- 32. Aerodynamic Fiberglass Front Cap

### REAR CAP -R21 TOTAL **INSULATION VALUE**

- 33. 2 Layers Batten Insulation -R14
- 34. 1 Vertical Layer of Flex Foil -R7 Insulation
- 35. Fiberglass Rear Cap

#### SLIDE-OUT

- 36. Laminated Outside Wall -R9
- 37. Sidewalls 1 Layer Batten, 1 Layer Flex Foil -R14 Insulation
- 38. Roof 1 Layer Batten, 1 Layer Flex Foil -R21 Insulation
- 39. Floor 1 Layer Flex Foil -R14 Insulation






## WE START WITH A FIT FOUNDATION

FALCON INTEGRATED TECHNOLOGY (FIT) MAKES EVERYTHING EASIER. ONE SINGLE POINT OF CONTACT MAKES IT EASIER FOR OWNERS TO UNDERSTAND AND EASIER FOR SERVICING DEALERS TO GET ANSWERS AND SOLUTIONS, COMPETITORS USE A PATCHWORK OF SUPPLIERS FOR THEIR COACH'S FOUNDATION (SEE CHART BELOW) MAKING TROUBLESHOOTING, WELL, TROUBLESOME!





#### STANDARD PIN **BOX DESIGN**

FIT foundations come standard with the Trail Air™ Rota-Flex pivoting head pin boxes. Rota-Flex utilizes a rubberized compound which absorbs fore to aft motion, a.k.a. "chucking," between the tow vehicle and Fifth Wheel to give you an overall improved ride.



#### OPTIONAL AIR RIDE HITCH

Optional Trail Air Pin Box is the first air spring system to both reduce chucking and control vertical push/ pull movement. When the coach is in neutral position, the lower jaw always sits at its lowest point. As the hitch encounters road vibrations, the system lifts the coach.



#### SIX LEVELING JACKS NOT FOUR

No more boards or blocks to get your coach level. Every coach comes std with a Falcon Level Up System. No more boards or blocks to get your coach level. Every coach comes std with a Falcon Level Up System.

#### **FALCON BRAND** QUADSTEPS

The Falcon Quad Radius Step is simply a better step. More logically laid out than its competitor's, the Falcon radius step stores easier and is easier to use. comes std with a Falcon Level Up System.

## **FALCON BRAND AXLES**

Falcon 7,000 pound capacity axles are built to last and offer many advantages over the competition:

- Self Adjusting Brakes improve stopping time up to 50% and lower maintenance costs.
- Powder-coated axle tubes protect against corrosion.

comes std with a Falcon Level.

#### FALCON AXLES (CONT.)

Product

Pin Box

Axles

Suspension

Steps

Slide-Outs

Auto-Leveli

Redwood RV

Falcon

Falcon

**Falcon** Falcon

**Falcon** 

Falcon

- Zinc plated mounting hardware prevents against rusting and corrosion improving service jobs.
- Waterproof 3M connectors in all brake wiring prevents corrosion at connection point.
- Integrated spindle/brake flange provides precise brake mounting and maximizes performance.

#### FALCON BRAND **SUSPENSION**

THE THE OTHERS-NO COMPAR

Dexter

Competitor A Competitor B Competitor C

Your suspension should absorb road shock, not transfer it! This is why all FIT foundations are equipped standard with the Falcon-Flex rubberized suspension system. It provides owners a much smoother ride by virtually eliminating vibrations caused by road bumps.



#### WELDED HITCH RECEIVER

FIT's integrated hitch receiver can haul 3,000 pounds of additional cargo (300 lb. tongue capacity). comes std with a Falcon Level Up System.



SYSTEMS

systems, Falcon provides

years of worry free

competition.

operation and makes

us distinct amongst the

#### **FALCON** THE FALCON HYDRAULIC FRAME (ABOVE) SLIDE-OUT

Every Falcon Frame utilizes the very best quality materials available: The standard for hydraulic slide-out Powdercoated frame for

**BRAND X FOUNDATION** 

- protection.
- Heavy duty 12" I-Beam main rails.
- Drop section of chassis is 10" I-Beam.



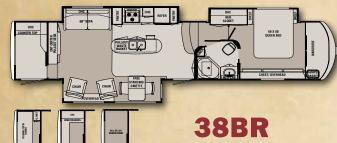
# FLOOR PLANS







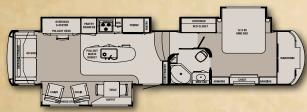












**38RL** 

7.0	DEDWOOD	DII
S	REDWOOD	RW
4	Shippping Weight	1:
0	GVWR	10
H	CARRYING CAP	4
H	HITCH WEIGHT	2
A	AXLE WEIGHT	9
U	EXT LENGTH	3
CIFICATION	EXT. HEIGHT W/AC	1
H	FRESH WATER	
5	BLACK WATER	
E	GRAY	
PI	TIRE SIZE	ST235,
S	TIRE RATED LOAD	3750#

REDWOOD	RW31SL	RW36FB	RW36RE	RW36RL	
Shippping Weight	12120	13110	13554	12970	
GVWR	16500	16000	16500	16500	
CARRYING CAP	4380	2890	2946	3530	
HITCH WEIGHT	2265	2625	2448	2580	
AXLE WEIGHT	9855	10485	11106	10390	
EXT LENGTH	34'9"	38'11"	38'11"	38'11"	
EXT. HEIGHT W/AC	13'2"	13'2"	13'2"	13'2"	
FRESH WATER	104	104	104	104	
BLACK WATER	45	45	45	45	
GRAY	90	90	90	90	
TIRE SIZE	ST235/85R 16G	ST235/85R 16G	ST235/85R 16G	ST235/85R 16G	
TIRE RATED LOAD	3750# @110 PSI	3750# @110 PSI	3750# @110 PSI	3750# @110 PSI	

RW38BR	RW38FL	RW 38GK	RW38MB	RW38RE	RW38RL
13500	13904	14078	TBD	13720	13672
16500	16500	16500	TBD	16500	16500
3000	2596	2422	TBD	2780	2828
2665	2196	2594	TBD	2400	2478
10835	11706	11484	TBD	11320	11194
41'0"	41'10"	41' 5"	TBD	41'5"	41'5"
13'2"	13'2"	13'2"	13'2"	13'2"	13'2"
104	104	104	104	104	104
45	45	45	45	45	45
90	90	90	90	90	90
ST235/85R 16G					
3750# @110 PSI					

- Rustic Cherry Hardwood
- Blonde Cherry Hardwood Cabinets
- Stiles Pre-Drilled & Screwed Together
- Full Extension Drawer Glides w/Ball Bearings
- Hidden Hinges

- FRONT & REAR CAP DESIGN
- · Aerodynamic Profile
- Short Bed & Extended Cap Pick-ups
- Increased Turning Radius
- · Hitch Pin Lights for Easy
- Hookup Fully Integrated 2" Receive
- Sculpted front cap w/LED

### **EXTERNAL DOCKING**

- Exterior Hot/Cold Shower
- · City Water Hook Up
- Black Tank Flush System
- · Cable TV & Satellite Hook-Ups
- · All Tank Pull Handles
- Winterization Valve
- · Water Pump On/Off Switch
- **EXTERNAL STORAGE**

Water Filtration System

#### Exclusive Dual Shelf Design

- in Pass-Thru
- · Slam Latch Baggage Doors
- (3) 12V Lights
- Cable TV Hook-Up & 110V Outlet
- Tough Ply Floor Covering
- Fully Finished & Insulated Pass-Through Storage
- · Dad's Tool Box
- Storage compartment built into rear cap

#### FLOOR CONSTRUCTION

- Marine Grade 5/8" Tonque & Groove Plywood
- · 3" Aluminum Framing 11" on Seamless Residential Heat
- Ducts
- Enclosed & Heated Water Lines

#### WALL CONSTRUCTION

- · 2" Laminated Sidewall
- Double Welded Aluminum Frame Construction
- · High Gloss gel coat fiberalass Ext.
- EGS Steel Backers for Cabinets

### **ROOF CONSTRUCTION**

• 5" Stamped Steel Roof Trusses

- Double Truss at each A/C
- · 16" On Center

STANDARD FEATURES

- 3/8" Plywood Roof Decking · Full Walk-On Roof
- · 3" Radius Metal Roof Cap
- · 2 Attic Vents
- · One Piece Alpha Ply Roof

### **BEST IN CLASS WINDOWS**

- Flush Mount Frameless **Exterior Windows**
- 80% Deep Dark Tint
- 100% UV Protectant

#### F.I.T. SYSTEM

#### **FALCON INTEGRATED TECHNOLOGY**

- Falcon Pin Box
- · Falcon Hydraulic Slide-Out
- · Falcon 12" I-Beam Frame w/ 10" I-Beam Drop
- Falcon 2" Receiver Hitch.
- · Falcon 7000 lb. Axles
- Falcon Suspension System w/ Grease Zerks
- Falcon Quad Entry Steps
- Falcon Six Point Level Up Single Point of Contact for

- 16" Goodyear G-range tires • 8 Lug Aluminum Rims
- · 2" Self Adjusting Brakes

- **INSULATION/UNDERBELLY**
- Fully Enclosed & Heated
- Clima-Comfort Package
- R35 Bed/Bath Floor
- R42 Main Living Room Floor
- · R28 Roof · R21 Front/Rear Caps
- · R14 Slideouts
- · R9 Sidewalls
- · Color Coded Flex Pex Water Lines
- Aluminum Wrapped Ducts w/ Foam Core

#### TANKS/LP GAS SYSTEM

- (2) 30 lb. LP Bottles w/Auto Change Over
- 104 Gallon Fresh Water
- 90 Gallon Grev Water

Storage

· 45 Gallon Black Water

Master Control Slides

· Master Control Awning

- **ENTRY CLOSET** · Coat & Boot Closet w/Hooks w/ shelf
- Additional Kitchen Pantry · Redwood Monitor Panel
  - Stove Covers
  - Farm house single basin sink
  - Storage

#### · Full Extension Ball Bearing

- Drawer Glides
- 50 AMP Detachable Power • 13 Gallon Slideout Trash
- Dual Battery Box
- 110V Exterior Receptacle
- Battery Disconnect Switch
  - Coffee & Toast Station · High Rise Faucet w/Pull Out
  - Pendant Light

· 40,000 BTU Furnace

Seamless One Piece in

Progressive 90 AMP/12V DC

Converter

**HEATING & A/C** 

Floor Duct

Cord

· Heat & A/C Duct in Bathroom

### • 15,000 BTU A/C w/Quiet

SLIDE ROOMS

Residential Returns

- · 6' 9" Slide Room Interior Height Hvdraulic Operation w/ Manual Override
- Selector Valves for Slide Rooms
- R14 Slideout Floor Insulation

#### • 1" Coated Plywood Slideout Flooring

- **ENTERTAINMENT** · 42" LG LED HD TV w/swing
- out in Living Room (most models)
- 55" LG LED HD TV (36RE & 38RE) • 39" LG LED HD TV in Bedroom
- 5.1 Digital Surround Sound (CD/DVD/MP3)
- Pre-Wired for Winegard Satellite Systems

### **APPLIANCES**

- 8 cu. ft. Norcold
- Refrigerator Standard
- · 3 Burner Flush Mount Stove w/Solid Surface Covers
- · 22" Deluxe Bakers Oven
- · 30" OTR Microwave w/ Exhaust Fan
- 12 Gallon gas/electric Water

### INTERIOR/LIGHTING

- (24) 5" Round LED Ceiling Lights
- (12) 4" Round LED Accent
- Large Exterior Scare Light · Antique Nickel Hardware on
- all Cabinets · Custom Solid Wood
- Slideout Fascia
- Day/Night Roller Shades

- LG Solid Surface Counter Tops · LG Solid Surface Backsplash
- · LG Solid Surface Sink &
- Residential Sized Drawers &

- · Pots & Pans Storage
- · Cookie Sheet Storage
- Can w/ Storage Shelf
- Pull out cutting board w/
- hole for refuse into trash can · Large Residential Pantry w/
- Spray Hose

## DINING ROOM DIAMOND

- COLLECTION · Buffet dinette table w/high
- bar, extension & storage • (2) Rounded High Back
- Dinette Chairs
- (2) Folding Dinette Chairs Solid Wood Interior Window

#### LIVING ROOM DIAMOND COLLECTION

- · Residential Sofa w/Sprung Seating
- · Residential Wall Hugger Recliners w/Sprung Seating
- · Solid Wood Slide Facia Day/Night Roller Shades
- 60" Hidden Executive Desk w/storage

#### **BEDROOM DIAMOND** COLLECTION

- •60" x 80" Pillow Top
- Mattress · European Box Spring
- · 39" LG LED HD TV · Hidden In-Floor Safe (N/A
- · Hers & His floor to ceiling armoire cabinets

- CLOSET · 8 Slot Shoe Rack Built in the Closet
- 21" Deep Storage Shelves Completely Cedar Lined
- 8' Wide Closet Accommodates 19" Residential · Hanger from Sidewall to

# Sidewall (96")

- BATHROOM • 1 Piece Fiberglass Shower
- · Niagra waterfall glass shower door w/ towel bar · Porcelain Foot Flush Toilet
- Large Mirrored Medicine
- Domed Skylight in Shower · Heat & A/C Duct in Bathroom Large Linen Closet w/
- Dedicated Trash Can Storage Power Roof Vent

- · Adjustable Shower Head Towel hooks on bathroom

- LAUNDRY ROOM Extra Large Wardrobe or
- Additional Storage Area
- · Lino Flooring · Residential Style Washer &
- Dryer Hook-Ups · Shelf for more storage

## RESIDENTIAL INNOVATIONS

- **EXTERIOR**
- · Custom FIT Chassis · Dual Door Handle w/
- Kevless Entry · Dad's Tool Box Outside
- Storage Compartment · 2" Receiver Hitch w/3000 lb
- **Towing Capacity** Two Oversized Shelves in
- Pass-Thru Storage Interior Ladder Storage
- Colored Gel-Coat, Caps &
- Slide-Out End Walls Alpha Ply Roof Material
- Frameless Kinro Windows Two Residential Roof Vents
- · Optional 30,000 BTU Ultra Quiet A/C system • 90 AMP Power Converter

· 104 Gallon Fresh, 90 Grey,

## 45 Black Tank Sizes

- RESIDENTIAL INNOVATIONS INTERIOR · Large Diva Closet w/Shoe
- Rack Storage · 110V Outlets on Each Side of

· Residential 13 gallon Slide-

### Out Trash Can **FURNITURE DIAMOND**

the Bed

Storage

- COLLECTION · Residential Sofa w/ Sprung
- · Wall Hugger Recliners w/ Sprung Seating
- Oversized Dinette Chairs w/ Sprung Seating
- Buffet dinette table Executive Desk w/Interior
- · Lockable File Cabinet · European Style Box Spring
- · Picture Frame Headboard w/ Leather Insert Oversized Medicine Cabinet Solid Surface Countertops

in Kitchen & Bath

· Solid Surface Backsplash in Kitchen w/shelf

# THE REDWOOD WARRANTY

AT REDWOOD, WE NOT ONLY TALK THE TALK, WE WALK THE WALK, ALL REDWOOD

OWNERS ENJOY OUR EXCLUSIVE 1+5 YEAR WARRANTY, WE GIVE YOU THE CONFIDENCE

OF MIND THAT WE'LL PROTECT YOUR INVESTMENT FOR YEARS TO COME.

IN KNOWING YOU'VE PARTNERED WITH THE RIGHT MANUFACTURER AND THE PEACE

"A NEW LEVEL OF PROTECTION"

## **OPTIONS**

- Convection Microwave · Norcold 12 cu/ft 4-door Refer · Norcold 12 cu/ft 4-door
- Refer with Ice Maker · Dirt Devil Central Vac •5100 BTU Fireplace

King Pillow Top Mattress

· Maxx Fan Bathroom

· Keyless Entry door

· Maxx Fan Kitchen

- · Maxx Fan Bedroom · Ceiling Fan

PARKS PACKAGE: 42" LG LED HD TV . LG FM/AM/

CD/DVD Home Theatre System w/5.1 Surround Sound + Subwoofer +

39" LG LED HD TV in bedroom • Pre Wire for Satellite System • LED

recessed Lighting • Carefree Electric Adjustable awning w/LED • Diamond

Collection Furniture + (2) Oversized Dinette Chairs + (2) Folding Dinette

Chairs + (2) Recliners + Residential Sofa + European Style Box Spring +

Buffet dinette table + 60" x 80" Queen Memory Foam Pillowtop Mattress

RESIDENTIAL APPLIANCE PACKAGE:

Samsung French Door w/Ice Maker + 1000 watt Pure Sign Wave Invertor +

Dual Group 31 Batteries + Stainless Steel Convection Oven

- · Splendide 2-pc. Washer and
- · 3-burner Cook Top with Three Utility Drawers
- · Hide-A-Bed Sofa

· 32" LG LED Exterior TV

· 40lb LP Bottles

· Water Filtration System

· Onan 5.5 LP Marquis Gold

- · Fisher/Paykel Dishwasher
- · 2nd A/C 30,000 BTU total · Heat Pump on A/C
- · Generator Prep
  - Generator • Trail-Air Tri-Glide Pin Box

Disc Brakes

• Full Body Paint (Four

Choices)

· Dual Vented Battery Boxes

- Dual Pane Windows • Slide Awnings (38FL-5)
- · Slide-in-a-Slide Bedroom Std on 38GK (N/A 31SL)

Second Power Awning w/LED

SEE YOUR AUTHORIZED REDWOOD DEALER FOR MORE DETAILS Slide Awnings (Triple)

w/LED

· UnaGuard Second

Upgraded Awning w/LED

\*OPTIONAL EQUIPMENT IS MODEL

## · UnaGuard Upgraded Awning

Gel Coat Fiberglass • Slam Latch Baggage Doors • Flush Mount Frameless

## FULL-TIME LIVING PACKAGE: High Gloss

Windows • EZ Lube Axles • Falcon-Flex Suspension • Aluminum Wheels • Goodyear G-range Tires + 50 Amp Service + 90 AMP Converter / Charger · Heavy Duty Drawer Glides · Solid Wood Stiles · Hidden Hinges on Cabinets • Day/Night Roller Shades • Angled Docking Station • Farm House Sink w/High Rise Faucet + 30" OTR Microwave + Wired & Framed for 2nd A/C • Washer & Dryer Prep • 40,000 BTU Furnace • 12 Gallon Gas/Electric Water Heater w/Quick Recovery + Battery Disconnect Switch