





INDUSTRY FIRST LUXURY LIGHTWEIGHT



Premier luxury surrounds you with "at home" comfort.



From floorplan layout to interior and exterior styling, Premier is in a class by itself.



32BHPR | Outdoor Kitchen











32BHPR | Large entertainment center | Saddle Decor



31BHPR | Bunk room



ALLIDO SERVICIO DE LA CONTRACTOR DE LA C



Electric adjustable awning

Stor-mor dinette drawers

Mullion doors

Largest pass-thru storage in its class



Laundry chute in master bedroom



Frameless tinted windows





Progressive interior lighting in master bedroom



Tri-fold sofa



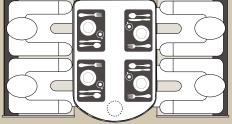
Max depth slideout room is 36" deep

# COMPARE PREMIER'S DINETTE TO THE COMPETITION



L'ARGE RADIUS DINETTE (N/A 19FB & 22RB)

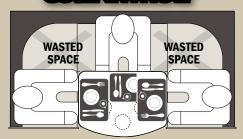
### PREMIER



### COMFORTABLY SEATS 4 ADULTS

- PLENTY OF ROOM FOR 4 PLACEMATS
- ONLY NEEDS ONE TABLE SUPPORT
- CONVERTS TO 80" BED

## COMPETITION



### DON'T BE FOOLED! ONLY SEATS 3 ADULTS

- ONLY ENOUGH ROOM FOR 2.5 PLACEMATS
- 3 PEDESTAL SUPPORTS REDUCE LEG ROOM
- ALSO CONVERTS TO 80" BED







Premier has LUXURY FEATURES that matter most in Ultra-Lites.

8 cu. ft. refrigerator

Retractable kitchen faucet

#### CD/DVD/AM/FM/MP3 stereo



Slam latch pass thru storage doors



Storage underneath the queen bed





Rolled roof edge promotes increased water runoff



LED Puck ceiling lights




Raised panel cabinetry



Bullet is the only ultra lite travel trailer to offer the following climate control features in all floorplans:

PREMIER	COMPETITION
Enclosed underbelly	Exposed Tanks
2" pipe off of furnace with forced air into underbelly	Radiant Heat Only
30,000 BTU Furnace	20,000 - 25,000 BTU Furnace
Ducted Heat and A/C	Non Ducted Heat and A/C



# BENEFITS OF A MOLDED GEL COAT FIBERGLASS FRONT CAP



## PREMIER vs.

1/4" Thick molded gel coat fiberglass won't cold crack and is strong enough to hold up to rock damage unlike competitors ABS panels.

High gloss finish eliminates the fading that happens over time on ABS panels.

Molded over edges of front end of trailer to prevent leaks

Radius shape vertically and also side to side for superior aerodynamics





# Lightweight Solid CONSTRUCTION

- I. Power Tongue Jack
- 2. Quick Access LP Cover
- 3. Integrated Dual Battery Tray
- 4. LED Docking Lights
- 5. Dual Radius Fiberglass Front Cap
- 6. 5" Radius Galvanized Stamped Steel Roof Trusses
- 7. Hurricane Straps
- 8. Fully Insulated Roof
- 9. Durable Roof Decking
- 10. One Piece TPO Roof
- 11. 13.5 Quick Cool
  Air Conditioning
- 12. Full Length Rain Gutter and 4" Drip Spouts
- 13. Rolled Roof Edge
- 14. Smooth Fiberglass Exterior
- 15. 1/8" Luan Wall Backing
- 16. Hi-Density Block Foam Insulation

- 17. I I/2" Box Welded
  Aluminum Frame Structure
- Decorative InteriorWall Board
- Residential Stain
   Resistant Linoleum
- 20. Ist Layer Floor Decking
- 21. 2nd Layer Floor Decking
- 22. Hi-Density In Floor Block Foam Insulation
- 23. Welded Aluminum Floor Joists
- 24. 3rd Layer Floor Decking
- 25. 6.5" 10" Steel I-Beam Frame
- 26. Darco Vapor Barrier Wrap
- 27. Enclosed Underbelly
- 28. Radial Tires with Electric Breaks (4)
- 29. 43" Wide Stance Axles
- 30. Easy Lube Axles
- 31. Radius Entry Steps
- 32. Frameless Tinted Windows

# BEST TOWING TRAVEL TRAILER IN THE INDUSTRY

Increased MPG and Easier to tow



The rear departure angle Increases efficiency of windflow underneath and behind the trailer.



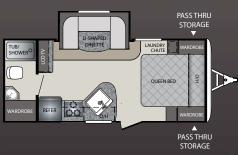
The enclosed and underbelly eliminates turbulence caused by exposed frame members, holding tanks, plumbing etc.



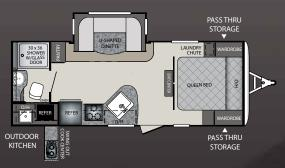
43" wide stance axle greatly reduces sway and bouncing

# TRAVEL TRAILER FLOORPLANS

You'll find a Premier floorplan to fit your lifestyle perfectly.



PAS STO



22RBPR



PASSTHRU STORAGE

REFER

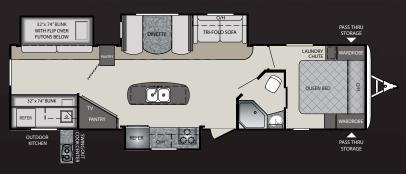
SHOWER

QUEN RED

QUE

30REPR

30RIPR

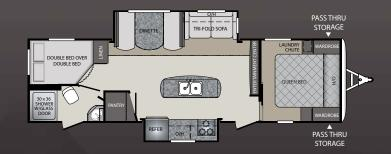


34BHPR

Product information is as accurate as possible at the date of publication of this brochure. Features, floor plans, and specifications are subject to change without notice. Please also consult Keystone's web site at keystonerv.com for more current product information and specifications. Tow Vehicle Disclaimer. CAUTION: Owners of Keystone recreational vehicles are solely responsible for the selection and proper use of tow vehicles. All customers should consult with a motor vehicle manufacturer or their dealer concerning the purchase and use of suitable tow vehicles for Keystone products. Keystone disclaims any liability or damages suffered as a result of the selection, operation, use or misuse of a tow vehicle. KEYSTONE'S LIMITED WARRANTY DOES NOT COVER DAMAGE TO THE RECREATIONAL VEHICLE OR THE TOW VEHICLE AS A RESULT OF THE SELECTION, OPERATION, USE OR MISUSE OF THE TOW VEHICLE.

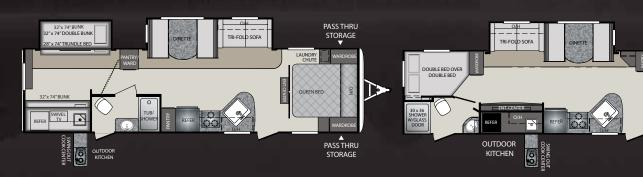






26RBPR

29BHPR



31BHPR

32BHPR

PASS THRU STORAGE

# WEIGHTS & MEASUREMENTS

TRAVEL TRAILERS	19FBPR	22RBPR	26RBPR	29BHPR	30REPR	30RIPR	31BHPR	32BHPR	34BHPR
SHIPPING WEIGHT	4213	4638	5755	6220	6450	6465	6457	6180	7076
CARRYING CAPACITY	2287	1862	1745	1530	1550	1535	1543	1420	1724
HITCH WEIGHT	410	500	835	835	745	690	795	735	845
EXTERIOR LENGTH	23' 2"	25' 6"	30' 6"	33' 8"	34' 11"	34' 6"	35' 4"	34' 9"	37' 0"
EXTERIOR WIDTH	8'	8'	8'	8'	8'	8'	8'	8'	8'
EXT. HEIGHT - A/C TOP	10' 11"	10' 11"	10' 11"	10' 11"	10' 11"	10' 11"	10' 11"	10' 11"	11' 0"
FRESH WATER (GAL.)	43	43	43	47	43	43	43	43	43
WASTE WATER (GAL.)	30	30	30	30	30	30	30	30	30
GRAY WATER (GAL.)	30	30	60	30	30	30	30	60	60
LP CAPACITY (LBS.)	40	40	40	40	40	60	40	40	40

# STANDARDS & OPTIONS

### CONSTRUCTION STANDARDS

- · Aggressive Front Profile for **Increased Towability**
- Aluminum Framed Front, End and Side Walls
- Laminated Fiberglass Exterior Side Walls
- 2" Thick Laminated Aluminum Floor
- In Frame Fresh, Grev, and Black Water Tanks
- 6.5" 10" Steel I-Beam with Full-Length Welded Outrigger
- 1/4" ABS Enclosed Underbelly
- **Darco Moisture Barrier**
- **One Piece TPO Roof**
- E-Z Lube Axles
- **Electric Brake System** (4 wheels)
- R-11 Insulation in Floor
- R-7 Insulation in Sidewalls
- R-11 Insulation in Roof

### EXTERIOR CAMPING **PACKAGE**

- Wide Stance E-Z Lube Axles
- 6 Gallon Gas/Electric DSI Water Heater
- Radius Entry Door with **Gas Strut**
- **Outside Speakers**
- Outside Shower (Hot and Cold Water)
- . 4 Stabilizer Jacks
- TV Antenna and Cable Hook-Up
- Electric Awning with Adjustable Arms
- **Radial Tires**

#### **EXTERIOR FEATURES**

- Outdoor Kitchen (22RB, 30RI, 31BH, 32BH, 34BH)
- Aluminum Wheels
- **Dual Propane Tanks** with Cover
- In Frame Dual Battery Rack
- Oversized Exterior Pass Thru Storage with Lighting
- LP Quick Connect
- Amber Patio Light
- **Oversized Grab Handle** (main door)
- **Triple Entry Steps**
- **Slam Baggage Doors**

### INTERIOR CAMPING **PACKAGE**

- 13.5 BTU Ducted A/C
- **Night Shades**
- CD/DVD/AM/FM Stereo with Aux and I-Pod Hookup
- 32" LCD TV
- Microwave
- 8 cu./ft. Double Door Refrigerator
- 3 Burner High Output Range
- Retractable Faucet
- All Raised Panel Hardwood **Cabinet Doors**
- **Foot Flush Toilet**
- **Tub Surround with Shelves**
- **Full Extension Drawer** Glides
- Tri-Fold Sofa (select models)
- Stainless Steel Sink

### INTERIOR FEATURES

- 6' 11" Vaulted Ceiling Flexible Fiberglass
- Reinforced Flooring **Swivel Rockers**
- **Upgraded Residential** Furniture
- Night Shades in Living Area
- 17" Oven
- **Decorative Wall Border**
- Stor-mor dinette
- **Retractable Kitchen Faucet**

### **BATHROOM**

- Oversized Showers w/GlassDoor (N/A on 19FB, 31BH)
- **Power Vent Fan**
- Solid Wood Medicine Cabinet
- Linen Storage

### MASTER BEDROOM

- **Upgraded Memory** Foam Mattress
- **Mirrored Wardrobes**
- **Laundry Chute**
- **Under Bed Storage**
- Individual Reading Lights
- Accent Wallboard

### SAFETY EQUIPMENT

- Carbon Monoxide Detector
- Smoke Alarm
- Fire Extinguisher
- Electric Brakes
- **Safety Chains**
- Frameless Tinted Safety Glass Windows, Egress Windows (Fire Escape)
- **GFI** Receipts

#### **OPTIONS**

- Bumper Mounted Aussie Grill (N/A 22RB, 31BH, 32BH, 34BH)
- 15K A/C
- 50 AMP Service w/Wire and Brace for second A/C (N/A 19FB, 22RB)

#### THERMAL PACKAGE

- Heated and Enclosed Underbelly
- 2" Pipe off of Furnace to Underbelly
- 30K BTU Furnace and Residential Heat Ducts





- Aerodynamic Fiberglass Front Cap
- **Vaulted Ceiling System**
- Frameless Tinted Windows
- **Power Tonque Jack**
- Tri-Fold Sofa
- **Max Depth Slides**
- **LED Flush Mounted Puck Lighting**
- **Upgraded Exterior Graphics Package**
- **Black Tank Flush**


DUNE SADDLE **CHARCOAL** 



**YOUR LOCAL DEALER:** 



















2642 Hackberry Drive | PO Box 2000 Goshen, IN 46527-2000 (574) 535-2100