





26TBSS

SHOWN IN HUDSON



OUR NUMBER ONE BUNK UNIT.

TOWABLE COMFORT FOR YOUR FAMILY

Wildwood provides spacious, convenient floorplans, even when you need light-weight towability for any size family!

PREMIUM STANDARDS

Enjoy total privacy with the spin-around entertainment center and solid wood doors to the master bedroom. Other features including maximized storage, full extension ball bearing drawer guides, and extra-large pass through doors make this one of the most requested product lines in the market.





EXCELLENT CRAFTSMANSHIP

Our skilled craftsman have years of experience building beautifully finished cabinetry.





27RKSS


SHOWN IN YORK





Self edge residential countertops








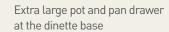


29FKBS

SHOWN IN LEATHER










High rise faucet with extra deep 60/40 double bowl sink





30KQBSS

SHOWN IN LEATHER





Solid doors to bedroom. Spin around entertainment center (Many floorplans)




Full extension ball bearing drawer guides Oversize storage drawer under allow you to access the whole drawer and provide years of trouble-free service (most floorplans)



the sofa






CONSTRUCTION BUILT TO LAST.

- 1 Radius entry Steps
- 2 2" x 3" floor joists 12" on center
- 3 5/8" 5-ply tongue in groove plywood floor decking
- 4 2" wall studs 16" or less on center
- 5 30" fiberglass radius entry door
- 6 .024 aluminum siding
- 7 5" bowed truss roof rafters
- 8 One piece seamless roof (12 yr. warranty)
- **9** R-7 fiberglass insulation throughout
- 10 Extra large full pass-thru storage
- 11 Smooth rolled skirting
- 12 In floor ducted heat

- 13 Diamond plate rockguard
- 4 3/8" roof decking (full walk-on roof)
- 15 LP bottle cover w/ easy access
- 13.5K ducted roof, high output AC w/ quick cool
- 17 Hitch light
- 18 Stain resistant carpet
- 19 One piece plank wood linoleum flooring
- 20 Safety glass windows
- **21** EZ-Lube Axles







FORM FOLLOWS FUNCTION.

At Wildwood your satisfaction is serious business and it shows. Our commitment to your satisfaction includes:

- A: Extra large pass-thru storage
- B: Heated and enclosed fresh water tank
- C: Wildwood 5/8" Tongue and groove plywood (top) vs. OSB (below)
- D: 6 gallon GE DSI water heater with Quick Recovery
- E: New Recessed Command Center (Most Floorplans)

10 11

WILDWOOD STANDARDS & OPTIONS

CONSTRUCTION & EXTERIOR

Full walk on one-piece seamless roof w/ 12 year warranty

Extra large full pass through storage (per floorplan)

E-Z Lube axles

Cold crack and mildew resistant vinyl patio awning

Safety glass windows

Steel framed 30" smooth radius fiberglass main entry door

Powder coated I-beam frame

Cambered chassis

Enclosed fresh water tank in a heated compartment

16-gal. per hour GE quick recovery DSI water heater

Water heater by-pass

Nitrogen filled tires

2" wall construction 16" (or less) on center

R-7 fiberglass insulation throughout

13 ply cross micro-laminated beam header above slide outs

Triple seal slide outs

Electric slide out systems (flush floor)

Swing arm entry assist handle

Two marine grade exterior speakers

Electric front jacks (fifth wheels)

Fiberglass front cap (fifth wheels)

KITCHEN

Dometic® double door refrigerator

(2 yr. warranty) High rise faucet

Deep basin 60/40 residential style sink

Microwave w/ carousel

3-Burner, high output range with oven (2 yr. warranty)

Range hood w/ 12-volt exhaust fan and light
One piece plank wood linoleum flooring

Self edge kitchen countertops

Solid wood drawers

Knife rack (behind cook top)

Large overhead cabinets

Central switch command center

Oil rubbed bronze hardware

Full extension ball bearing drawer guides

Abundant cabinet storage

LIVING ROOM

80" interior height travel trailers

(101" fifth wheel models) Ducted 13,500 BTU roof air conditioner w/ quick cool

Huge storage drawer at sofa base (select models)

Extra large booth dinette w/ large drawer (most models)

Large dinette picture window

Digital TV antenna and booster

Standard AM/FM stereo w/ CD

and four cube speakers

Patio door w/ vertical blinds

(36BHBS, 37BHSS2Q, 37REDS)

Decorative wall light

25K BTU suburban forced air DSI furnace w/ digital thermostat (2 yr. warranty)

In-floor ducted heat

BEDROOM

Evergreen mattress

Plush comforter and headboard

Strut lifted storage area under bed

Bedside mirrored wardrobes w/ shelf

Bedside 110-volt power outlets (2)

Solid bedroom privacy doors (most models)

Storage shelf above bed

BATHROOM

12-volt power bath roof exhaust vent

Wooden medicine cabinet w/ mirrored door

Foot flush toilet

Tooth brush holder and towel ring

Vinyl tub surround

SECURITY AND SAFETY

LED docking lights (fifth wheels)

LP leak detector

Smoke detector

Carbon monoxide detector

Fire extinguisher

Hitch light (travel trailers)

Amber patio light

Welded heavy duty safety chains (travel trailers)

Electric brakes (all wheels)

GFI receptacles

ANSI 119.2 certified

Meets all national highway administration specifications

WILDWOOD OPTIONS

Stabilizer jacks [travel trailer (4) or fifth wheel (2)]

Cable TV/ satellite hook-up

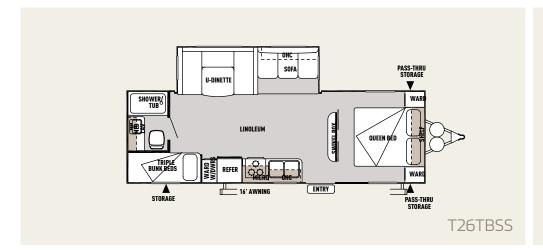
Skylight over tub

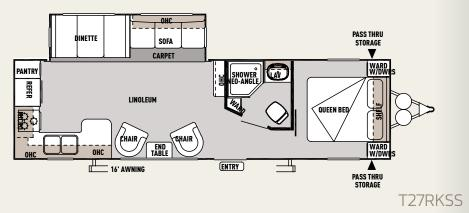
30-lb LP bottles w/ cover and auto change over (travel trailers)

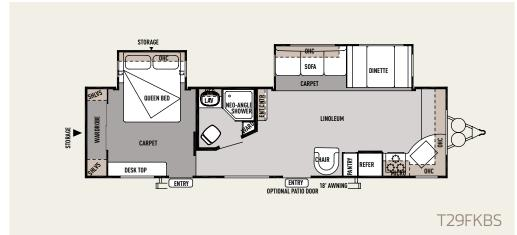
Neo-angle glass shower w/ tub surround (27RLSS, 27RKSS, 29RKSS 30FKBS, 31BKIS, 36BHBS, 37BHSS2Q, 37REDS)

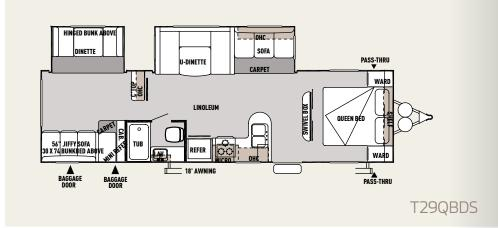
15,000 BTU ducted air w/ quick cool

Contact your Wildwood dealer for a complete list of options.









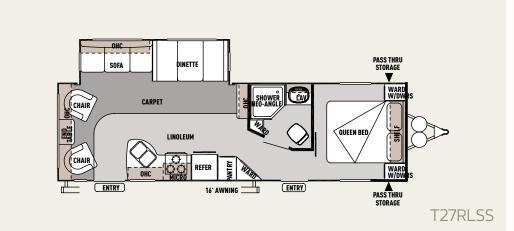
WILDWOOD TRAVEL TRAILERS

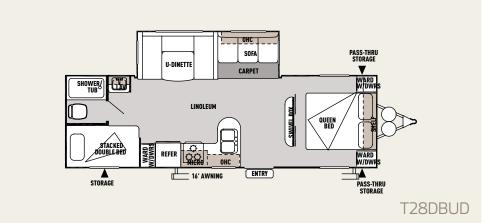
	T26TBSS	T27RLSS	T27RKSS	T28DBUD	T29FKBS	T29QBDS	T29UD3	T30KQBSS	T30QBSS	T31BKIS
HITCH WEIGHT (LBS.)	815	650	720	805	826	899	956	899	98 0	970
AXLE WEIGHT (LBS.)	4975	5723	5635	5042	6687	6019	6603	5985	5595	7380
DRY SHIP WEIGHT (LBS.)	5790	6373	6355	5847	7513	6918	7559	6884	6575	8350
CARGO CARRYING CAPACITY (LBS.)	1987	1239	1327	1920	3414	2722	3519	2777	3167	2742
EXTERIOR LENGTH	29' 0"	32' 2"	33' 3"	29' 10"	35' 3"	34' 0"	36' 5"	33' 0"	33' 2"	35' 8"
EXTERIOR HEIGHT	11' 2"	10' 11"	11' 2"	11' 2"	11' 2"	11' 2"	11' 2"	11' 2"	11' 2"	11' 3"
FRESH WATER CAPACITY (GAL.)	40	40	40	40	40	40	40	40	40	40
BLACK WATER CAPACITY (GAL.)	32	35	32	32	32	27	32	27	27	32
GREY WATER CAPACITY (GAL.)	34	69	69	35	64	30	32	30	30	64
AWNING SIZE (FT.)	16'	16'	16'	16'	18'	18'	18'	18'	18'	13'

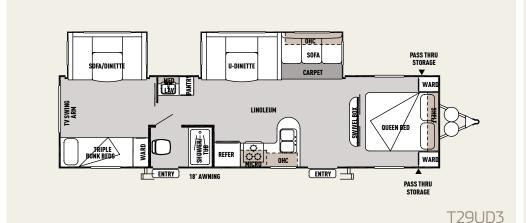
FLOORPLAN KEY

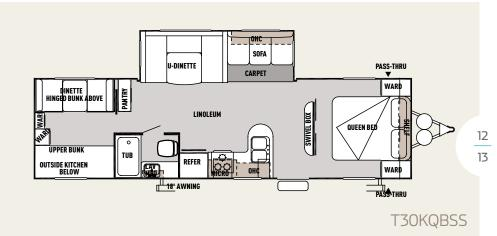
OHC	OVERHEAD CABINET
WARD	WARDROBE
MICRO	MICROWAVE
LAV	BATHROOM SINK

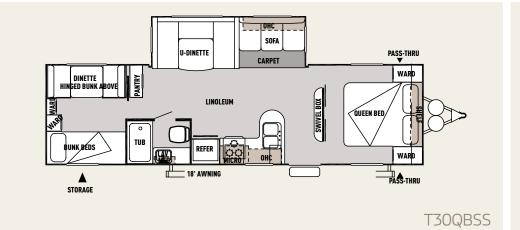
Pillows and blankets shown on beds and bunks are for demonstration purposes only and do not come with your new coach.

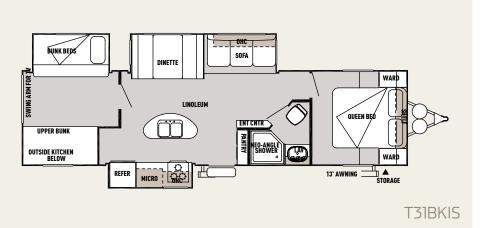


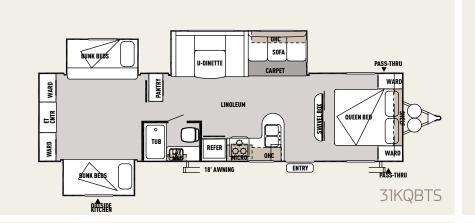


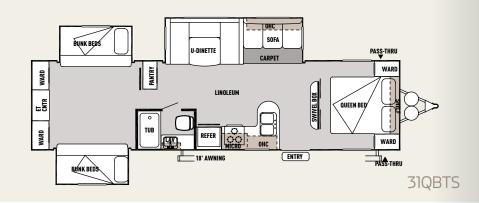


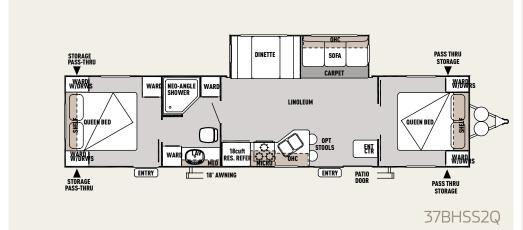


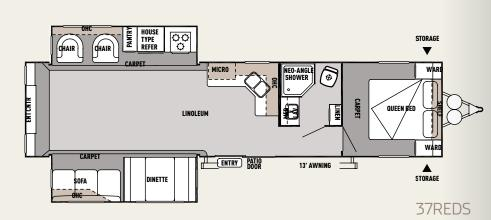












FIFTH WHEELS

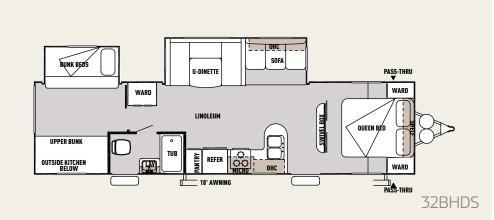
WILDWOOD TRAVEL TRAILERS

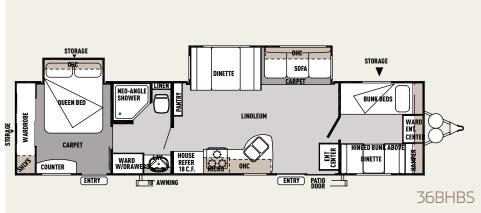
	T31KQBTS	T31QBTS	T32BHDS	T36BHBS	T37BHSS2Q	T37REDS	F26DDSS	F29RKSS	F33BH0K
HITCH WEIGHT (LBS.)	793	885	859	720	970	925	1272	1418	1704
AXLE WEIGHT (LBS.)	7109	7255	7096	7171	6630	7325	5831	6414	7403
DRY SHIP WEIGHT (LBS.)	7902	8140	7955	7891	7600	8250	7103	7832	9107
CARGO CARRYING CAPACITY (LBS.)	3013	2867	3026	2951	3492	2775	2931	3708	2719
EXTERIOR LENGTH	36' 1"	35′ 6″	35' 8"	36' 7"	39' 0"	38' 7"	30'9"	34'1"	37'9"
EXTERIOR HEIGHT	11' 2"	11' 2"	11' 2"	11' 2"	11' 2"	11' 2"	12'3"	12'3"	12'9"
FRESH WATER CAPACITY (GAL.)	40	40	40	40	40	39	40	40	40
BLACK WATER CAPACITY (GAL.)	34	34	32	27	27	40	34	27	32
GREY WATER CAPACITY (GAL.)	68	35	66	30	30	40	32	62	66
AWNING SIZE (FT.)	18'	18'	18'	18'	18'	13'	15'	18'	16'

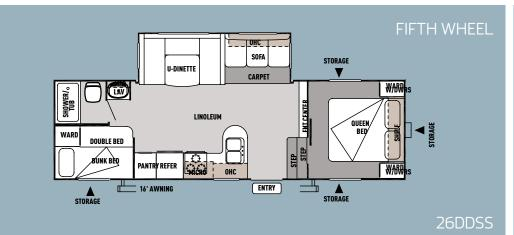
FLOORPLAN KEY

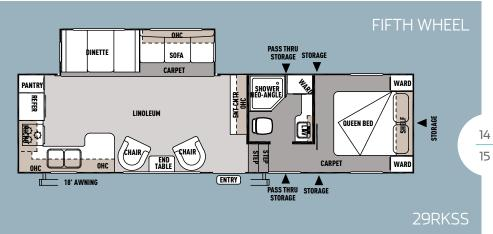
OHC	OVERHEAD CABINET
WARD	WARDROBE
MICRO	MICROWAVE
LAV	BATHROOM SINK
	TRAVEL TRAILER FLOORPLAN
	FIFTH WHEEL FLOORPLAN

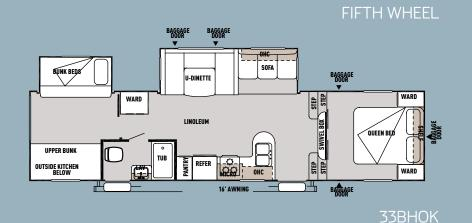
Pillows and blankets shown on beds and bunks are for demonstration purposes only and do not come with your new coach.











THE WILDWOOD LINE-UP





Heritage Glen



WILDWOOD X-LITE

WILDWOOD

WILDWOOD DLX | WILDWOOD LODGE

WILDWOOD HERITAGE GLEN

YOUR WILDWOOD DEALER



Learn More

Scan this barcode using a QR Reader on your smart phone to learn more about Forest River.



A Berkshire Hathaway company.

Forest River, Inc. 55470 C.R. 1 Elkhart, IN 46515 | (574) 533-5934 www.forestriverinc.com/wildwood | www.forestriveraccessories.com





PRE-DELIVERY INSPECTION FACILITY

20,000 square feet of quality assurance. The bare essentials for a premium product. This state-of-the-art facility gives immediate daily feedback to production for quality assurance in every unit built.



Forest River, Inc. encourages our customers to purchase their Forest River products from a local dealership whenever possible for the following reasons:

- 1) Forest River, Inc. dealers are independently owned and operated businesses so priority service and scheduling is at their discretion and is often provided to customers that purchased their unit at that dealership.
- 2) Purchasing locally allows customers to establish meaningful relationships with a dealer, enhancing the RV experience through assistance with product questions, user tips or RV regulations for your state or country, and much more!
- 3) Canadian customers must meet requirements to bring an RV purchased out of the country to their home. These requirements may involve additional inspections and certifications, taxes and fees. Your local Canadian Dealer is a professional at meeting these requirements.
- 4) Scheduling timely warranty repairs and adjustments through a local dealership provides far greater flexibility and convenience to you, the customer!

It is the goal of Forest River, Inc. that all of our RV owners fully enjoy the RV experience and that customer satisfaction meets or exceeds their expectations

24/7 EMERGENCY ROADSIDE ASSISTANCE

For a worry-free ownership experience Forest River includes one



year of Coach-Net RV Technical & Roadside Assistance with each RV purchase. Whether new to the RV lifestyle or an experienced RV enthusiast, Forest River owners have 24/7 access to technical. operational and emergency road service coverage throughout the US & Canada.

Coach-Net's fast, dependable service is just a phone

call away.








T26TBUD

SHOWN IN HUDSON




OUR NUMBER ONE BUNK UNIT.

TOWABLE COMFORT FOR YOUR FAMILY

Wildwood provides spacious, convenient floorplans, even when you need light-weight towability for any size family!

PREMIUM STANDARDS

Enjoy total privacy with the spin-around entertainment center and solid wood doors to the master bedroom. Other features including maximized storage, full extension ball bearing drawer guides, and extra-large pass through doors make this one of the most requested product lines in the market.





EXCELLENT CRAFTSMANSHIP

Our skilled craftsman have years of experience building beautifully finished cabinetry.





27RKSS

SHOWN IN YORK










30KQBSS

SHOWN IN LEATHER






Solid doors to bedroom. Spin around entertainment center (Many floorplans)




Full extension ball bearing drawer guides Oversize storage drawer under allow you to access the whole drawer and provide years of trouble-free service (most floorplans)



the sofa





CONSTRUCTION BUILT TO LAST.

- 1 Radius entry Steps
- 2 2" x 3" floor joists 12" on center
- 3 5/8" structure wood floor decking, 8'x24' sheets
- 4 2" wall studs 16" or less on center
- 5 30" fiberglass radius entry door
- 6 .024 aluminum siding
- 7 5" bowed truss roof rafters
- 8 One piece seamless roof (12 yr. warranty)
- 9 R-7 fiberglass insulation throughout
- 10 Extra large full pass-thru storage
- 11 Smooth rolled skirting
- 12 In floor ducted heat

- 13 Diamond plate rockguard
- 14 3/8" roof decking (full walk-on roof)
- 15 LP bottle cover w/ easy access
- 13.5K ducted roof, high output AC w/ quick cool
- 17 Hitch light
- 18 Stain resistant carpet
- 19 One piece plank wood linoleum flooring
- 20 Safety glass windows
- **21** EZ-Lube Axles





FORM FOLLOWS FUNCTION.

At Wildwood your satisfaction is serious business and it shows. Our commitment to your satisfaction includes:

- A: Extra large pass-thru storage
- B: Heated and enclosed fresh water tank
- C: 6 gallon GE DSI water heater with Quick Recovery
- D: New Recessed Command Center (Most Floorplans)

8

WILDWOOD STANDARDS & OPTIONS

CONSTRUCTION & EXTERIOR

Full walk on one-piece seamless roof w/ 12 year warranty

Extra large full pass through storage (per floorplan)

E-Z Lube axles

Cold crack and mildew resistant vinyl patio awning

Safety glass windows

Steel framed 30" smooth radius fiberglass main entry door

Cambered chassis

Enclosed fresh water tank in a heated compartment

16-gal. per hour GE quick recovery DSI water heater

Water heater by-pass

2" wall construction 16" (or less) on center

R-7 fiberglass insulation throughout

13 ply cross micro-laminated beam header above slide outs

Triple seal slide outs

Electric slide out systems (flush floor)

Swing arm entry assist handle

Two marine grade exterior speakers

KITCHEN

Dometic® double door refrigerator

(2 yr. warranty)

High rise faucet

Deep basin 60/40 residential style sink

Microwave w/ carousel

3-Burner, high output range with oven

(2 yr. warranty)

Range hood w/ 12-volt exhaust fan and light

One piece plank wood linoleum flooring

Solid wood drawers

Knife rack (behind cook top)

Large overhead cabinets

Central switch command center

Brushed Nickel Hardware

Full extension ball bearing drawer guides

Abundant cabinet storage

LIVING ROOM

80" interior height travel trailers

Ducted 13,500 BTU roof air conditioner w/

quick cool

Huge storage drawer at sofa base (select models)

Extra large booth dinette w/ large drawer

(most models)

Large dinette picture window

Digital TV antenna and booster

Standard AM/FM stereo w/ CD and four cube speakers

Decorative wall light

25K BTU suburban forced air DSI furnace w/ digital thermostat (2 yr. warranty)

In-floor ducted heat

BEDROOM

Plush comforter and headboard

Strut lifted storage area under bed

Bedside mirrored wardrobes w/ shelf

Bedside 110-volt power outlets (2)

Solid bedroom privacy doors (most models)

Storage shelf above bed

BATHROOM

12-volt power bath roof exhaust vent

Wooden medicine cabinet w/ mirrored door

Foot flush toilet

Tooth brush holder and towel ring

Vinyl tub surround

SECURITY AND SAFETY

LP leak detector

Smoke detector

Carbon monoxide detector

Fire extinguisher

Hitch light (travel trailers)

Amber patio light

Welded heavy duty safety chains (travel trailers)

Electric brakes (all wheels)

GFI receptacles

ANSI 119.2 certified

Meets all national highway administration specifications

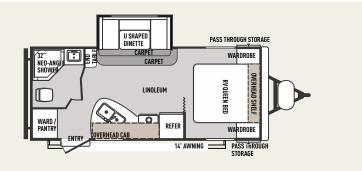
WILDWOOD OPTIONS

Stabilizer jacks [travel trailer (4) or fifth wheel (2)]
Cable TV/ satellite hook-up

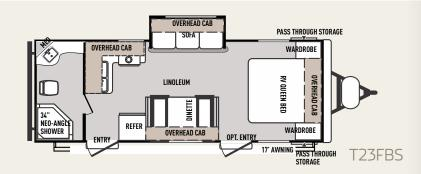
Skylight over tub

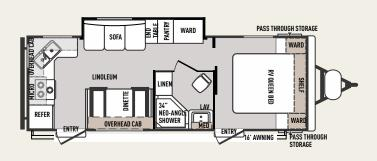
30-lb LP bottles w/ cover and auto change over

Contact your Wildwood dealer for a complete list of options.

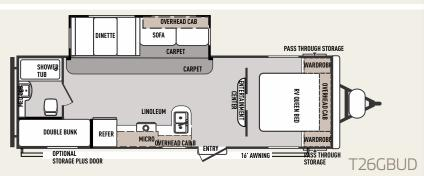


T21RBS





T24RKS



WILDWOOD TRAVEL TRAILERS

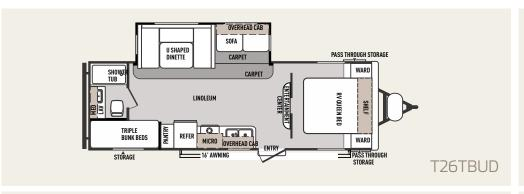
	T21RBS	T23FBS	T24RKS	T26GBUD	T26TBUD	T27DBUD	T27RKSS	T27RLSS	T29QBDS	T30QBSS	T30KQBSS	T32BHDS
HITCH WEIGHT	515	585	625	745	800	785	860	697	890	995	915	910
SHIPPNG WEIGHT	4815	5041	5444	5735	6310	6060	6760	6380	7355	6675	6820	8245
GVWR	7515	7585	7625	7745	7800	7785	9660	9497	9690	9795	9715	11070
CARGO CARRYING CAPACITY	2662	2506	2143	1972	1452	1687	2862	3079	2297	3082	2857	2787
EXTERIOR LENGTH	24' 9"	26' 2"	27' 10"	30' 5"	28' 9"	30'	33' 2"	32' 2"	34'	33' 2"	33' 2"	36'
EXTERIOR HEIGHT W/AC	11'1"	10' 6"	11' 3"	11' 3"	11' 3"	11' 3"	11' 3"	11' 3"	11' 3"	11' 3"	11' 3"	11' 3"
INTERIOR HEIGHT	80"	80"	80"	80"	80"	80"	80"	80"	80"	80"	80"	80"
FRESH TANK *	45	56	45	45	45	45	45	45	45	45	45	45
GREY TANK	27	33	64	27	27	27	66	66	32	32	32	59
BLACK TANK	32	34	27	33	33	32	42	42	42	27	27	32
AWNING SIZE	14'	17 ⁻	16 ⁻	16'	16'	16'	16'	16'	18'	18'	18'	18'

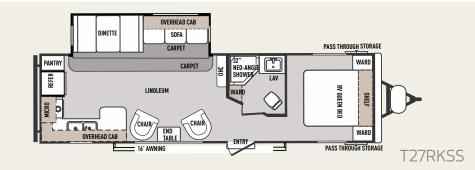
FLOORPLAN KEY

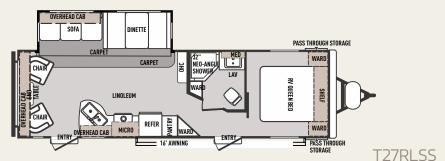
OHC	OVERHEAD CABINET
WARD	WARDROBE
MICRO	MICROWAVE
LAV	BATHROOM SINK

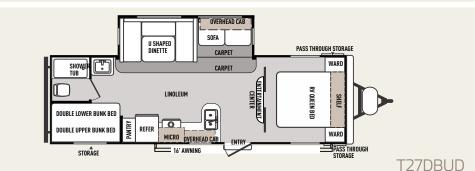
Pillows and blankets shown on beds and bunks are for demonstration purposes only and do not come with your new coach.

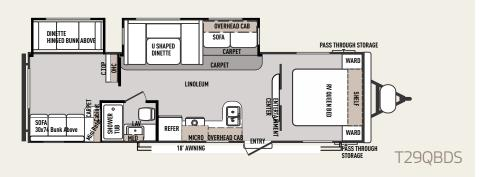
^{*} Fresh Water Capacity Includes 6 Gal. Water Heater.

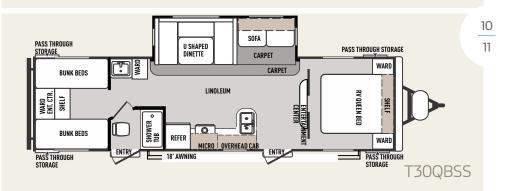


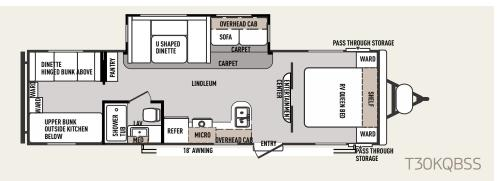


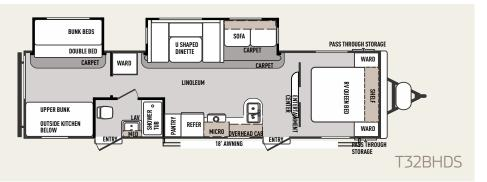












THE WILDWOOD LINE-UP





Heritage Glen



WILDWOOD X-LITE

WILDWOOD

WILDWOOD DLX | WILDWOOD LODGE

WILDWOOD HERITAGE GLEN

YOUR WILDWOOD DEALER



Learn More

Scan this barcode using
A QR Reader on your
smart phone to learn
more about Forest River.



A Berkshire Hathaway company.

Forest River, Inc. 1429 SE Uglow, Dallas OR 97338 | (503) 831-1200 www.forestriverinc.com/wildwood | www.forestriveraccessories.com



All illustrations and specifications contained in this literature are based on the latest product information at time of publication. Forest River reserves the right to make changes in prices, colors, material equipment and specifications at anytime without notice and assumes no responsibility for any error in this literature. All units are shipped F.O.B. Goshen, Indiana. CONSULT YOUR LOCAL DEALER FO WARDANTY INFORMATION ALTHO-US A. FOR 1138, P.S. W. 2013 12:10.



PRE-DELIVERY INSPECTION FACILITY

20,000 square feet of quality assurance. The bare essentials for a premium product. This state-of-the-art facility gives immediate daily feedback to production for quality assurance in every unit built.



Forest River, Inc. encourages our customers to purchase their Forest River products from a local dealership whenever possible for the following reasons:

- Forest River, Inc. dealers are independently owned and operated businesses so priority service and scheduling is at their discretion and is often provided to customers that purchased their unit at that dealership.
- Purchasing locally allows customers to establish meaningful relationships with a dealer, enhancing the RV experience through assistance with product questions, user tips or RV regulations for your state or country, and much more!
- 3) Canadian customers must meet requirements to bring an RV purchased out of the country to their home. These requirements may involve additional inspections and certifications, taxes and fees. Your local Canadian Dealer is a professional at meeting these requirements.
- 4) Scheduling timely warranty repairs and adjustments through a local dealership provides far greater flexibility and convenience to you, the customer!

It is the goal of Forest River, Inc. that all of our RV owners fully enjoy the RV experience and that customer satisfaction meets or exceeds their expectations!

24/7 EMERGENCY ROADSIDE ASSISTANCE

For a worry-free
ownership experience
Forest River includes one



River includes one RV Technical & Roadside Assistance

year of Coach-Net RV Technical & Roadside
Assistance with each RV purchase. Whether
new to the RV lifestyle or an experienced RV enthusiast,
Forest River owners have 24/7 access to technical,
operational and emergency road service
coverage throughout the US & Canada.

coverage throughout the US & Canada Coach-Net's fast, dependable service is just a phone

call away.





Features

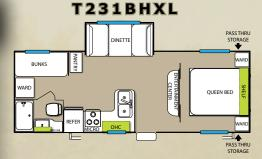
- 6'-6" Interior Height
- 3 Burner Cook Top
- Super Lube Axles
- Smooth Metal Front Wrap w/ Rock Guard
- Switch Control Center
- TV Antenna w/ Booster
- · Microwave w/ Carousel
- Water Heater By-Pass
- · Radial Tires
- 13.5 Air Conditioner
- Exterior Marine Speakers
- Designer Bedding
- · Wood Plank Lino
- Decorative Cutain Rods w/ Pleated

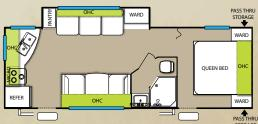
Shades in Living Area

- Retractable Awning
- Safety Glass Black Framed Slider Windows
- Radius Entry Door and Steps
- 30amp Power Cord
- Pass Through Storage (most models)
- Full Extension Ball Bearing Drawer Guides
- 6gal Direct Spark Ignition Water Heater
- Foot Flush Toilet
- DVD, MP3, CD, FM Stereo
- Self Adjusting Brakes
- 56gal Fresh Water Capacity

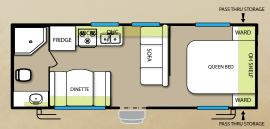
Options

- Double Door Refer IPO Single Door
- 15K Ducted Air Conditioning (NA Non-Slide Models)
- Range W/ Oven IPO Cook Top
- Spare Tire & Carrier w/ Cover
- Stabilizer Jacks
- Outside Kitchen (T281QBXL Only)
- Power Tongue Jack
- Electric Awning
- · Roof Ladder
- · Skylight Over Tub
- Black Tank Flush
- 30# LP Bottles
- · Cable / Satellite TV Ready
- 160W Solar Panel w/ Regulator
- Climate Package A (Radiant Foil & 12v Heat Strips
- · Tankless Water Heater

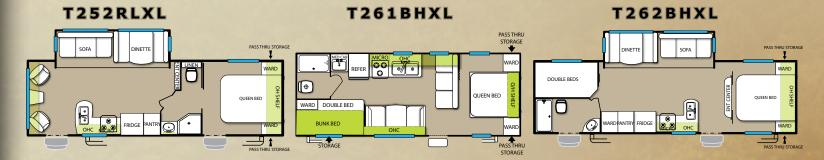




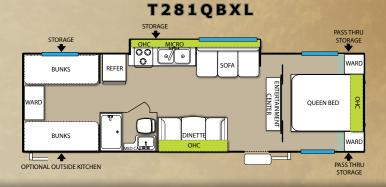
T231RKXL



T241QBXL



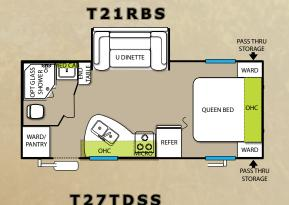




X-Lite Specs

MODEL	HITCH WEIGHT	DRY WEIGHT	CCC	EXT LENGTH	EXT HEIGHT	FRESH WATER	GREY/ BLACK
T231BHXL	652	5,068	2,584	27' 6"	10' 5"	56 gal	30/30
T231RKXL	433	4,473	2,922	27' 11"	10' 3"	56 gal	60/28
T241QBXL	492	4,198	3,256	26' 4"	10' 3"	56 gal	28/30
T252RLXL	686	5,590	2,058	30' 2"	10' 5"	56 gal	30/28
T261BHXL	434	4,314	3,082	29' 1"	10' 3"	56 gal	28/30
T262BHXL	639	5,631	1,970	31' 2"	10' 5"	56 gal	65/30
T272QBXL	735	5,859	1,838	32' 8"	10' 5"	56 gal	35/30
T281QBXL	649	5,438	2,173	32' 6"	10' 5"	56 gal	28/30

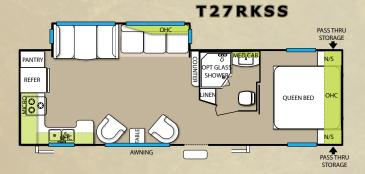
Cargo Carrying Capacity does not include the weight of water, fluids, or all popular options. Weights and capacities are approximate, the addition of optional equipment will increase the overall weight.



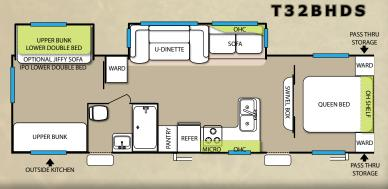
PASS THRU STORAGE U-DINFTTF NARI QUEEN BED TRIPLE BUNK BEDS REFER OPTIONAL STORAGE PLUS DOOR

T26TBSS

STORAGE PLUS OPT J-DINETTE WARD TRIPLE RUNK QUEEN BED







Conventional Specs

MODEL	HITCH	DRY	CCC	EXT	EXT	FRESH	GREY/
	WEIGHT	WEIGHT		LENGTH	HEIGHT	WATER	BLACK
T21RBS	504 lbs	4,490 lbs	2,976 lbs	24'8"	10'10"	56 gal	28/32 gal
T26TBSS	815 lbs	5,740 lbs	2,047 lbs	28' 8"	11' 2"	56 gal	34/32 gal
T27TDSS	805 lbs	6,624lbs	3,337 lbs	29' 6"	11' 2"	56 gal	75/40 gal
T27RKSS	720 lbs	6,355 lbs	1,327 lbs	33' 3"	11' 2"	56 gal	69/32 gal
T27RLSS	650 lbs	6,330 lbs	2,637 lbs	32' 2"	10' 11"	56 gal	69/35 gal
T32BHDS	859 lbs	7,955 lbs	3,026 lb	35' 8"	11' 2"	56 gal	66/32 gal

Features

- 6'-8" Interior Height
- Range W/ Oven IPO Cook Top
- · Double Door Refer
- Super Lube Axles
- Smooth Metal Front Wrap w/ Rock Guard
- Switch Contol Center
- TV Antenna w/ Booster
- · Microwave w/ Carousel
- Water Heater By-Pass (N/A w/ Tank less)
- Radial Tires
- 13.5k Ducted Air Conditioner
- Exterior Marine Speakers
- Designer Bedding
- Wood Plank Lino
- · Decorative Curtain Rods w/ Pleated Shades in Living Area
- Retractable Awning
- · Safety Glass Black Framed Slider Windows
- Radius Entry Door and Steps
- 30amp Power Cord
- Pass Through Storage (most models)
- Full Extension Ball Bearing Drawer Guides
- 6gal Direct Spark Ignition Gas/Electric Water Heater
- · Foot Flush Toilet
- DVD, MP3, CD, FM Stereo
- Self Adjusting Brakes
- 56gal Fresh Water Capacity
- Outside Kitchen (T32BHDS)
- Glass Shower Door (With Neo Angle Shower)

Options

- Spare Tire & Carrier w/ Cover
- 15k Ducted Air Conditioning
- Stabilizer Jacks
- · Power Tongue Jack
- Electric Awning
- · Roof Ladder
- Skylight Over Tub
- · Black Tank Flush
- 30# LP Bottles
- Cable / Satellite TV Ready
- 160W Solar Panel w/ Regulator
- Climate A Package (Radiant Foil & 12v Heat Strips
- Storage Plus Door (Per Floor Plan)
- · Tankless Water Heater





Dealer



A Berkshire Hathaway company.

FOREST RIVER INC CALIFORNIA DIVISION (909) 873 3777