

PATHFINDER ELITE

CLASS A DIESEL PUSHER MOTORHOME



PATHFINDER ELITE





Looking for a Diesel Pusher that is as sophisticated as you? Designed to the discriminating specifications of the extended stay RVers, we provide you with luxury and affordability at it's finest with our custom-made solid hardwood cabinetry.

When you buy a Pathfinder Elite our commitment to quality and attention to detail will make you wonder why you haven't done this before. Truly a home away from home, but at a price that you don't have to sell your house to afford.

A Entertain to your heart's content in the kitchen, superbly equipped with features like a optional residential side by side stainless steel refrigerator; optional convection microwave oven; premium faucet and

solid surface countertops.

B.&C. The galley has the look and feel of a high end kitchen. You'll appreciate the two-door refrigerator, solid-surface countertop, raised panel cabinet doors and premium faucet with extendable sprayer.

The drawer construction is "dove-tailed" and roller bearing drawer slides for unsurpassed quality. The removable silverware drawer is an added plus with the hardwood upgrade option.











The living area says it all. Pathfinder's

spacious, designer-inspired interior

successful side. And with features

like raised panel cabinet doors, seat

belts designed into all fixed seating

locations for added safety and side-

swing basement doors, Pathfinder

find with competing brands.

delivers feature after feature you won't

reflects your bold, contemporary and



A poth class and comfort.

B 32" LCD TV built-into the bedroom overhead cabinets.

Gas struts lift the TV to reveal extra storage for movies and music.

Reminiscent of upscale homes, the bathroom features a china toilet, spacious fiberglass shower with glass enclosure, large vanity mirror with lights and premium faucets and hardware. It's luxury on the road with Pathfinder Elite.

MCD Power front privacy shade and manual side shades throughout the Pathfinder Elite.

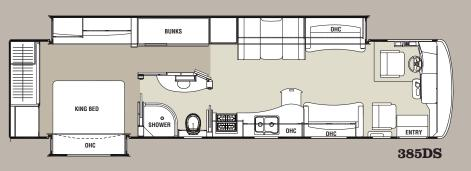
Everything about the interior is designed with quality attention to detail. Notice the hardwood valences

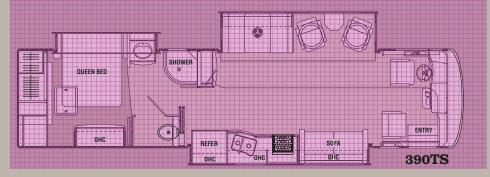
and lambrequins, slide-out facia with tile inserts, cup holders, space utilization for storage, and decorator accents throughout!

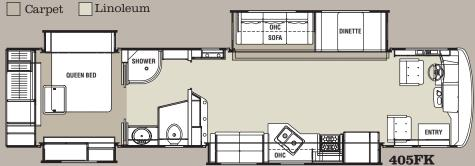
The bathroom sink is integrated into the CorianTM counter and is accented with a ceramic tile backsplash (shown in 406 QS).

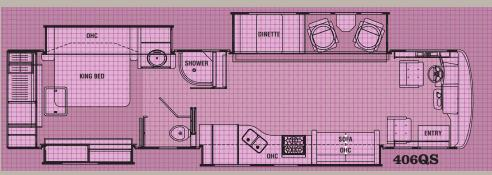


PATHFINDER ELITE CLASS A DIESEL PUSHER MOTORHOME FLOORPLANS

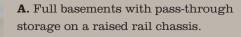


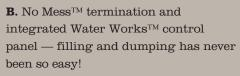


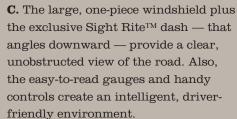


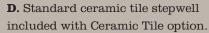















Timeless Pearl Classic Ivory



Modern Bronze







Décor selections are subject to change throughout the model year. Please visit your Pathfinder dealer or www.Pathfinderrv.com for current décor availability.

PATHFINDER ELITE STANDARD AND OPTIONAL FEATURES

EXTERIOR/AUTOMOTIVE

- 3 "New" Exterior Colors
- Power Stepwell Cover
- Telescoping Tilt Steering Wheel
- Cruise Control
- Intermittent Wipers
- Dash Air Conditioning
- Chrome Head Exterior Mirrors with Heat and Remote
- Auxiliary Driving Lights
- Fuel Fills, Both sides
- Fully Automatic Leveling Jacks
- Chassis Air Suspension
- Air Brakes
- 340 HP ISB Cummins Rear Diesel Engine
- 6-Speed Alison 2500MH Automatic Transmission
- 22.5 Radial Tires
- Deluxe Radius Entrance Door with Dead Bolt Lock
- Chrome Wheel Inserts
- Front and Rear Mud Flaps
- Rear Rock Guard "Sportscoach"
- Power Entrance Steps-Double
- Ceramic Tile Step Area
- Gelcoat High Gloss Sidewalls
- TPO Roof
- Aluminum Side Swing Compartment Doors (Where Applicable)
- Front and Rear Fiberglass Caps
- Side Windows in Coach Slide Rooms

- Air Horn
- Rear Vision and Side View Cameras with Color Monitor
- Roof Ladder
- 5,000 LB Towing Hitch with 7 Way Plug
- Slide-Out Awning
- Auxiliary Air Supply Hook-Ups
- Flush Floor Bedroom
- Full Body Paint
- Pass Through Basement Storage
- One Piece Windshield
- Power Patio Awning
- Power Entry Door Awning
- Defroster Fans

INTERIOR AND DECOR

- Padded Vinvl Ceiling
- Raised Panel Hardwood Cabinet **Doors Throughout**
- Heavy Duty Ball Bearing Drawer Glides Throughout
- Satin Nickel Hardware and Fixtures
- Radius Slider Windows-Safety Glass
- Flexsteel 6-Way Power Driver Seat
- Flexsteel Manual Passenger Seat
- MCD Power Front Privacy Shade and Manual MCD Shades Throughout
- Corian Countertops Throughout
- **Deluxe Window Treatments**

385DS

- Hardwood Cabinet End Boards
- Stanford Booth Dream Dinette Fully Upholstered

- Faux Leather Sofa with Air Mattress (NA 385DS)
- Dual Sofa (385DS / 406QS)
- High-Gloss Ceramic Tile Entryway
- High Gloss Ceramic Tile Flooring in Kitchen and Bath
- (2) Deluxe Pivoting Euro Chair with Ottoman (390TS)
- Fire Extinguisher
- Phone Jack
- 32" LCD TV Living Room
- TV Antenna and Rotor Package
- Pre-Wired for Manual Satellite Dish
- Cable TV Jack
- LP Leak Alarm
- Smoke Detector
- Carbon Monoxide Detector
- Dash Radio- AM/FM CD
- Day/Night Shades in Coach
- Washer/Dryer Ready
- Three-Speed Roof Vent
- Owners Information Package
- 32" I CD TV Bedroom
- DVD Player Coach and Bedroom
- 15" Bunk TV's (385 only)
- Central Vacuum System

GALLEY

- 30" OTR Convection Microwave
- 3 Burner Cook Top
- Systems Monitor Panel
- Stainless Steel Appliances

- Double Bowl Kitchen Sink
- Single Lever High Kitchen Faucet with Sprayer
- Large Double Door Refrigerator

SLEEPING

- King Bed 76" x 80" (406QS Only)
- Queen Bed 60" x 74"
- **Deluxe Innerspring Mattress** with 312 Coil with Pillowtop
- Bedspread, Pillow Shams, Décor Pillows
- Residential Style Headboard
- Night Shades in Bedroom
- Flush Floor Bedroom

BATH AND WATER

- Whole Coach Water Filter
- Single Pedal Porcelain Toilet with Spraver
- One-Piece Fiberglass Shower
- **Textured Glass Shower Door**
- Power Bath Vent
- 10-Gallon Gas/Electric Water Heater
- Water Pump Switch at Termination
- **Demand Water Pump**
- Medicine Cabinet
- Skylight Over Shower
- Black Tank Flush System

ELECTRIC/HEATING/AC

- 50 Amp Power Cord
- Two GFI Circuits (Kitchen and Bathroom)
- Outside Receptacle (DS)
- Halogen Lighting in Living Area
- **Emergency Start Switch**
- Coach and Chassis Battery Disconnect
- Auxiliary Batteries (4)
- Patio Light

- (2) 25,000 BTU E.I. Furnaces (NA 385)
- 34.000 BTU E.I. Furnace (385DS Only)
- 13.500 BTU Ducted Roof A/C Front
- 13.500 BTU Ducted Roof A/C Rear
- 20 Gallon I P Tank
- 6.0 KW Diesel Generator
- 2000 Watt Inverter
- Fireplace (405 Only)
- Automatic Transfer Switch

OPTIONS

- Cocoa Maple or Autumn Maple Hardwood Cabinetry
- Residential Hardwood Cabinetry
- Buffet Table with 2 Chairs /2 Folding (NA 385DS)
- 6 Way Power Passenger Seat
- Diamond Shield Protection Mandatory with Full Paint
- Double Clear with Full Body Paint
- Outside Entertainment Center with 32" TV
- Dual Pane Windows
- Range with Oven
- 8.0 KW Diesel Generator
- Side by Side Refer (Stainless Steel) (N/A 385DS)
- Residential Refrigerator (N/A 385DS)
- CSA Up-fit
- CD-MVSA (Canadian Motor Vehicle Safety Act)
- Travel Easy Roadside Assistance (Coach-Net)

360 PACKAGE

- 360 XT Cummins Engine
- Allison 3000MH 6-Speed Transmission
- Aluminum Rims
- 10.000 Lbs. Hitch





Class A Diesel 390TS 405FK **4060S** 340/360XT Cummins Engine (HP) 340/360XT 340/360XT 340/360XT Wheelbase 242" 242" 266" 266" **GVWR** 27.910/29.410 lbs. 27.910/29.410 lbs. 27.910/29.410 lbs. 29,410 lbs. **GCWR** 33.000/39.410 lbs. 33.000/39.410 lbs. 33.000/39.410 lbs. 39,410 lbs. **Fuel Capacity** 100 gal. 100 gal 100 gal. 100 gal 39' 9" 39' 9" 41' 4" 41' 4" **Exterior Length** Exterior Height 12' 4" 12' 4" 12' 4" 12' 4" Exterior Width 102" 102" 102" 102" Fresh Water 82 gal 82 gal 89 gal 89 gal 52 gal 52 gal **Gray Water** 51 gal 51 gal Black Water 46 gal 46 gal 46 gal 46 gal **Awning Size** 17' 0" 17' 0" 20' 0" 20' 0"

SPORTSCOACH PATHFINDER, CLASS A DIESEL PUSHER MOTORHOME











FREE ROADSIDE ASSISTANCE

Coachmen provides one year of free Travel

EasyTMemergency roadside assistance for those who buy a new Coachmen RV. Administered by Coach-Net[®], this service gives Coachmen owners 24/7 access to operational, technical and emergency road services, including towing, fuel delivery, jump starts, lockout service, tire changes, mobile mechanic and unlimited technical advice. So no matter where you go, we're ready to help!



BIG BENEFITS FOR NEW OWNERS

Owners club discounts and more — A free one-year

membership in the Coachmen Owners
Association comes with the purchase of any
Coachmen product. This add-on value not
only provides a host of travel services and
campground discounts, but also a 24/7 online
service that locates needed services while
offering member savings at more than 180,000
merchants across the country. And, of course,
the COA is an excellent way to share experiences
with other Coachmen owners through rallies
and caravans.

GVWR (Gross Vehicle Weight Rating):

The maximum permissible weight of the unit, including the unloaded vehicle weight (UVW) plus all fluids, cargo, optional equipment and accessories. For safety and product performance, do not exceed the GVWR.

GCWR (Gross Combined Weight Rating):

The maximum total weight of the loaded unit, plus a tow vehicle. This includes the weight of both the unit and tow vehicle, fuel for each, all other fluids, cargo, occupants, optional equipment and accessories.

Important Note: All capacities are approximate, and all dimensions are nominal. Coachmen motorhomes are designed to allow for a wide variety of uses, extended trips with two people or short trips with multiple people. Accordingly, each unit allows ample room for sleeping, seating, fluids and cargo. While the customer is the beneficiary of this design, the customer also bears the responsibility to select the proper combination

of passengers, cargo, load, and tow vehicle without exceeding the chassis weight capabilities. Consumer may need additional braking capacity to tow loads greater than 1,000 pounds.

Seat belts should always be worn for passenger safety. Seat belts are provided at most locations to allow convenience in selecting which seat to occupy. However, it is not intended that all seating positions equipped with a seat belt may be occupied while the vehicle is in motion, without regard to other weight factors.

All Coachmen motorhomes are designed to ensure that the number of passengers allowed while the vehicle is in motion will always at least equal the stated sleeping capacity. Though extra seat belts may be provided, for your safety and the proper operation of your vehicle, limit your passengers to the number allowed by the Net Carrying Capacity of your vehicle.



Coachmen RV, a Division of Forest River Inc., A Berkshire Hathaway Company 423 N. Main St., P.O. Box 30, Middlebury, IN 46540

To learn more about Coachmen RV and our products and see how Coachmen is making the easy life easier, visit **www.coachmenrv.com**



Forest River, Inc. encourages our customers to purchase their Forest River products from a local dealership whenever possible for the following reasons:

- Forest River, Inc. dealers are independently owned and operated businesses so priority service and scheduling is at their discretion and is often provided to customers that purchased their unit at that dealership.
- Purchasing locally allows customers to establish meaningful relationships with a dealer, enhancing the RV experience through assistance with product questions, user tips or RV regulations for your state or country, and much more!
- 3) Canadian customers must meet requirements to bring an RV purchased out of the country to their home. These requirements may involve additional inspections and certifications, taxes and fees. Your local Canadian Dealer is a professional at meeting these requirements.
- 4) Scheduling timely warranty repairs and adjustments through a local dealership provides far greater flexibility and convenience to you, the customer!

It is the goal of Forest River, Inc. that all of our RV owners fully enjoy the RV experience and that customer satisfaction meets or exceeds their expectations!

All information contained in this brochure is believed to be accurate at the time of publication. However, during the model year, it may be necessary to make revisions and Coachmen reserves the right to make all such changes without notice, including prices, colors, materials, equipment and specifications as well as the addition of new models and the discontinuance of models shown in this brochure. Therefore, please consult with your Coachmen dealer and confirm the existence of any materials, design or specifications that are material to your purchase decision.

©Copyright 2012 Coachmen RV a Division of Forest River Inc – All Rights Reserved



Learn More
Scan this barcode using a QR Reader
on your smart phone to learn more
about Forest River.



Your Dealer