

EVER-LITETM

Value – Innovation – Quality

The award winning Ever-Lite travel trailer completely changed the landscape of the RV industry with its unique composite construction and groundbreaking design. This critically acclaimed travel trailer was developed for RV enthusiasts who want to own a lightweight, easy to tow coach that is durable and will hold its value over the long haul. Years of camping enjoyment and unmatched pride of ownership established the Ever-Lite as EverGreen's flagship brand.

Walls

Compositek[™] inner liner
 Fully welded aluminum frame
 High-density, block foam insulation
 Compositek[™] substrate (Optional)
 High-gloss Compositek[™] exterior

Roof

6. Compositek[™] inner liner
7. Fully welded, walk on, crowned aluminum frame
8. High-density, block foam insulation
9. Plywood substrate
10. Reflective, white TPO roofing

Floor

Steel I-beam frame
 Seamless Compositek[™] substrate
 Fully welded aluminum frame
 High-density, block foam insulation
 Seamless Compositek[™] substrate
 Padded "No-Crack" vinyl floor



Standard Features

Exterior

- Walk on crown roof with fully laminated white TPO construction
- Vacuum laminated, welded aluminum sidewalls, roof and floors
 LED exterior lights improve visibility
 Automotive bronze high gloss gel coat exterior
 Aluminum-framed, dark tinted safety glass windows
- Diamond-plated steel rear bumper with sewer hose storage

• Door side patio light • Exterior speakers • Front and rear stabilizer jacks (4) • LCD TV bracket/hook up • Fresh water fill • Finished & lighted pass through storage compartments • Gear-driven 4-point slide

Interior

• Composite Inner Shell • 20" LCD TV with mounting bracket (Deep Slide models) • Skylight in living area • LED interior lighting package • Screwed and glued cabinetry/solid wood doors • Ceiling crown

moldings • Raised panel interior passage doors • Decorative border • Wall-mounted interior light switches • Padded "no crack" vinyl flooring throughout • Residential style upholstered furniture

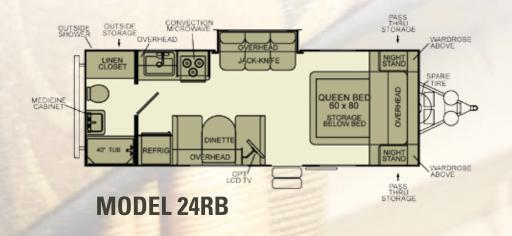
• Residential style Entertainment center with optional fireplace (most models)

Kitchen

Power exhaust range hood with light

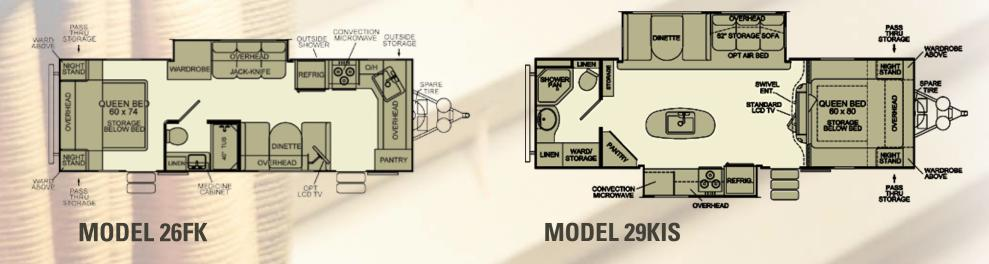
 Plywood drawers with full extension ball bearing guides
 Double door refrigerator/freezer
 Three-burner range W/oven
 Folding range cover
 Full-size

- composite sink w/cover ${\scriptstyle \bullet}$ Goose neck spray faucet
- Venetian window blinds Microwave





MODEL 29RLW



Compare the EverGreen Warranty: 1-year limited warranty, 3-year limited structural warranty, 12-year roof warranty, 1 year free roadside assistance.

Bedroom

 80" Inner spring fiber pillow top eco-mattress (most models) • Bullet reading lights above bed • Lift-up bed with gas struts and storage
 TV jack and LCD TV bracket • Night stands w/power outlets

- Bathroom
- Skylight over shower/tub Large medicine cabinet/mirror
- Recessed vanity light
 Full tub/shower surround
 Hand sprayer in shower/tub
 Power exhaust fan

Utilities

• Satellite/cable hook-ups • High capacity ducted furnace • Water pump w/winterizing inlet • LP quick disconnect (gas grill ready)

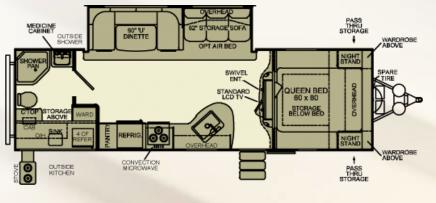
- CO, LP, smoke detectors Fire extinguisher Digital tank monitors
- 55-amp converter w/shore line Marine style detachable power
- cord w/ LED light LP harness with machine-crimped fittings
- Door side lower receptacle (110V)

Ever-Lite[™] Value Package (included)

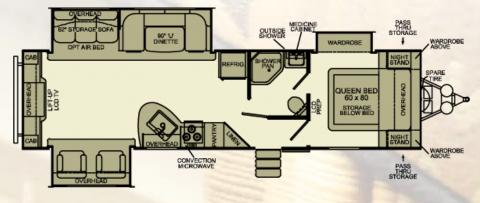
- Fully enclosed, heated underbelly Six-side aluminum structure
- (3-year warranty) AM/FM/CD/DVD w/interior/exterior speakers

30-pound LP tanks w/hard shell cover
 Six-gallon gas/electric water heater with DSI
 Porcelain toilet w/foot flush pedal
 Outside shower
 Power awning
 Spare tire and carrier
 Black tank flush
 Swige out archive bare
 Distingt a shore
 Distingt

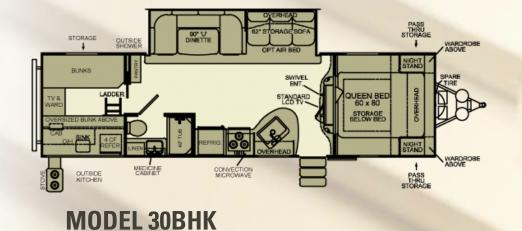
• Swing out grab bar • Pleated shades • Fiberglass front cap with LED lights • 13,500 BTU ducted A/C quick chill function • Full View Vented Entry Door w/ Privacy Shade • Nitrogen-filled • Improved Clamp Force technology wheels • TV/radio antenna

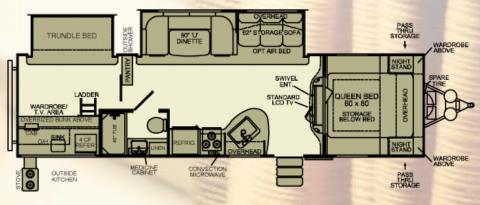


MODEL 29RBK



MODEL 31REW





MODEL 31RBH



DECOR

Latte' Decor

Horizon Decor

Graphite Decor

SPECIFICATIONS

	24RB	26FK	29RLW	29KIS	29RBK	30BHK	31RBH	31REW
Total Dry Weight (UVW):	4,342	4,935	6,742	6,200	6,697	7,042	7,510	7,679
Dry Hitch Weight (LBS):	645	670	780	800	830	925	940	940
GVWR (LBS):	5,895	6,495	9,095	8,995	8,995	9,595	10,195	10,295
Fresh Water Capacity (GAL):	36	36	56	56	56	56	56	56
Gray Water Tank Capacity (GAL):	29	58	58	58	58	29	58	58
Black Water Tank Capacity (GAL):	29	29	29	29	29	29	29	29
LP Capacity (LBS):	60	60	60	60	60	60	60	60
Cargo Carrying Capacity (LBS):	1,254	1,261	1,888	1,500	1,883	2,088	2,220	2,151
Overall Length:	27'-4"	29'-5"	32'-5"	32'-0"	32'-2"	34'-6"	35'-7"	36'-5"
Height (including A/C):	10'	10'	10'-8"	10'-8"	10'-8"	10'-8"	10'-8"	10'-8"
Width:	8'-1"	8'-1"	8'-1"	8'-1"	8'-1"	8'-1"	8'-1"	8'-1"
Bed Size:	60" x 80"	60" x 74"	60" x 80"	60" x 80"	60" x 80"	60" x 80"	60" x 80"	60" x 80"
Power Awning Length:	18'	20'	20'	20'	16'	18'	20'	18'
Tire Size:	ST205/7	5R14-C ·	ST225/75R15-D					
Supplify antiques autoinat to allow as								

Specifications subject to change.



OPTIONS

- 15,000 BTU Air conditioner 20-inch LCD flat panel TV (32-inch TV upgrade on deep slide models) Dual pane windows Free standing table and chairs Hide-a-bed
- \bullet Power tongue jack \bullet Wall hugger recliners \bullet 50 amp service with second AC prep
- \bullet Second 13,500 BTU air conditioner \bullet Power stabilizer jacks front and rear
- \bullet 74-inch hide-a-bed sofa (exchanged for trundle bed) \bullet Fireplace with remote
- \bullet E-cube (exchanged for trundle bed) \bullet Solid surface counter tops \bullet Composite sidewalls

Aluminum wheels

*Some options available on deep slide models only - check with your dealer for details

Compliments of:





www.GoEverGreenRV.com