SUNSTAR





CLICK TO NAVIGATE

Overview	Lounge	Dining	Bathroom	Exterior	Floorplans	Graphics & Paint	WIT Club
Features	Kitchen	Bedroom	Cab	SuperStructure	Interior Décor	Specifications	Warranty



A RISING STAR IN CLASS A COMFORT

The 2013 Itasca Sunstar® is a Class A coach with something for everybody. Five floorplans present plenty of options for the young traveling family or a couple looking to enjoy their travel to the fullest. The variety of offerings includes the all-new 26HE, triple slideouts and bonus interior storage in the new 27N, and a guest bath and rear bunk beds in the new 35B. Key high-end features come standard, including soft Ultraleather™ cab seats and a powered patio awning. And, thanks to the new streamlined 26HE, this Class A lifestyle is even more affordable. While the Sunstar is priced to please, all of our models are built with the legendary SuperStucture® construction process for uncompromised strength and durability. There has never been a better time to embark on a Class A adventure in your very own Itasca Sunstar, "a can't miss value" for 2013.

Why Sunstar?

- Five family-friendly floorplans
- Ultraleather swivel cab seats
- MCD American Duo® solar/blackout roller shades (27N, 30T, 35B, 35F)
- MCD American Solo® blackout roller shades (26HE)
- PowerLine® Energy Management System (35B, 35F)
- Queen bed
- Bunk beds (35B)
- Master bath and guest half bath (35B, 35F)



RECOGNIZED QUALITY The RV Dealers Association annually bestows the Quality Circle Award based on dealer ratings to manufacturers that provide exceptional products, service and support. Only one manufacturer has received this award for sixteen consecutive years: Winnebago Industries,* proud manufacturer of the Itasca Sunstar.

BEST IN CLASS

See how Winnebago Industries takes motor home design and function to the next level, and why we've earned the right to be called the Most Recognized Name in Motor Homes.®



Click on this icon throughout the brochure to link to more information on the web.



The **BIG Shower** is one of the industry's largest, featuring a wide opening and plenty of elbow room (35B, 35F).



The available **BenchMark® Full-Comfort Dinette** includes innerspring cushions that flip up to reveal hidden storage area. At night it converts into a comfortable bed (NA 26HE).



The OnePlace® Systems Center houses the PowerLine® Energy Management System (35B, 35F), which minimizes tripped campground circuits during periods of heavy usage.



The available **Dash Workstation** is the perfect place to plan your trip (NA 26HE).



The available **Comfort Sofa Sleeper** quickly and easily converts from a sofa into a bed with a self-inflating mattress that actively maintains proper comfort throughout the night (27N, 30T, 35B).



Day or night, the smoothly retracting MCD American Duo® Solar/Blackout Roller Shades give you total control of light and privacy levels (MCD American Solo® blackout roller shades on 26HE).



Watch movies in the great outdoors when you add the **Exterior Entertainment Center** with 32" LCD TV (27N, 35B, 35F).



The Sunstar is feature-loaded, offering conveniences such as MCD American roller shades and entertainment necessities such as an LCD TV. Based on your floorplan, you can relax in the Comfort Sofa Sleeper, Extendable Sectional Sofa, Dinette or BenchMark full-comfort dinette.





While each Sunstar kitchen is uniquely designed with SmartSpace™ thinking to maximize each floorplan, you can count on all the essentials for cooking a great meal. Your Sunstar comes standard with a microwave oven, three-burner range top and a two-door refrigerator/freezer. Drawers open wide on full-extension slides for easy access and to maximize storage space.







Every Sunstar comes standard with a dinette. Upgrade to the BenchMark full-comfort dinette with innerspring cushions for easy access to storage (NA 26HE). The Dream Dinette™ table provides easy one-handed operation when raising and lowering the table and is included with the available interior upgrade package. The 30T also offers the elegant dining table/buffet with 42" LCD TV for a more upscale dining experience.



The bedroom connects to a private master bathroom in the 35B and 35F, which includes the BIG Shower. Bunk beds in the 35B are great for kids. Frequent travelers will appreciate the slideout wardrobe in the 27N that offers over five feet of hanging storage. A dedicated 110-volt outlet is connected to the available 1,000-watt inverter to provide power without the need to run the generator when shoreline power is not available.












Comfortable cab seats with multiple adjustment points and soft Ultraleather set the tone for a fun, comfortable journey. Navigation is made easy with the standard rearview monitor and available sideview cameras in the Sunstar. You can even add a dash workstation for your co-pilot (NA 26HE).





Pull out the lawn chairs and recap a great day of adventure with family and friends beneath the standard electric patio awning.

Add the exterior entertainment center, which is available with an LCD TV and DVD player in the 27N, 35B and 35F, and you'll have even more reasons to spend quality time outdoors.









Fiberglass Roof

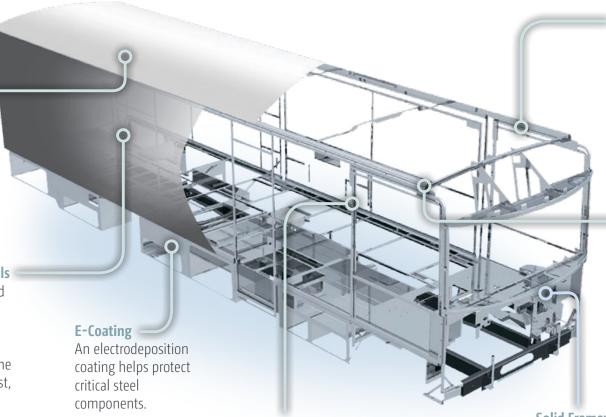
The crowned, one-piece fiberglass roof is backed by a 10-year parts-and-labor roof skin warranty.

Rubber Can't Cut It

Rubber roofs used by competitors can streak and degrade over time.

Thermo-Panel® Sidewalls

By layering fiberglass and high-density block foam insulation with welded aluminum support structures, we create some of the industry's strongest, most durable and lightweight sidewalls.



Laser-Cut Tubing

Precision laser cutters create precision joints in structural steel that are stronger and require less welding.

Interlocking Joints

Specially engineered interlocking joints connect the floor, sidewalls and roof where competitors often rely on simple screws to bear the weight.

Embedded Steel Metal substructures embedded into the sidewall provide solid attachment points to keep cabinets and appliances mounted securely in place.

Solid Framework Aluminum extruded in our own facility to our exacting standards creates an extremely strong and solid structural framework.



Every coach—from our smallest Class C to our largest diesel pusher model—is built to Winnebago Industries'® legendary SuperStructure construction standards. It's a process developed and refined over more than 50 years of building some of the strongest, most durable coaches in the industry.

TESTING Before rolling out of our factories, every coach undergoes an extensive 113-point inspection. Each coach also passes a high-pressure water test that simulates rain at a rate of 50-inches per hour to check for leaks. During the design process, computer simulations, our physical testing center and rigorous test track ensure each model is built to last.

DETAILS At Winnebago Industries, we treat the features you can't see with the same care as the ones you can. Look in the access panels of some of our competitors' coaches and you'll see loose insulation and wires haphazardly strewn about. Winnebago Industries maintains a clean fit and finish throughout so your coach will last for the long haul.

BUILT IN-HOUSE We extrude our own aluminum. We rotocast our own plastic components. In fact, we manufacture most of our own parts so they are designed to fit the space, rather than fitting the space to an

awkward off-the-shelf component size.





















Visit BetterBuiltRVs.com to gain real insight into what goes into a Winnebago Industries motor home.

TAKE A TOUR We're proud of our processes, state-of-the-art facilities and the people who make Winnebago Industries number one. We invite you to visit our complex in Forest City, lowa, for a first-hand look at the dedication and technology behind every motor home we build.



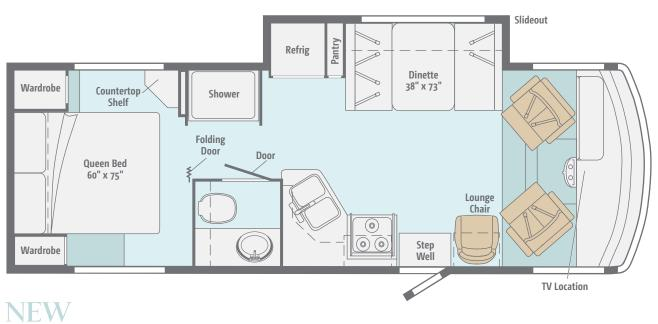






Dimensions shown are for sleeping space only and may vary due to styling differences. Dashed lines denote overhead storage areas. Floorplans and specifications are also available online at **Goltasca.com**.





26HE

Enjoy a complete Class A experience in a value-loaded floorplan that is ideal for RV enthusiasts of all ages.

Dimensions shown are for sleeping space only and may vary due to styling differences. Dashed lines denote overhead storage areas. Floorplans and specifications are also available online at Goltasca.com.

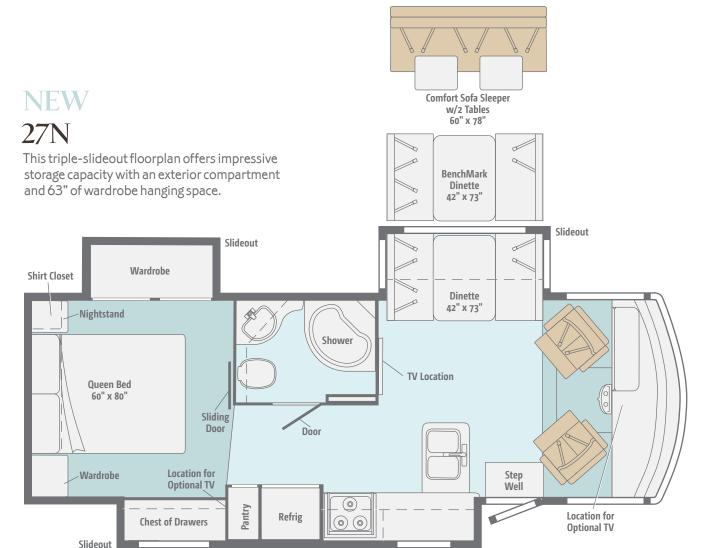






Ultraleather

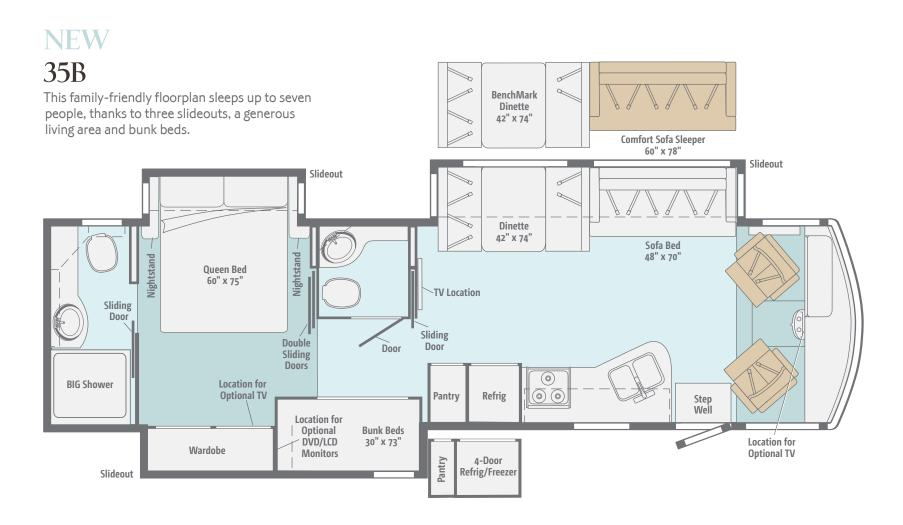
Vinyl



Dimensions shown are for sleeping space only and may vary due to styling differences. Dashed lines denote overhead storage areas. Floorplans and specifications are also available online at Goltasca.com. Standard Carpet Vinyl Ultraleather BenchMark Dinette 42" x 74" 30T TV Location Buffet The 30T is loaded with options, including the Comfort Sofa Sleeper and your choice of a dinette or the Dining Table & popular dining table/buffet with 42" LCD TV. Chairs Slideout Slideout (a) (a) (0) Dinette Nightstand 42" x 74" Queen Bed 60" x 80" Door Folding Sofa/Bed Pantry 48" x 70" Shower Refrig Chest of Step Wardrobe Wardrobe **Drawers** Well Location for TV Location Optional TV Slideout Comfort Sofa Sleeper 60" x 78"

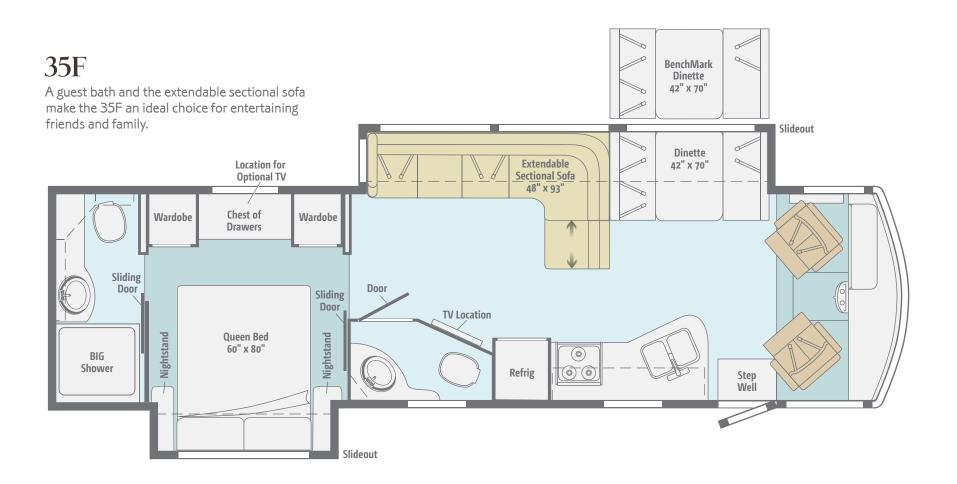
Dimensions shown are for sleeping space only and may vary due to styling differences. Dashed lines denote overhead storage areas. Floorplans and specifications are also available online at **Goltasca.com**.





Dimensions shown are for sleeping space only and may vary due to styling differences. Dashed lines denote overhead storage areas. Floorplans and specifications are also available online at **Goltasca.com**.





Choose from three fabric collections and two cabinet wood finishes, each with Satin Nickel hardware (one cabinet wood finish for the 26HE).

Medallion





Travertine Weathered Omnova Countertop (NA 26HE)



Alpine Passage Wilsonart Laminate Countertop (26HE)



Monroe Pecan Wall Board



Forest Cherry



Coffee-Glazed Vienna Maple (NA 26HE)

Fabrics and carpets may change without notice or obligation.



Choose from three fabric collections and two cabinet wood finishes, each with Satin Nickel hardware (one cabinet wood finish for the 26HE).

Brownstone





Laguna Pebble Omnova Countertop (NA 26HE)



Alpine Passage Wilsonart Laminate Countertop (26HE)



Driftwood Wall Board



Forest Cherry



Coffee-Glazed Vienna Maple (NA 26HE)

Fabrics and carpets may change without notice or obligation.





Choose from three fabric collections and two cabinet wood finishes, each with Satin Nickel hardware (one cabinet wood finish for the 26HE).

Silver Song





Mineral Geode Omnova Countertop (NA 26HE)



Alpine Passage Wilsonart Laminate Countertop (26HE)



Driftwood Wall Board



Forest Cherry



Coffee-Glazed Vienna Maple (NA 26HE)

Fabrics and carpets may change without notice or obligation.







Taupe Mist Metallic - 26HE only STANDARD GRAPHICS



Dark Cherry Metallic STANDARD GRAPHICS



Dark Titanium DELUXE GRAPHICS



Metallic Gold
DELUXE GRAPHICS





Vintage Red FULL-BODY PAINT



Driftwood **FULL-BODY PAINT**





Silver Birch FULL-BODY PAINT



Buckskin **FULL-BODY PAINT**



Weights & Measures	26HE	27N	30T	35B	35F
Length	26'11"	28'3"	30'11"	36'4"	35'3"
Exterior Height ¹	12'1"	12'2"	12'2"	12'6"	12'5"
Exterior Width ²	8'5.5"	8'5.5"	8'5.5"	8'5.5"	8'5.5"
Exterior Storage ³ (cu. ft.)	115	112	118	160	154
Awning Length	19'	19'	17'	13'	16'
Interior Height	6'8"	6'8"	6'8"	6'8"	6'8"
Interior Width	8'0.5"	8'0.5"	8'0.5"	8'0.5"	8'0.5"
Freshwater Capacity w/Heater ⁴ (gal.)	60	81	84	99	80
Holding Tank Capacity - Black/Gray ⁴ (gal.)	43/38	43/53	41/42	41/46 & 41/51*	41/51 & 21/NA**
LP Capacity ⁵ (gal.)	18	18	18	18	18
Fuel Capacity (gal.)	80	80	80	80	80
GCWR ⁶ (lbs.)	23,000	23,000	23,000	26,000	26,000
GVWR (lbs.)	16,000	18,000	18,000	22,000	22,000
GAWR - Front (lbs.)	6,500	7,000	7,000	8,000	8,000
GAWR - Rear (lbs.)	11,000	12,000	12,000	15,000	15,000
Wheelbase	158"	178"	190"	242"	228"
* 35B uses separate black and gray tanks for each bathroom **3	5F contains separate	black tanks for each baths	room		

CHASSIS

Ford® F53 Chassis

- 362-hp 6.8L Super Duty V10 SEFI Triton® engine
- TorqShift[™] 5-speed automatic transmission w/tow/haul
- 175-amp. alternator

Hydraulic brakes w/ABS

Trailer Hitch 6 5,000-lb. drawbar/500-lb. maximum vertical tongue weight

7-pin connector

Stainless steel wheel liners w/19.5" tires (26HE, 27N, 30T)

Stylized aluminum wheels w/22.5" tires (35B, 35F)

Automatic hydraulic leveling jacks



Cab Conveniences

Cab Seats adjustable armrests, lumbar support and multi-adjustable slide/recline/swivel

AM/FM stereo CD player

Rearview monitor system w/color camera, one-way audio and color LCD monitor

Chassis/house battery radio power switch

Power steering w/tilt wheel

Exterior power mirrors w/defrost

Cab wraparound curtain

Cruise control

12-volt powerpoints

Map light(s)

Sunvisors

C.B. wire prep (NA 26HE)

Optional Equipment

Sideview video camera system w/color monitor (requires rearview monitor system) (NA 26HE)

6-way power driver seat (NA 26HE)

Passenger seat w/footrest (NA 26HE)

Dual-speed defroster fans (NA 26HE)

AM/FM stereo w/CD/DVD player, input jack, remote and alarm clock (NA 26HE)

Dash workstation (NA 26HE)

Interior

32" LCD TV (26HE, 30T, 35F)

42" LCD TV (27N, 35B)

Amplified digital TV antenna system

Key-activated slideroom master lock switch

Satellite system ready (NA 26HE)

MCD American Duo® solar/blackout roller shades (Solo® blackout roller shades 26HE)

Mini blinds (kitchen)

OnePlace® systems center

Powered ventilator fan (lounge)

Powered ventilator roof vent w/shade (27N bedroom)

Powered roof vent (bath)

Tinted windows





Optional Equipment
42" LCD TV w/dining table/buffet (30T)
32" LCD TV (27N, 35B)

Tinted, dual-glazed thermo-insulated windows (NA 26HE)

Vinyl floorcovering (excludes cab, slideroom floor and bedroom) (30T)

Satellite dish antenna w/remote control extender (NA 26HE)

Interior Upgrade Package (NA 26HE) soft vinyl ceiling, kitchen backsplash, Dream Dinette™ dining table, range cover, 2 sink covers, raised-panel refrigerator inserts, throw pillow(s), flip-up countertop extension (30T, 35B, 35F)

Kitchen

Laminate countertops

2-door refrigerator/freezer

Microwave oven (26HE, 30T)

Microwave oven w/range fan (27N, 35B, 35F)

3-burner range/oven (26HE)

3-burner range top w/storage below (27N, 30T, 35B, 35F)

Vented range hood (26HE, 30T)

Optional Equipment

3-burner range w/oven (27N, 30T, 35B, 35F)

Microwave/convection oven (30T)

Microwave/convection oven w/range fan (27N, 35B, 35F)

4-door refrigerator/freezer w/icemaker (35B)

Bath

Laminate countertop Flexible showerhead Textured glass shower door Skylight

Bedroom

Foam mattress (26HE)

Innerspring mattress (27N, 30T, 35B, 35F)

Bedspread (26HE)

Bedspread, pillows and shams (27N, 30T, 35B, 35F)

Storage area below bed

Bunk beds w/foam mattresses, mattress covers and privacy curtains (35B)

Optional Equipment

2 DVD players w/8.5" LCD monitors and headphones (35B bunk beds)

22" LCD TV w/cable wall input (27N, 30T, 35F)

26" LCD TV w/cable wall input (35B)

Exterior

Premium high-gloss sidewall skin

Automatic entrance door steps

Mud flaps

Powered patio awning

Porch light

Lighted storage compartments

(in select compartments)

Ladder (NA 26HE)

Optional Equipment

Lower front protective mask (w/full-body paint only)

Entertainment Center AM/FM stereo, CD player, remote, AC duplex, DC receptacle, removable TV table, speakers and lockable compartment (30T)

Entertainment Center 32" LCD TV w/remote, AM/FM stereo w/DVD player w/remote, speakers (27N, 35B, 35F)

Heating & Cooling

14,800 BTU roof-mount air conditioner (26E, 27N, 30T)

Two high-efficiency roof-mount air conditioners w/energy management system (35B, 35F)

30,000 BTU, low-profile furnace (26HE, 27N, 30T)

40,000 BTU, low-profile furnace (35B, 35F)

Optional Equipment
A/C heat pump (27N, 30T)

Two high-efficiency A/C heat pumps (35B, 35F)

Electrical System

AC/DC load center, 45-amp. converter/charger (26HE, 27N, 30T)

AC/DC electrical distribution system, 45-amp. converter/charger (35B, 35F)

30-amp. power cord (26HE, 27N, 30T)

50-amp. power cord, shoreline/generator automatic changeover switch (35B, 35F)

PowerLine® Energy Management System (35B, 35F)

4,000-watt Cummins Onan® MicroQuiet™ gas generator (26HE, 27N, 30T)

5,500-watt Cummins Onan Marquis Gold™ gas generator (35B, 35F)

2 deep-cycle Group 24 batteries

Battery disconnect system (chassis and coach) (coach only 26HE)

Automatic dual battery charge control Auxiliary start circuit

Exterior TV jack and AC duplex receptacle

Optional Equipment

1,000-watt AC/DC inverter w/remote panel
(NA 26HE)

Plumbing System

Service Center colored labels, cable TV input, pressurized city water hookup w/diverter valve, drainage valves, portable satellite dish hookup, power cord, 10' sewer hose

Exterior wash station w/lighted pump switch (NA 26HE)

6-gallon LP water heater (26HE)

6-gallon 110V/LP water heater w/motoraid (27N, 30T, 35B, 35F)

Heated holding-tank compartment

Permanent-mount LP tank w/gauge

On-demand water pump

TrueLevel™ holding-tank monitoring system

Winterization Package water heater bypass valve and siphon tube

Gravity tank fill w/lockable door (NA 26HE)

Safety

Seat belts

Child seat tether anchor (forward facing dinette seat)

LP, smoke and carbon monoxide detectors 10 BC fire extinguisher Ground fault interrupter High-mount brake lamp

Warranty⁷

12-month/15,000-mile basic limited warranty⁸ 36-month/36,000-mile limited warranty on structure⁸

10-year limited parts and labor warranty on roof skin $\!^8$

- 1 The height of each model is measured to the top of the tallest standard feature and is based on the curb weight of a typically equipped unit. The actual height of your wehicle may vary by several inches depending on chassis or equipment variations. Please check with your dealer for further information.
- 2 Sunstar floorplans feature a wide-body design over 96." In making your purchase decision, you should be aware that some states restrict access on some or all state roads to 96" in body width. Before making your purchase decision, you should confirm the road usage laws in the states of interest to you.
- 3 The load capacity of your motor home is designated by weight, not by volume, so you cannot necessarily use all available space when loading your motor home.
- 4 Capacities are based on measurements prior to tank installation. Slight capacity variations can result due to installation applications.
- 5 Capacities shown are tank manufacturer's listed water capacity (W.C.). Actual filled LP capacity is 80% of listing due to overfilling prevention device on tank.
- 6 Actual towing capacity is dependent on your particular loading and towing circumstances which includes the GVWR, GAWR, and GCWR as well as adequate trailer brakes. Please refer to the Operator's Manual of your vehicle for further towing information.
- 7 See separate chassis warranty.
- 8 See your dealer for complete warranty information.

NA Not Available

Not all items available in combination. See dealer for details.

Winnebago Industries¹⁰⁰ continuing program of product improvement makes specifications, equipment, model availability, and prices subject to change without notice. Comparisons to other motor homes are based on the most recent information available at printing.

GOITASCA.COM HAS GONE MOBILE





Learn more about the 2013 Sunstar on your computer, smartphone or tablet. Visit **Goltasca.com/Sunstar** for the complete Sunstar experience.



We back our motor homes with best-in-class support both before and after the sale:

- 12-month/15,000-mile basic limited warranty
- 36-month/36,000-mile warranty on structure
- 10-year standard limited parts-and-labor roof skin warranty
- Complimentary 24-hour roadside assistance program





- TripSaver® Fast Track Parts guarantees that in-stock warranty parts ship directly to your dealer within 24 hours
- National dealer service network

JOIN THE CLUB, JOIN THE FUN

As an Itasca motor home owner, you are invited to join the WIT Club. It's a great way to take full advantage of your new coach and meet fun-loving WIT Club members from across the country who make motor home adventures a way of life.





Grand National Rally

Each year, thousands of Winnebago Industries motor home owners descend upon Forest City, Iowa, for the Grand National Rally. Rally goers connect with old friends and enjoy concerts, tours, activities and more in a weeklong celebration of the motor home lifestyle. Join us in July for a week you'll never forget.

Members enjoy:

- Caravans and rallies
- Newsletters
- Local and state group activities
- RV travel benefits

For more information, visit **WITclub.com**.

