# **View View Profile**

View



View


**View Profile** 

CLICK TO NAVIGATE

Overview	Lounge	Dining	Cab	SuperStructure	Interior Décor	Specifications	Warranty
Features	Galley	Bedroom   Bath	Exterior	Floorplans	Graphics & Paint	WIT Club	

Click on this icon throughout the brochure to link to more information on the web.





### **Sprinting Ahead**

Sprinter-based motor homes have taken the industry by storm and no manufacturer gets more out of the Mercedes-Benz® Sprinter chassis than Winnebago Industries® We were the first to embrace the platform and continue to innovate, bringing you the industry's most fuel-efficient models designed with style and loaded with amenities. The surprisingly spacious interiors of the View® and View Profile® are made possible by our SmartSpace™ design philosophy and innovative features such as the Comfort Sofa Sleeper® to maximize interior space and increase storage capacity. With two View floorplans and two View Profile floorplans, you'll be set to hit the road this year in comfort and style.

#### Why View | View Profile?

- Mercedes-Benz Sprinter chassis
- Energy-efficient LED lighting
- Ultraleather<sup>™</sup> swivel cab seats
- Fuel-efficient travel
- RV Radio<sup>®</sup>/rearview monitor system



**Recognized Quality** The RV Dealers Association bestows its annual Quality Circle Award based on dealer ratings to the manufacturers that provide exceptional products, service and support. Only one manufacturer has received this honor for sixteen consecutive years: Winnebago Industries.<sup>®</sup>

Coach stereo system with LCD TV

Flex Bed (24V) twin or queen bed

MCD American Solo<sup>®</sup> blackout roller

configuration

shades

SmartSpace design maximizes usability

#### Features



### **Best in Class**

See how Winnebago Industries takes motor home design and function to the next level, and why we've earned the right to be called the Most Recognized Name in Motor Homes.®



Click on this icon throughout the brochure to link to more information on the web.



Blinds Want privacy? Built-in Cab Window Blinds make it easy (available on View, standard on View Profile).



No Hassle Color-coded labels in the Exterior Service Center make hookups a snap.



Rest and Relax The Comfort Sofa Sleeper quickly converts from a sofa into a comfortable bed with self-inflating mattress that automatically maintains proper inflation (standard on 24M, 24G. 24V).






**Open Wide** Drawers open wide on *full-extension* drawer slides to maximize storage and easy access.



On the Mark The BenchMark® Full-Comfort Dinette offers premium innerspring seating that flips up to access hidden storage compartments. At night, it quickly converts into a cozy sleeping space (standard on 24J, 24M).



**Night and Day** The available smoothly retracting *MCD American* Duo Solar/Blackout Roller Shades let you control your light and privacy—no matter the time of day.



**Look Up** A large *Skylight* brightens the lounge and adds a sense of grandeur to the View Profile. It is surrounded by stylish curved cabinets.



Lounge





Custom furniture such as the BenchMark dinette in the View, the Comfort Sofa Sleeper (NA View 24J) or the available L-shaped sectional dinette in the View Profile provide the ideal place to relax, watch TV or listen to the coach stereo system. LED lighting comes standard, reducing energy consumption by up to 70%; great for extended dry camping. Available amenities include a powered skylight/roof vent and the interior upgrade package with MCD American Duo solar/ blackout roller shades.





**W** GoWinnebago.com

Galley





24J Galley with Sunset Cherry Cabinetry

You might be surprised by the versatility of the microwave/convection oven that allows you to bake and brown just like a conventional oven. You will find plenty of space for meal preparation with the flip-up countertop extension (24V) and you can add the wood sink covers as part of the interior upgrade package. A water filtration system is also available for on-demand fresh drinking water.

W GoWinnebago.com





Dining

The View comes standard with the BenchMark full-comfort dinette with innerspring cushions that flip up to access hidden storage compartments. In the View Profile, select the standard Comfort Sofa Sleeper with movable table or available L-shaped sectional dinette.





### Bedroom | Bath





For sleeping flexibility, nothing beats the Flex Bed kit in the 24V that quickly converts from two twin beds into a queen bed and back again. Select the 24G for a bedroom slideout and the comfort of a walk-around queen bed.





W GoWinnebago.com



Cab

Ultraleather cab seats turn to face the lounge, increasing your effective living space. While you drive, listen to CDs or MP3s through the touch screen RV Radio with easy to use controls that incorporates the rearview monitor for safe backing and maneuvering. Upgrade to Sirius® satellite radio for even more listening options.





WINNEBAGO

Exterior



Available exterior speakers let you listen to the coach stereo while you relax under the awning. You might be surprised by the amount of storage you will find, especially if you select the 24V with its large rear compartment.





#### SuperStructure



#### Fiberglass Roof

The crowned, one-piece fiberglass roof is backed by a 10-year parts-andlabor roof skin warranty.

#### Rubber Can't Cut It

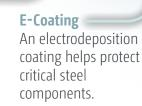
Rubber roofs used by competitors can streak and degrade over time.

#### **Interlocking Joints**

Specially engineered interlocking joints connect the floor, sidewalls and roof where competitors often rely on simple screws to bear the weight.

#### **Embedded Steel**

Metal substructures embedded into the sidewall provide solid attachment points to keep cabinets and appliances mounted securely in place.



#### Solid Framework

Aluminum extruded in our own facility to our exacting standards creates an extremely strong and solid structural framework. **Thermo-Panel® Sidewalls** By layering fiberglass and high-density block foam insulation with welded aluminum support structures, we create some of the industry's strongest, most durable and lightweight sidewalls.

#### **Laser-Cut Tubing**

Precision laser cutters create precise joints in structural steel that are stronger and require less welding.





Every coach—from our smallest Class C to our largest diesel pusher model—is built to Winnebago Industries'<sup>®</sup> legendary SuperStructure construction standards. It's a process developed and refined over more than 50 years of building some of the strongest, most durable coaches in the industry.

View

# Siew | View Profile

SuperStructure



**TESTING** Before rolling out of our factories, every coach undergoes an extensive 113-point inspection. Each coach also passes a high-pressure water test that simulates rain at a rate of 50-inches per hour to check for leaks. During the design process, computer simulations, our physical testing center and rigorous test track ensure each model is built to last. **DETAILS** At Winnebago Industries, we treat the features you can't see with the same care as the ones you can. Look in the access panels of some of our competitors' coaches and you'll see loose insulation and wires haphazardly strewn about. Winnebago Industries maintains a clean fit and finish throughout so your coach will last for the long haul.

### BUILT IN-HOUSE We extrude our own aluminum. We rotocast

our own plastic components. In fact, we manufacture most of our own parts so they are designed to fit the space, rather than fitting the space to an awkward off-the-shelf component size.



BUILT TO LAST

Visit BetterBuiltRVs.com to gain real insight into what goes into a Winnebago Industries motor home.

**TAKE A TOUR** We're proud of our processes, state-of-the-art facilities and the people who make Winnebago Industries number one. We invite you to visit our complex in Forest City, Iowa, for a first-hand look at the dedication and technology behind every motor home we build.





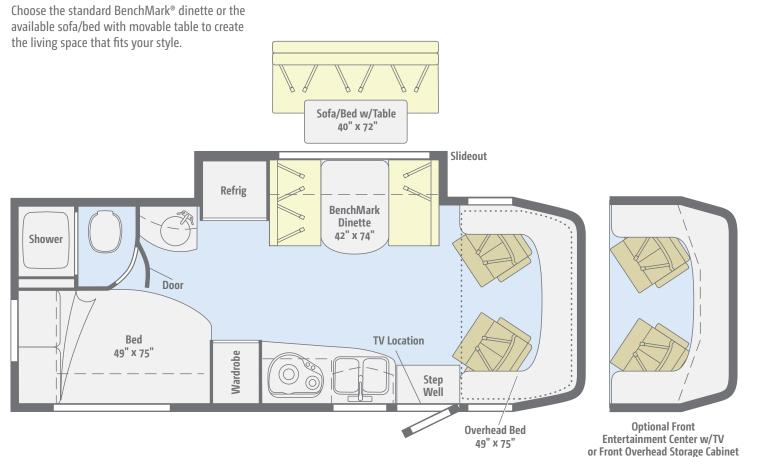




### Floorplans



### 24J View





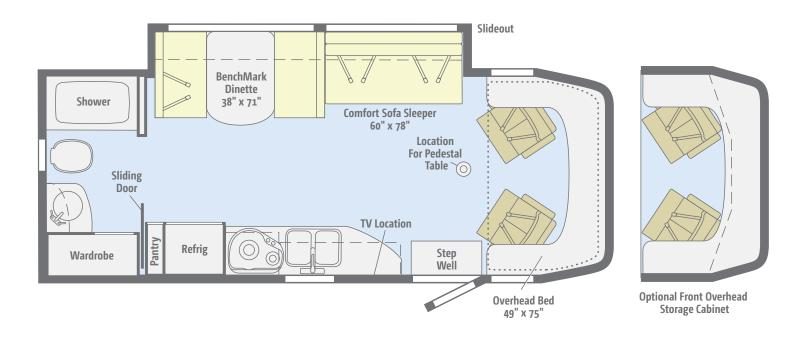
Dimensions shown are for sleeping space only and may vary due to styling differences. Dashed lines denote overhead storage areas. Floorplans and specifications are also available online at **GoWinnebago.com**.





### 24M View

A large slideout, Comfort Sofa Sleeper and swivel cab seats combine to create a welcoming living space with room for a user-friendly galley.





Dimensions shown are for sleeping space only and may vary due to styling differences. Dashed lines denote overhead storage areas. Floorplans and specifications are also available online at **GoWinnebago.com**.

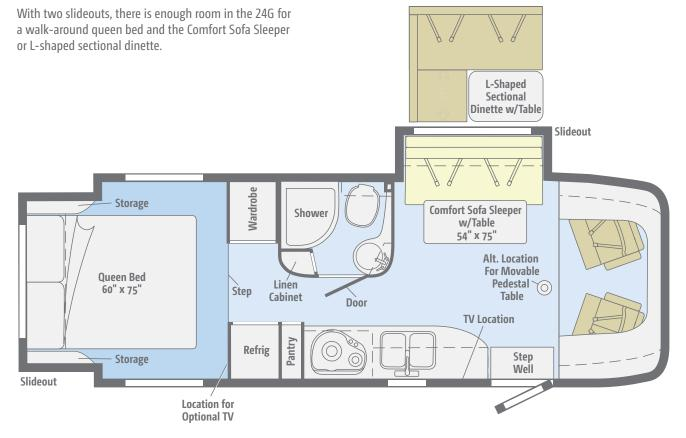


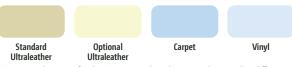
Floorplans

# **≋ View | View Profile**



### 24G View Profile





Dimensions shown are for sleeping space only and may vary due to styling differences. Dashed lines denote overhead storage areas. Floorplans and specifications are also available online at **GoWinnebago.com**.

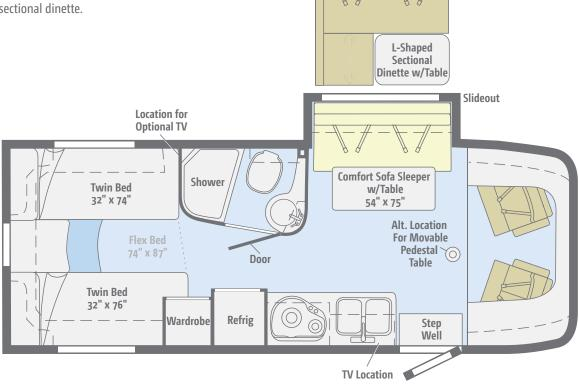


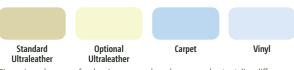
### Floorplans



### NEW 24V View Profile

The innovative Flex Bed provides custom sleeping accommodations on every trip. The living area offers your choice of the Comfort Sofa Sleeper or L-shaped sectional dinette.






Dimensions shown are for sleeping space only and may vary due to styling differences. Dashed lines denote overhead storage areas. Floorplans and specifications are also available online at **GoWinnebago.com**.





Choose from three fabric collections and three wood finishes with Satin Nickel hardware.

#### Satellite



Main

Cocoa Ultraleather

Accent

Bedspread

Vinyl

Carpet



Alpine Passage Wilsonart Laminate Countertop

Driftwood Wall Board





Choose from three fabric collections and three wood finishes with Satin Nickel hardware.

#### Pecan





Parchment Ultraleather

Accent

Carpet



Deepstar Agate Wilsonart Laminate Countertop

Birchwood Pecan Wall Board





Choose from three fabric collections and three wood finishes with Satin Nickel hardware.

#### Connect





Alpine Passage Wilsonart Laminate Countertop

Birchwood Pecan Wall Board





### Graphics & Paint



The View looks sharp in deluxe graphics or available full-body paint.



**Golden** DELUXE GRAPHICS



Light Titanium DELUXE GRAPHICS



Autumnwood FULL-BODY PAINT



Magnesium FULL-BODY PAINT



Smokey Caramel FULL-BODY PAINT



Hot Charcoal FULL-BODY PAINT



Graphics & Paint



The View Profile looks sharp in deluxe graphics or available full-body paint.



**Golden** DELUXE GRAPHICS



Light Titanium DELUXE GRAPHICS



#### Autumnwood FULL-BODY PAINT



Magnesium FULL-BODY PAINT



Smokey Caramel FULL-BODY PAINT



Hot Charcoal FULL-BODY PAINT

# Solution View Profile

Specifications



Weights & Measures	24J	24M	24G	24V
Length	24'6"	24'6"	25'5"	25'5"
Exterior Height <sup>1</sup>	11'3"	11'3"	11'3"	11'3"
Exterior Width	7'6"	7'6"	7'6"	7'6"
Exterior Storage <sup>2</sup> (cu. ft.)	43.1	37.4	43.0	43.0
Awning Length	15'	15'	16'	16'
Interior Height	6'8"	6'8"	6'8"	6'8"
Interior Width	7'3"	7'3"	7'3"	7'3"
Freshwater Capacity w/Heater <sup>3</sup> (gal.)	35	38	37	37
Holding Tank Capacity - Black/Gray <sup>3</sup> (gal.)	29/35	32/36	36/36	36/36
LP Capacity <sup>4</sup> (gal.)	13	13	13	13
Fuel Capacity (gal.)	26.4	26.4	26.4	26.4
GCWR <sup>5</sup> (lbs.)	15,250	15,250	15,250	15,250
GVWR (lbs.)	11,030	11,030	11,030	11,030
GAWR - Front (lbs.)	4,410	4,410	4,410	4,410
GAWR - Rear (lbs.)	7,720	7,720	7,720	7,720
Wheelbase	170"	170"	170"	170"

#### **Cab Conveniences**

**RV Radio<sup>®</sup>/Rearview Monitor System** 6.5" LCD touch screen color monitor, CD player, weather band, remote, iPod<sup>®</sup>/MP3 input, color rear camera w/one-way audio

**Cab Seats** armrest, adjustable lumbar support, headrest, recline, swivel and slide

Power door locks w/remote

Power windows

Power mirrors w/defrost and turn signals

**Cruise control** 

Chassis/house battery radio power switch

Power steering w/tilt and telescope wheel

Sunvisors

12-volt powerpoints

Pleated cab window blinds (24G, 24V)

OPTIONAL EQUIPMENT Pleated cab window blinds (24J, 24M) Dash appliqué package Sirius® Satellite Radio iPod interface connector

#### Interior

Front overhead bunk w/ladder and bunk privacy curtain  $(24J,\,24M)$ 

**Stereo System** AM/FM, alarm clock, CD/DVD player, input jack, 2 speakers and subwoofer

**22" LCD TV** (24J, 24V)

26" LCD TV (24G, 24M)

LED lights

Satellite system ready

Monitor panel

Amplified digital HDTV antenna

Key-activated slideroom master lock switch

Cab divider curtain (24J, 24M)

Insulated roof vent w/electric lift, ventilator fan and rain sensor

Powered roof vent (bath)

Skylight w/shade (24G, 24V)

#### Chassis

Mercedes-Benz<sup>®</sup> Sprinter Chassis Mercedes-Benz 3.0L 6-cylinder, 188-hp turbo-diesel engine

Adaptive ESP® technology

**5-speed automatic transmission** w/Tip Shift technology to allow manual shifting

4-wheel ABS

180-amp. alternator

**Trailer Hitch**<sup>5</sup> 5,000-lb. drawbar/500-lb. maximum vertical tongue weight w/7-pin connector

Stainless steel wheel liners

**OPTIONAL EQUIPMENT** Stylized aluminum wheels



### Specifications



#### MCD American Solo® blackout roller shades (lounge, dinette, bedroom)

Mini blinds (galley, bath) (24J, 24M, 24G)

#### **Tinted windows**

#### Soft vinyl ceiling

#### **OPTIONAL EQUIPMENT**

**Entertainment Center** 32" LCD TV w/remote and rope lighting (front overhead) (24J)

Interior Upgrade Package galley backsplash, removable cab carpet, refrigerator w/stainless steel facade insert (24J, 24M), sink covers, sofa throw pillow, MCD American Duo<sup>®</sup> solar/blackout roller shades

Powered skylight w/sliding screen and pleated shade

#### Galley

Laminate countertops

Microwave/convection oven

2-burner range top w/glass cover

Vented range hood w/light

Two-door Norcold<sup>®</sup> refrigerator/freezer (24J, 24M)

Single-door refrigerator w/removable freezer unit (24G, 24V)

**OPTIONAL EQUIPMENT** Water filtration system (cold water)

#### Bath

Shower curtain (24G) Retractable self-cleaning shower door (24J, 24M, 24V) Flexible showerhead Skylight Porcelain toilet

Water-pump switch

#### **Bedroom**

Foam mattress underbed storage, mattress cover, pillows, pillow shams (24J)

Memory foam mattress w/cover (24G)

Flex Bed System twin beds/queen bed w/foam mattresses pillows w/shams and access to storage below (24V)

**OPTIONAL EQUIPMENT 22" DC, LCD TV** (24G, 24V)

#### Exterior

Automatic entrance door step(s)

Ladder (24J, 24M, 24V)

Porch light

Step well light

Front and rear mud flaps

Premium high-gloss skin

Electric patio awning (full-body paint option includes metal wrap)

**OPTIONAL EQUIPMENT** Exterior speakers w/remote control extender

#### **Heating & Cooling System**

13,500 BTU roof-mounted high-efficiency air conditioner

20,000 BTU furnace

OPTIONAL EQUIPMENT A/C heat pump

14,800 BTU roof-mounted high-efficiency air conditioner w/heat pump

#### **Electrical System**

Service Center light, cable TV input, 30-amp. power cord, portable satellite dish hookup, QuickPort® (24G, 24M, 24V) service connection hatch

Auxiliary start circuit

Exterior AC duplex and antenna jack

Battery disconnect system (coach) Automatic dual-battery charge control LP generator prep kit AC/DC load center, 45-amp. converter/charger Two deep-cycle, Group 24 RV batteries

OPTIONAL EQUIPMENT 3,200-watt Cummins Onan® diesel generator 3,600-watt Cummins Onan MicroQuiet™ LP generator Diesel generator prep kit 1,000-watt DC/AC inverter

### **Plumbing System**

**Service Center** color-coded labels, pressurized city water hookup/tank diverter valve, drainage valves, exterior wash station w/lighted pump switch

10' sewer hose

TrueLevel<sup>™</sup> holding-tank monitoring system

6-gallon 110 V/LP water heater w/EMS

LP Tank w/remote fill w/power switches

Winterization Package water heater bypass valve and siphon tube

**On-demand water pump** 

Lockable water tank fill

**OPTIONAL EQUIPMENT** Heated drainage system

### Safety

Dual airbags Seat belts LP, smoke and carbon monoxide detectors 10 BC fire extinguisher Ground fault interrupter Child seat tether anchor (24J, 24M)

High-mount brake lamps

Daytime running lamps

#### **Warranty**<sup>6</sup>

12-month/15,000-mile basic warranty<sup>7</sup>

36-month/36,000-mile limited warranty on structure<sup>7</sup>

#### 10-year limited parts-and-labor warranty on roof skin<sup>7</sup>

- 1 The height of each model is measured to the top of the tallest standard feature and is based on the curb weight of a typically equipped unit. The actual height of your vehicle may vary by several inches depending on chassis or equipment variations. Please contact your dealer for further information.
- 2 The load capacity of your motorhome is designated by weight, not by volume, so you cannot necessarily use all available space when loading your motor home.
- 3 Capacities are based on measurements prior to tank installation. Slight capacity variations can result due to installation applications.
- 4 Capacities shown are tank manufacturer's listed water capacity (W.C.). Actual filled LP capacity is 80% of listing due to overfilling prevention device on tank.
- 5 Actual towing capacity is dependent on your particular loading and towing circumstances which includes the GVWR, GAWR, and GCWR, as well as adequate trailer brakes. Please refer to the Operator's Manual of your vehicle for further towing information.
- 6 See separate chassis warranty.

7 See your dealer for complete warranty information. NA Not Available

Not all items available in combination. See dealer for details.

Winnebago Industries'® continuing program of product improvement makes specifications, equipment, model availability, and prices subject to change without notice. Comparisons to other motorhomes are based on the most recent information available at printing.

### **GoWinnebago.com Has Gone Mobile.**



#### Learn more about the 2013 View and View Profile on your computer, smartphone or tablet. Visit **GoWinnebago.com/View** for the complete View experience.





### We back our motor homes with best-in-class support both before *and* after the sale:

- 12-month/15,000-mile basic limited warranty
- 36-month/36,000-mile warranty on structure
- 10-year standard limited parts-and-labor roof skin warranty
- Complimentary 24-hour roadside assistance program





- TripSaver<sup>®</sup> Fast Track Parts guarantees that in-stock warranty parts ship directly to your dealer within 24 hours
- National dealer service network

### Join the Club, Join the Fun

As a Winnebago motor home owner, you are invited to join the WIT Club. It's a great way to take full advantage of your new coach and meet fun-loving WIT Club members from across the country who make motor home adventures a way of life.





#### **Grand National Rally**

Each year, thousands of Winnebago Industries motor home owners descend upon Forest City, Iowa, for the Grand National Rally. Rally goers connect with old friends and enjoy concerts, tours, activities and more in a weeklong celebration of the motor home lifestyle. Join us this July for a week you'll never forget.

#### **Members enjoy:**

- Caravans and rallies
- Newsletters
- Local and state group activities
- RV travel benefits

See more on **WITclub.com** 



©2012 Winnebago Industries, Inc. Printed in USA