

WWW.KEYSTONE-PASSPORT.COM







# MORE CAMPING FOR LESS

Welcome to Passport Ultra Lite by Keystone. Developed by the industry leader in travel trailers and fifth wheels, Keystone set out to develop a true, full line, ultra lite product that brings best in class features and value to the market. Once again, **Keystone delivers with the Passport Ultra Lite!** 

With customer demand for lightweight fuel efficient travel trailers at an all time high, the Passport from Keystone is sure to be the pick of families who want to maximize fuel efficiency, but still maintain all the conveniences of a well appointed, feature packed RV. Passport identified the four most important priorities for our customers: floor plan, weight, eye appeal and price; then designed the Passport to be the perfect combination of all four. Creative engineering has enabled Passport to include high-end amenities without adding pointless weight. Its sleek aerodynamic front-end design and enclosed underbelly reduces wind resistance and increases fuel efficiency. In addition, the "Load Equalization", spread-axle system assists in lowering hitch weight and makes towing easier. The Passport family can be easily towed with a half-ton pickup or SUV and the Passport Express can be towed by some smaller SUVs or crossovers.

Sure, towability led you to the Passport, but when you need a travel trailer for those fun weekends or the extended cross country excursion you realize Passport has a full array of features and conveniences built into every model! You know you have arrived at the pinnacle of lite weights when you roll in with a Passport.

# GO ANYWHERE.



Ultra Lite



Express Super Lite



Grand Touring

The classic that started it all, the Passport Ultra Lite. When you need a Travel Trailer that has everything (except the weight), the Passport Ultra Lite is your blue ribbon winner. From the ground up the Passport Ultra Lite is the lite weight and easy to tow travel trailer that makes camping fun.

What looks small but packs a big punch when it comes to living space? The Passport Express Super Lite! Whether it's the feel of sleeping in the open air with our expandable models or the need for a trailer that can be towed by most small SUV's, the Passport Express Super Lite is the Passport way of making camping easy.





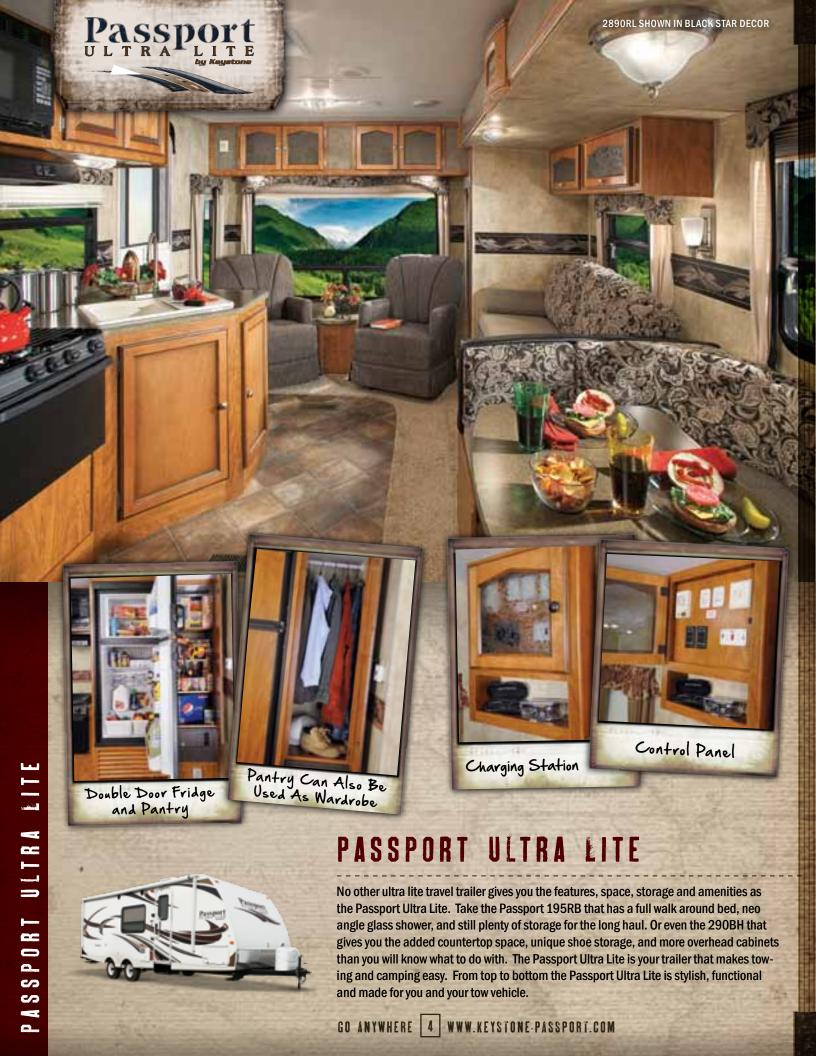
PAGE 4

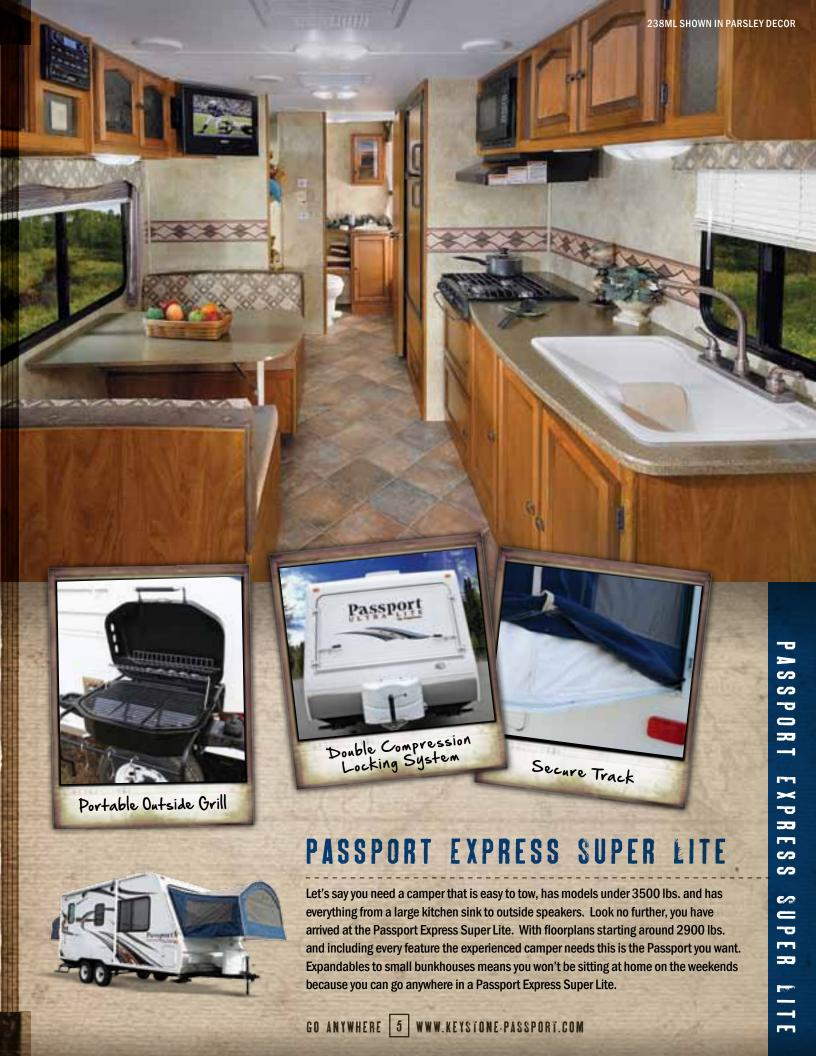


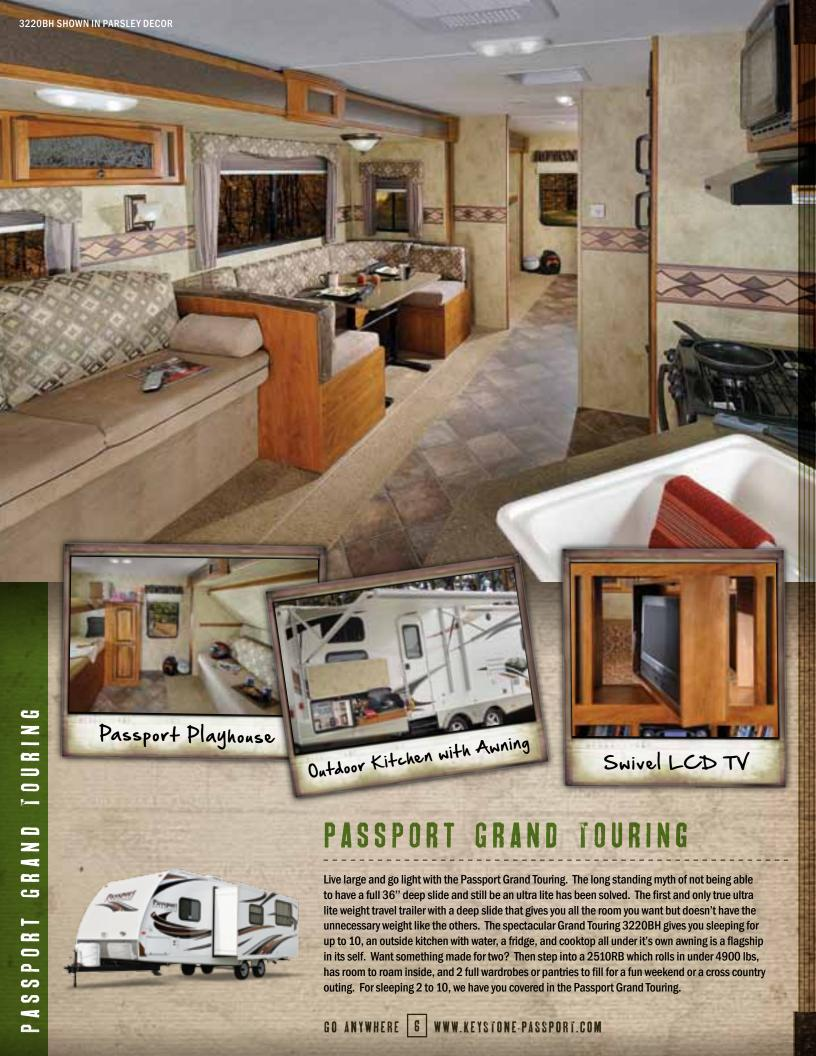
PAGE 5



PAGE 6







## STANDARDS 2 OPTIONS

& UPITUND	ILTR	XPR	II TR
OHAGAIA	Ŧ	Ï	Ē
CHASSIS			
Engineered specifically for each floor plan	•	•	•
Tube style bumper w/ sewer hose storage	•	1	•
Fully welded outriggers	•	•	•
100% "E" coated Paco frame	•	•	•
Cambered for added structural support	•	•	•
Extra support cross members	•	•	•
Electric slide out system	•	•	•
Enclosed and heated underbelly (N/A 195RB)	•	В	•
CONSTRUCTION			
Welded aluminum framed sidewalls	•	•	•
Laminated gel-coated filon exterior walls	•	•	•
High density bead foam insulation in sidewalls (R-7 insulation)	•	•	•
Laminated aluminum framed floor 2" thick	•	•	•
One piece breathable Darco protective wrap	•	•	•
R-11 floor insulation	•	•	•
Stamped galvanized 5" thick crowned rafters	•	•	•
One piece seamless Rubber roof	•	•	•
R-11 ceiling insulation	•	•	•
EXTERIOR FEATURES			
Insulated lockable radius baggage doors with hold back	s	•	•
Insulated radius entrance door with screen door	•	•	•
Double entry steps at main door	•	•	
Triple entry steps at main door		2	•
Heavy duty front mechanical jack	•	•	•
4 scissor style stabilizer jacks	•	•	•
2-20lb. Propane bottles with flip top cover	•	•	•
Dual battery rack over A-frame	•	•	•
Rain gutters with extended downspouts	•	•	•
Electric adjustable awning	•	5	•
Lighted exterior pass thru storage compartment	•	•	•
Portable outside grill (N/A 238ML and 3220BH)	•	•	•
Patio entrance light	•	•	•
Exterior shower w/ hot & cold	•	•	•
Fold away exterior grab handle (main door)	•		•
Front diamond plate	•	•	•
Load Equalization (spread axle design)	•	Е	•
EZ lube axles	•	•	•
Exterior speakers	•	•	•
Exterior light at dump valves	•	•	•
Aluminum Wheels (OPTIONAL)	•	P	Ľ
INTERIOR FEATURES			

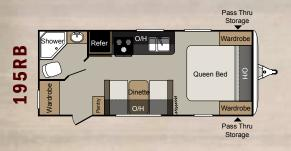
Residential style furniture with high grade fabric Convenience center with slide, lights, awning, water system controls, and 110V receptacle

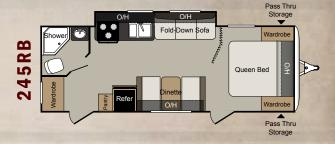
13.5 BTU ducted A/C Forced air furnace

**Ducted in floor heating** 

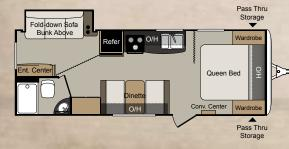


		쫎	
INTERIOR FEATURES CONT.			
6 gallon gas/electric DSI water heater Water system winterization ready	•	•	
Residential durable Beauflor® linoleum	•	•	
Digital TV system	•		•
12 volt DVD/CD/AM/FM stereo with aux input & quality	•	•	_
sound speakers	•	•	•
LCD flat screen HD TV		_	_
2 tone wood accents	•		•
Residential light fixtures in slide room	•		
King u-shaped dinette			
	-	-	_
KITCHEN			
Extra large double door refrigerator	•	•	•
Oversized 60/40 residential sink	•	•	•
Metal high-rise faucet	•	•	•
Microwave with carousel	•	•	•
3-burner high output range	•	•	•
Range hood	•	•	•
Residential hardwood cabinet doors	•	•	•
Coordinated wall paper border	•	•	•
Gas Oven	•		•
DATUDOOM			
BATHROOM			
Solid wood custom built medicine cabinet with mirror	•	•	•
Tub surround with built-in shelves	•	•	•
Radius shower curtain	•	•	•
Pedestal foot flush toilet	•	•	•
Skylight over tub (most floorplans)	•		•
12 volt power exhaust fan	•	•	•
BEDROOM MAIN			
60"x80" Queen Size Mattress			•
Quilted bedspread		•	•
Oversized wardrobes			•
Nighttime reading lights		•	•
SAFETY PACKAGE			
4 wheel electric brakes	•	•	•
Break-away switch	•	•	•
Heavy duty safety chains with clasp	•	•	•
Tinted safety glass windows	•	•	•
Multiple emergency egress windows	•	•	•
GFI receipts	•	•	•
Carbon monoxide detector	•	•	•
Smoke alarm	•	•	•
Fire extinguisher	•	•	•
Propane gas leak detector	•	•	•
Dead-bolt lock on entrance doors	•	•	•
Manual override on slide system	•	•	•
Spare tire kit	•	•	•

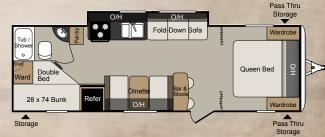




252BH



280BH



	Floorplan	Shipping Weight	Carrying Capacity	Hitch	Length	Height	Fresh Water	Waste Water	Gray Water	LPG	AWNING
Ш	195RB	3739	2191	295	24'5"	10' 1"	30	30	30	40	15'
ULTRA LITE	245RB	4439	1961	445	27' 9"	10' 2"	30	30	30	40	19'
	252BH	4268	2172	440	27" 10"	10' 2"	30	30	30	40	19'
	280BH	4659	1796	455	31'2"	10' 2"	30	30	30	¦ 40	19'
	160EXP	3140	660	365	17' 5"	10' 1"	30	30	30	40	10'
SSL	190EXP	3500	1700	385	20' 7"	10' 1"	30	30	30	40	12'
EXPRESS	199ML	3541	1659	335	21'9"	10' 1"	30	30	30	40	10'
	235EXP	4144	1856	335	21'9"	10'2"	30	30	30	40	10'
	238ML	3707	1693	495	24' 11"	10'2"	30	30	30	40	15'
	2510RB	4839	2161	495	28' 10"	10'7"	30	30	30	40	19'
<u>ح</u>	2650BH	4893	2307	590	28' 10"	10' 7"	30	30	30	40	19'
	2890RL	5385	1815	585	32'9"	10'9"	30	30	60	40	19'
GRAND TOURING	2910BH	5354	1846	725	32' 10"	10'9"	30	30	30	40	19'
	3050BH	5587	1813	605	32'8"	10'9"	30	30	60	40	15'
I ₹	3100RK	5575	1825	625	33'9"	10'9"	30	30	60	40	19'
흉	3180RE	5915	1585	750	34' 11"	10'9"	30	30	30	40	15'
	3220BH	6109	1391	600	35' 5"	10' 9"	30	30	30	40	15' & 10'
ш	2100RBWE	4310	2190	530	24' 10"	10' 7"	46	30	30	40	15'
WE	2480RKWE	4809	2191	520	28' 6"	10' 7"	46	30	60	40	19'



#### ONLINE SNAPSHOTS ARE AVAILABLE!


Want to know more about these floorplans? Go to www.keystone-passport.com, click on the floorplans page and look for the camera symbol to see interior snapshots.

## SPECIFICALLY BUILT FOR THE WEST COAST















**Parsley** 

Tuscany

**Black Star** 





### GO ANYWHERE I WWW.KEYSTONE-PASSPORT.COM

YOUR LOCAL DEALER IS:

Product information is as accurate as possible at the date of publication of this brochure. Features, floor plans, and specifications are subject to change without notice. Please also consult Keystone's web site at keystonerv.com for more current product information and specifications. Tow Vehicle Disclaimer. CAUTION: Owners of Keystone recreational vehicles are solely responsible for the selection and proper use of tow vehicles. All customers should consult with a motor vehicle manufacturer or their dealer concerning the purchase and use of suitable tow vehicles for Keystone products. Keystone disclaims any liability or damages suffered as a result of the selection, operation, use or misuse of a tow vehicle. KEYSTONE'S LIMITED WARRANTY DOES NOT COVER DAMAGE TO THE RECREATIONAL VEHICLE OR THE TOW VEHICLE AS A RESULT OF THE SELECTION, OPERATION, USE OR MISUSE OF THE TOW VEHICLE. 3/2012





2642 Hackberry Drive | PO Box 2000 Goshen, IN 46527-2000 (574) 535-2100



