

THANK YOU NORTH AMERICA. ONCE AGAIN, YOU HAVE MADE **RAPTOR THE BEST-SELLING TOYHAULER 8 YEARS RUNNING.**



5 C

Thank You! Once again you have made Raptor the best selling Toy Hauler in North America 8 years running!

Forget what you know about "toy haulers". The new Raptor is not just for those who haul quads, dirt bikes and motorcycles. Smart design and floorplan innovation enable Raptor to excel at delivering multi-zone living, sophistication and your own personal style. Whether you are a growing family, hobbyist, craftsman, outdoor enthusiast, or full timer there is a Raptor floorplan that will enhance your lifestyle.









FIFTH WHEELS

King-Size Toyhaulers

For those who want everything a toyhauler can offer, our Full Feature Raptors are rugged enough to get you where you want to go but offer all the luxurious amenities like king beds, Corian countertops, and 40" TV's on the inside to make you not want to leave.



SE FIFTH WHEELS

Lighter Weight Toyhaulers

Raptor's SE line up has all of the features that make a Raptor a Raptor, and are lighter weight and value priced. Raptor SE gives you all of the bang for less of the buck. Essentials such as 7,000 axels, 8' Ramp Doors, and sunken showers are standard in every SE fifth wheel.



TRAVEL TRAILERS

Big Things in Small Packages

The all new Travel Trailer line up from Raptor gives you everything you need in a toy hauler in a lightweight low cost package. Measuring the same 102" wide as the fifth wheel Raptors, and featuring 1/2 ton towability gives these travel trailers the best of both worlds.



...... Pages 17-20

WWW.KEYSTONERV-RAPTOR.COM 3







THE PERFECT PLACE TO WIND DOWN AFTER A LONG DAY OF ADVENTURE

WHEELS

FIFTH

RAPTOR



EVERYTHING YOU'LL NEED IN THE GARAGE AREA. A 12' GARAGE WITH A TWIN LOFT ABOVE AND HALF BATH.

PLAY AS HARD AS YOU CAN AND RELAX AS MUCH AS YOU WANT... THE REDESIGNED 395 CAN HANDLE IT ALL. FROM THE MOUNTAINS TO THE RACE TRACK AND EVERYWHERE IN BETWEEN. WHETHER IT BE FAMILY OR FRIENDS, THE 395 PROVIDES PLENTY OF ROOM FOR EVERYONE.

FIFTH WHEEL INTERIOR

1000

RAPTOR

FIFTH

WHEELS

395LEV FIFTH WHEEL SHOWN IN ECLIPSE DECOR



CANT WAIT TO HIT THE TRAILS, Dominate the desert or just hang out in the back country. Raptor is ready for your kind of action. Its time to go!

FIFTH WHEEL INTERIOR

SONY

(14)

LIKE RAPTOR. SONY IS A LEADER IN THEIR FIELD. THAT IS WHY RAPTOR ONLY USES SONY COMPONENTS IN THE ENTERTAINMENT SYSTEM. QUALITY AND VALUE FROM SONY, ONLY IN A RAPTOR.

310TS FIFTH WHEEL SHOWN IN COGNAC DECOR

RAPTOR FIFTH WHEELS



NOW FEATURED ON THESE 7 FLOORPLANS! 310TS, 332TS, 365LEV, 381LEV, 384LEV, 410LEV AND 4014LEV

"LED LIGHTS GIVE YOU A SOFT GLOW FOR NIGHT TIME NAVIGATION.

日田

WHEELS

RAPTOR FIFTH



(7)

RAPTOR'S ALL NEW KING BED SUITE IS A FIRST IN THE TOY HAULER SEGMENT. WITH A WALK AROUND KING BED. DUAL NIGHT STANDS, LED ACCENT LIGHTING, 32" TV, AND AN ACCENT MIRROR, YOU WILL NEVER WANT TO LEAVE THE COMFORT OF YOUR KING BED SUITE! RAPTOR OFFERS THIS IN NOT JUST ONE OR TWO FLOOR PLANS, BUT SEVEN! ANOTHER TOY HAULER EXCLUSIVE BROUGHT TO YOU BY RAPTOR.

KING BED SUITE

RAPTOR FIFTH WHEELS





12 CU. FT. REFRIGERATOR



ONE TOUCH REMOTE CONTROL

INTERIOR FEATURES



LARGE 40" HDTV



PULL OUT SPRAYER IN KITCHEN



SOLID SURFACE SINK AND STOVE COVERS

62.64.1



FRAME INTEGRATED WORRY-FREE D-RINGS KEEP YOUR TOYS FROM SLIDING AROUND IN THE GARAGE DOVETAIL STORAGE IN THE GARAGE IS A MUST-HAVE FOR TOOLS AND SAFETY EQUIPMENT

GARAGE FEATURES

8' RAMP DOOR MAKES IT EASY TO LOAD AND UNLOAD YOUR TOYS

ELECTRIC BUNK BEDS CREATE THE ULTIMATE BUNKHOUSE TURN YOUR GARAGE INTO AN OUTDOOR OASIS WITH THE REAR PATIO SYSTEM (OPTIONAL) RAPTOR FIFTH WHEELS







1 8' Light weight, rear gate 3,000 lb. capacity w/ spring assist

(13)

(14)

(15)

(16)

(17)

(18)

(19)

(20)

21

(22)

(23)

(24)

25

(26)

15,000 BTU A/C with heat strip

Wired and braced for a 2nd A/C

Rolled fiberglass insulation

5" wood trusses 16" on center

Aluminum wrapped A/C duct

Aluminum radius roof transition molding

High density solid block insulation foam

5/8" Dyna Span seamless floor decking

2" welded aluminum wall studs

3" welded aluminum floor

10" or 12" I-Beam chassis

3/8" roof decking

Vented attic

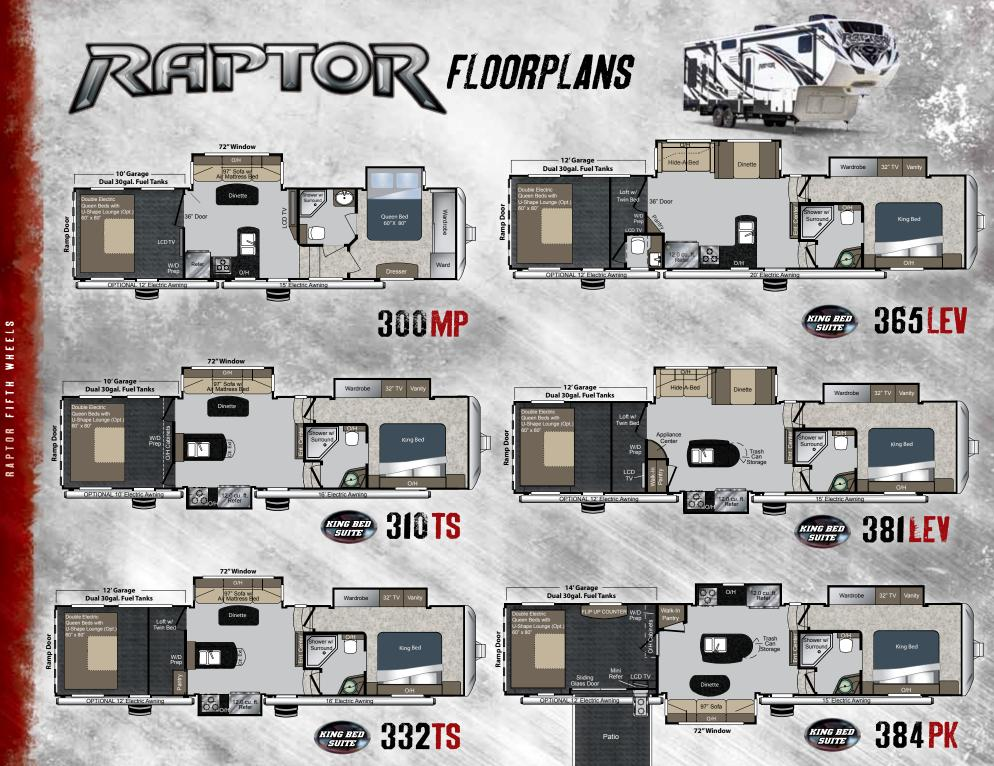
Electric patio awning

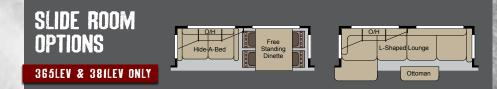
- 2 LED brake lights
- 3 Electric rear stabilizer jacks
- 4 Ram air ventilation
- 5 In-floor storage bin
- 6 1" garage floor decking
- 7 Integrated d-rings
- 8 16" E-rated radial tires
- 9 Aluminum wheels
- **10** Drum brakes all wheels
- (11) 7,000 lb. axles
- (12) One-piece EDPM rubber roof w/12 year warranty

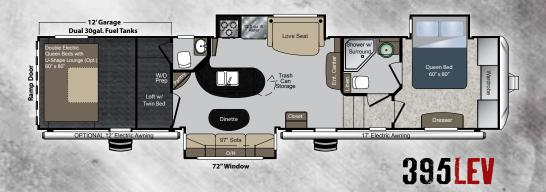
- 27) Fluted polypropylene enclosed and insulated underbelly
 - 28 Double layer luan w/ staggered seams
 - 29 Fully laminated sidewalls
 - **30** Security light
 - 31 High-gloss exterior
 - **32** On board generator (optional)
 - 33 Optional 6-Point Level Up by Lippert
 - **34** Front cap designed for improved turning radius
 - 35 Hitch vision
 - Extreme temperature package with astro-foil.
 R Values: ceiling = R38, floor = R31, sidewalls = R9.
 - **37** Drop frame construction (select models)
 - **38** Equa-Flex suspension system

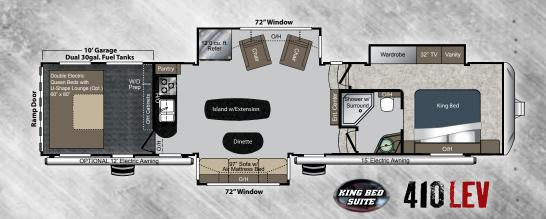
- **39** Exterior folding ladder
- (40) Toy Lock system a fifteen foot braided retractable cable allowing for peace of mind while you're away from your prized possessions
- (41) Convenience Docking Center hot / cold shower, black tank flush, winterization by-pass, fresh water fill, cable/satellite connections, and battery quick disconnect
- **42** Dual 30 gallon fuel station (select models)
- **(43)** L-Shaped lounge with ottoman storage
- (44) Keyless entry system
- 45 LED lights in front cap
- 46 1" thick slam latch baggage doors
- 47 Single pieces crossmember

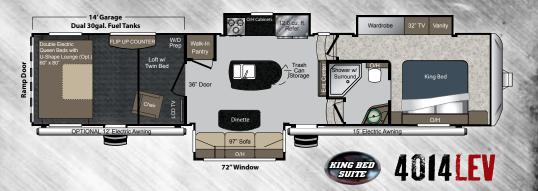














INDUSTRY EXCLUSIVE OUTSIDE CAMP KITCHEN



ONE TOUCH 6-POINT LEVEL-UP SYSTEM



RAPTOR GARAGES DOUBLE AS SPACIOUS EXTENDED LIVING AREA

STANDARDS & OPTIONS

FIFTH WHEELS THE MOST FULLY EQUIPPED TOYHAULER ON THE MARKET

INTERIOR

- 12 cu. ft. Refrigerator (8 cu. ft. 300MP)
- 12-Gal. Gas/Electric DSI Water Heater
- 30" Residential Microwave
- 3 Burner Range w/ 22-inch Oven
- Corian Range Cover and Sink Cover
- Upgraded Residential Pull-Out Kitchen Faucet
- Solid Surface Counter Tops
- Large 60/40 Kitchen Sink
- Bar Stools (2)(Select models)
- Hardwood Cabinetry w/ Maple Raised
 Panel Doors
- 100# Full Extension Ball Bearing Drawer Guides
- Light Feature with LED Accent Lighting and Pendant Lights
- Wooden Crown Molding
- Night Shades
- Air Mattress Sofa Bed (Queen)
- Side Aisle Master Bath
- Power Vent In The Master Bathroom
- Porcelain Foot Flush Toilet
- Shower Surround
- Skylight in Shower

- Towel Hooks in Bath
- Wooden Residential Interior Door w/ Glass Insert
- Cable / Sat. Prep
- Cargo Carpet
- TV Antenna w/ Booster and Bedroom TV Hook-up
- Raptor Control Panel w/ Fuel Gauge
- Wired & Framed for Second A/C in Bedroom
- Automatic Transfer Switch with Generator Prep
- Battery Quick Disconnect
- 50 Amp Service
- 15,000 BTU Air Conditioner with Heat Strip
- 110-Gallon Fresh Water Tank
 Washer Dryer Prep (select models)
- Ducted A/C Into Garage
- Ducted Heat Into Garage (Select models)

EXTERIOR

High Gloss Exterior Sidewalls

Radius Roof w/ One-Piece Rubber

Walk-on Roof (EPDM) and A 12

- Year Warranty
- Convenience Center (All System Hook-Ups Located In One Area)
- On Board Fuel Station (30 Gallon Capacity) 2nd 30 Gallon Tank
- Exterior Cable / Sat Hook-up
- Rear Spotlights
 3 Large Outdoor Activity Lights
- One Touch Electric Awning
- Easy Glide Radius Steps
- Large Fold-Away Entry Assist Handle
- Outside Shower / Hot and Cold w/ 25' Coil Hose
- Large Tinted Safety Glass Windows w/ 80% Tint
- Huge Drop Frame Pass-Through Storage
- 1" Slam Latch Baggage Doors
- Exterior Folding Ladder
 Rain Gutters with Extended
- Drip Spouts
- Ram Air Ventilation System In Garage
 Toy Lock (Keep Your Toys Safe While
- You Sleep)
- New Upgraded Graphics Package
 Fiberglass Front Cap W/ Max Turn Technology

- Black Tank Flush
 Spare Tire
- Hydrualic Front Jacks and
- Power Rear Jacks • Equaflex Suspension
- 7.000 lbs. Ultra Lube Axles
- Premium 8 Lug 16-inch "E" Rated
 Padial Times
- Radial Tires Heated And Enclosed Underbelly
- Double Welded Aluminum Construction
- Hydraulic Slide Rooms (select models)
- Figure and side Rooms (select models)
 5" Pre-Engineered Roof Truss Rafters

INDUSTRY EXCLUSIVE STEREO SYSTEM

- 40" LCD HDTV
- Sony[®] Exterior Marine Speakers(2)
- Sony[®] Interior Speakers(4)
- Sony[®] Garage Speakers(2)
- Sony[®] 10-inch Sub Woofer
- Sony[®] AM/FM/DVD/CD/MP3 Player
- Sony[®] 500 Watt Amplifier

OPTIONS

- 2nd A/C (Low Profile 13.5K BTU
- Euro Style Chair
- Double Electric Beds w/Dual Opposing Rollover Sofas. (only w/Patio Option)
- Rear Door Screen Wall
- Free Standing Dinette with Four Chairs (Available in Select models)
- Onan 5,500 Watt Gas Generator
- Dual Pane Windows
- Rear Patio System w/ Side Rails and Awning
- 131" L-Shaped Couch with Ottoman (365, 381)
- Full Body Paint (Orange, Red, Blue, Pearl)
- Outside Camp Kitchen
- Level-Up Hydraulic 6-Point Leveling System
 - SAFETY OPTIONS
- Carbon Monoxide Detector
- Smoke Detector
- LP Gas Detector
- Fire Extinguisher

SPECIFICATIONS & DECOR OPTIONS

FIFTH WHEELS	300MP	310TS	332TS	365LEV	381LEV	384PK	395LEV	410LEV	4014LEV
SHIPPING WEIGHT	12500	13105	TBD	14455	14365	14860	15020	14925	14560
CARRYING CAPACITY	4000	3395	TBD	3545	3635	3140	2980	3075	3440
HITCH WEIGHT	2860	3000	TBD	3650	3545	3620	3875	3690	3670
EXTERIOR LENGTH	35' 6"	36' 6"	37' 7"	40' 6"	40' 1"	41' 7"	42' 5"	41' 7"	41' 7"
EXT. HEIGHT - A/C TOP	13' 2"	13' 2"	13' 2"	13' 6"	13' 6"	13' 6"	13' 6"	13' 6"	13' 6"
FRESH WATER (GAL.)	110	92	92	110	96	110	110	110	110
WASTE WATER (GAL.)	39	39	39	78	39	39	69	39	39
GRAY WATER (GAL.)	78	78	78	78	76	76	69	69	78
LPG	60	60	60	60	60	60	60	60	60
AWNING	15' & 10'	15' & 10'	16' & 12	20' & 12'	15' & 12'	15' & 12'	15' & 12'	15' & 12'	15' & 12'



* Weights reflect a fully equipped coach. See disclaimer on back cover.

ŝ







12' Garage _____ Single 30gal. Fuel Tank Night Stand Loft w/ Twin Bed Queen Bed 60" x 80" am 367**SE**



360 So B So

6)



18

WHEELS

FIFTH

ы S

RAPTOR

RAPTORS SE LINE UP HAS ALL OF THE FEATURES THAT MAKE A RAPTOR A RAPTOR, AND ARE LIGHTER WEIGHT AND VALUE PRICED. RAPTOR SE GIVES YOU ALL OF THE BANG FOR LESS OF THE BUCK. ESSENTIALS SUCH AS 7,000 AXELS, 8 FOOT RAMP DOORS, AND SUNKEN SHOWERS ARE STANDARD IN EVERY SE FIFTH WHEEL.

SE FIFTH WHEELS

1

RAPTOR

SE FIFTH WHEELS

377SE SHOWN IN ECLIPSE DECOR

ा मरियम



HALF BATH IN 377SE GARAGE

SPACIOUS BEDROOMS



SE FIFTH WHEELS ALL THE BANG WITHOUT THE BUCK

INTERIOR

- Raptor SE Interior
- 8 Cu. Ft. Refrigerator
- 6-Gal. Gas/Electric DSI Water Heater w/ Quick Recovery
- Residential Microwave
- 3 Burner Range w/ 22-inch Oven
- Large 60/40 Kitchen Sink
- High Rise Faucet

EELS

HM

H L J

Ш

ы S

P T O R

-

-

- Laminate Counter Tops
- Maple Hardwood Cabinetry w/
- 100# Full Extension Ball Bearing Drawer Guides
- Night Shades
- Queen Air Mattress (select models)
- Power Vent In the Master Bathroom
- Porcelain Foot Flush Toilet
- Shower Surround
- Skylight in Shower
- Residential Interior Door w/ Glass Insert (select models)

- Cable / Sat. Prep
- TV Antenna w/ Booster
- Bedroom TV Hook-up
- Raptor Control Panel with Fuel Gauge
 Braced and Wired for Secon
- Braced and Wired for Second A/C
- Automatic Transfer Switch with Generator Prep
- Battery Quick Disconnect
- 50 Amp Service
 15,000 BTU Air Conditioner
 - Ducted A/C Into Garage
 - Ducted A/ C Into dai

EXTERIOR

- Convenience Center
 (All System Hook-Ups Located In
 One Area)
- One Area)

 Outside Shower
- Outside Show
 Black Tank F
- Black Tank Flush
 30 Gallon Fuel Station
 - Exterior Cable / Sat Hook-up
 - Rear Spotlights

- Outdoor Activity Light
- One Touch Electric Awning
- Easy Glide Radius Steps
- Large Tinted Safety Glass
 Windows
- w/ 80% TintHuge Pass-Through Storage
- Detachable Aluminum Roof
 Ladder
- Rain Gutters with Extended Drip Spouts
- Aluminum "RAM" Air Ventilation System In Garage
- Fiberglass Front Cap
- Spare Tire
 7,000# Ultra Lube Axles
- Premium 8 Lug 16" "E" Rated Radials
- Heated And Enclosed Underbelly
- Double Welded Aluminum
- Construction
- Filon Exterior Sidewalls
- Hydraulic Slide Rooms (select models)

- 5" Pre-Engineered Roof Truss Rafters
- One Piece EPDM Rubber Roof (12 year warranty)

ENTERTAINMENT SYSTEM

- 32" LCD HDTV
- Sony[®] AM/FM/CD/DVD/ MP3 Player
- 4 Interior Speakers
- 2 Exterior Marine Speakers

OPTIONS

- Double Electric Queen Beds with U-Shaped Dinette
 - Rear Screen Enclosure
- Onan 5,500 Watt Generator
- **Dual Pane Windows**
- 131" Sofa In Place of Dinette and Hide-A-Bed Sofa (367 & 377 only)

SAFETY PKG.

- Carbon Monoxide Detector
- Smoke Detector
- LP Gas Detector
- Fire Extinguisher



SPECIFICATIONS & DECOR OPTIONS

FIFTH WHEELS	297SE	367SE	377SE
SHIPPING WEIGHT	11070	12815	13485
CARRYING CAPACITY	4330	5185	4515
HITCH WEIGHT	2620	3005	3315
EXTERIOR LENGTH	35' 6"	40' 6"	41' 0"
EXT. HEIGHT - A/C TOP	13' 2"	13' 6"	13' 6"
FRESH WATER (GAL.)	86	86	86
WASTE WATER (GAL.)	39	39	69
GRAY WATER (GAL.)	82	78	76
LPG	60	60	60
AWNING	18'	20'	15'

* Weights reflect a fully equipped coach. See disclaimer on back cover.











31**DS**

31DS SHOWN IN TWILIGHT DECOR

3IDS FRONT BEDROOM SHOWN IN ECLIPSE DECOR

Ramp Door

ILERS

RA

R A

R A

STANDARDS & OPTIONS

INTERIOR

- 8 Cu. Ft. Refrigerator
- 6-Gal. Gas/Electric DSI Water Heater w/ Quick Recovery
- Residential Microwave
- 3 Burner Range w/ 22-inch Oven
- Large Kitchen Sink
- High Rise Faucet
- **Laminate Counter Tops**
- Maple Hardwood Cabinetry w/
- 100# Full Extension Ball Bearing **Drawer Guides**
- **Night Shades**
- **Queen Air Mattress** (select models)
- **Power Vent In the Master** Bathroom
- **Porcelain Foot Flush Toilet**
- Shower Surround
- **Skylight in Shower**
- **Residential Interior Door w/ Glass Insert (select models)**

- Cable / Sat. Prep
- TV Antenna w/ Booster
- **Bedroom TV Hook-up** • **Raptor Control Panel with**
- **Fuel Gauge** Automatic Transfer Switch with
- **Generator Prep** Battery Quick Disconnect
- **30 Amp Service**
- 15,000 BTU Air Conditioner (Select Models)
- Ducted A/C Into Garage

EXTERIOR

- Outside Shower
- **Black Tank Flush**
- **30 Gallon Fuel Station**
- Exterior Cable / Sat Hook-up
 - **Outdoor Activity Light**
 - **One Touch Electric Awning**
- **Easy Glide Radius Steps**

- Large Tinted Safety Glass Windows with 80% Tint
- **Rain Gutters with Extended** ٠ **Drip Spouts**
- Aluminum "RAM" Air Ventilation **System In Garage**
- Spare Tire
- 16" "E" Rated Radials
- **Heated And Enclosed Underbelly** ٠
- **Double Welded Aluminum** Construction
- **Filon Exterior Sidewalls** • **Hydraulic Slide Rooms**
- (select models)
- **One Piece EPDM Rubber Roof** (12 year warranty)

ENTERTAINMENT SYSTEM

TRAVEL TRAILERS

ALL THE BANG WITHOUT THE BUCK

- Sony[®] AM/FM/CD/DVD/ **MP3 Plaver**
- 4 Interior Speakers
- 2 Exterior Marine Speakers

OPTIONS

- **Double Electric Queen Beds with** • **U-Shaped Dinette**
- **Rear Screen Enclosure**
- **Onan 4.000 Watt Generator**
- **Dual Pane Windows**

SAFETY PKG.

- **Carbon Monoxide Detector** •
- **Smoke Detector**
- LP Gas Detector
- **Fire Extinguisher**



SPECIFICATIONS & DECOR OPTIONS

FIFTH WHEELS	19FB	22FS	27FS	31DS
SHIPPING WEIGHT	TBD	TBD	TBD	8850
CARRYING CAPACITY	TBD	TBD	TBD	4150
HITCH WEIGHT	TBD	TBD	TBD	1225
EXTERIOR LENGTH	TBD	TBD	TBD	35' 5"
EXT. HEIGHT - A/C TOP	TBD	TBD	TBD	12'3"
FRESH WATER (GAL.)	TBD	TBD	TBD	86
WASTE WATER (GAL.)	TBD	TBD	TBD	30
GRAY WATER (GAL.)	TBD	TBD	TBD	60
LPG	TBD	TBD	TBD	40
AWNING	TBD	TBD	TBD	16'

* Weights reflect a fully equipped coach. See disclaimer on back cover.





ΡT O R TRAVEL TRAILERS







WWW.KEYSTONERV.COM | 574-535-2100

REIGI

DISCLAIMER: Product information is as accurate as possible as of the date of publication of this brochure. All features, floor plans, and specifications in this brochure are subject to change without notice. Please also consult Keystone's web site at www.keystonerv.com for more current product information and specifications. Tow Vehicle Disclaimer. CAUTION: Owners of Keystone recreational vehicles are solely responsible for the selection and proper use of tow vehicles. All customers should consult with a motor vehicle manufacturer or their dealer concerning the purchase and use of suitable tow vehicles for Keystone products. Keystone disclaims any liability or damages suffered as a result of the selection, operation, use or misuse of a tow vehicle. KEYSTONE'S LIMITED WARRANTY DOES NOT COVER DAMAGE TO THE RECREATIONAL VEHICLE OR THE TOW VEHICLE AS A RESULT OF THE SELECTION, OPERATION, USE OR MISUSE OF THE TOW VEHICLE.

YOUR LOCAL RAPTOR DEALER:

NOVEMBER 2012