



Salem Hemisphere understands the value of **FAMILY TIME**, which is why we offer a diverse selection of floorplans to meet the camping needs of **YOUR FAMILY**! You can breathe easy with a Hemisphere travel trailer or fifth wheel, as **QUALITY** is our number one priority. Enjoy the camping lifestyle with the **THINGS THAT MATTER** and celebrate **YEARS OF MEMORIES** in a Salem Hemisphere!

# 312QBUD

FAMILY- Introducing the ultimate family camper! This model is equipped with a private bunk room, 2 deep slides, and an available outside kitchen!

PRACTICAL – Keep the mess outside with an exterior kitchen and exterior entry into the bathroom. The private bunk area allows for kids to have their own space!

INNOVATION—The swivel TV box found in the 312QBUD allows for usability during down time and when the nice weather invites your family outside!







COMFORT-The 282RK floorplan design will accommodate your friends and family with a huge kitchen and spacious living area. Take in the beautiful scenery and let in the natural light with the huge windows found throughout the coach!

RESIDENTIAL—The LG® solid surface kitchen countertops and raised panel cabinetry make it hard to believe you are camping! Limited countertop space is not an issue in this RV!

FUNCTIONALITY—An outside kitchen on a non-bunk floorplan is hard to find, which is why we offer it on our 282RK. The bumper mounted and swing arm grill is included with the outside kitchen to provide everything the camp chef needs to prepare your camp favorites!

REJUNENATE—The comfortable and spacious bedrooms found in our units invite you to stay a while. Head home after you have had all of the rest and relaxation you need!









ENTERTAINING—We provide you with appropriate seating for company, as swivel rockers are standard in many of our models!

SPACIOUS—Salem Hemisphere lets you choose between rec room, entertainment room, or family room. The huge slides found in our campers provide you the space to live comfortably wherever your destination waits!

*QUALITY*— Salem Hemisphere promotes cleanliness, as we equip all of our units with easy to clean and scratch resistant LG solid surface kitchen countertops. The one piece, full length, linoleum flooring is mildew, mold, and stain resistant!

FRESHNESS— Spacious bathrooms with a glass shower door (most models) and skylight over the tub provide for the relaxing shower you desire after a day of adventure!







Whether it is just the two of you or a camper full of kids, Salem Hemisphere fifth wheels make sure there is **PLENTY OF ROOM** for everyone on your camping adventures. We understand that a **FAMILY** may come in many different sizes, which is why we offer **FUNCTIONAL FLOORPLANS** to meet your needs. Create **MEMORIES** that you will talk about for **YEARS** in a Salem Hemisphere!

# **HEMISPHERE FEATURES**



Black Tank Flush



Heated and Enclosed Underbelly



Docking Station with Quick Winterization Feature (Fifth Wheels only)



Radius Edge LG<sup>®</sup> Solid Surface Kitchen Countertops and Undermount Sink



Huge Finished and Insulated Fifth Wheel Pass-Thru Storage



Full Extension Ball Bearing
Drawer Guides



Lumber Core Stile Screwed and Glued Cabinetry



Painted Fiberglass Front Cap on Travel Trailers and Fifth Wheels



The Exterior Kitchen Available on the 282RK, 300BH, 312QBUD, 346QBUD and 356QBQ is a Great Way for the Camp Chef to Enjoy the Outdoors.



Wide Track Suspension (Travel Trailers Only)with Aluminum Rims



16 gal. Per Hour G/E Quick Recovery DSI Water Heater



Stainless Steel Kitchen Package



Extra Large Pot and Pan Drawers at the Dinette Base

## STANDARD AND OPTIONS

#### **ULTRA LITE CONSTRUCTION**

- · EZ-Lube Axles w/15" Radial Tires
- · Painted Fiberglass Front Cap
- · Wide Track Suspension (Travel Trailers)
- · 4 Sided Aluminum-framed Vacuum-bonded
- Construction w/ Gel Coated Tan Fiberglass Exterior
- · Laminated Sidewalls
- · One Level, Full Stand-Up Height 5th Wheel Upper Decks
- · 30" Smooth Fiberglass Radius Main Entry Door
- (26" Secondary)
- · Swing Arm Entry Assist Handle
- · Extra Large Full Pass Through Storage (per floorplan)
- · One Touch Electric Awning w/ Adjustable Legs
- · Upgraded ABS Fender Skirts
- · Powder Coated I-beam Frame
- · Cambered Chassis
- · Laminated Floor w/ In Floor Heat
- · Water Heater By-pass
- · Fifth Wheel Docking Station
- · Power Flush Floor Slide-Out Systems
- · 16 Gal. per hour G/E Quick Recovery D.S.I. Water Heater (2 Yr. Warranty)
- · Stabilizer Jacks
- · Power Front Jacks (Fifth Wheel Only)
- · Tinted Safety Glass Windows
- · Laminated Floor Structure

#### KITCHEN

- · LG® Solid Surface Countertops
- $\cdot$  Dometic  $^{\! @}$  Raised Panel Double Door Refrigerator (2 Yr.
- Warranty)
- · Residential Sink
- · Microwave with Carousel (I Yr. Warranty)
- · Pull-Out Sprayer Faucet
- · Stainless Steel 3-Burner, High Output Range (2 Yr.
- Warranty)
- · Vented Range Hood with Light

- · Beauflor™ Flooring (7 Yr. Warranty)
- · Solid Wood Drawer Fronts w/Full Extension Ball Bearing Guides
- · Solid Wood Raised Upper Panel Cabinet Doors
- · Large Overhead Cabinets
- · Wall-Mounted Systems Monitor Panel
- · Oil Rubbed Bronze Hardware
- · Knife Rack (behind cooktop)

#### LIVING AREA

- · 13,500 BTU Ducted Roof Air Conditioner w/Quick Cool (2 Yr. Warranty)
- · Residential Stain Resistant Carpet
- · Swivel Rocker(s) (per floorplan)
- · Oversized Dinette w/ Large Pot and Pan Drawers (Per Floorplan)
- · Solid Wood Drawers Fronts
- · Extra Large 48" U-Dinette (Select Floorplans)
- · Large Dinette Picture Window
- · Digital TV Antenna and Booster
- · 26" LCD TV with DVD
- · Cable TV and Satellite Prep
- · Extra Large Overhead Cabinets w/ Glass Inserts
- · Decorative Wall Light
- $\cdot$  30 or 35K BTU Suburban Forced Air DSI

Furnace (2 Year Warranty) with Digital Thermostat

- · Under Floor Heat Ducting
- · Night Shades
- · Sky Lights in Slide Outs (Select Floorplans)
- · Air Hide-A-Bed Sofa with Drawer (Most Floorplans)

#### **BEDROOM**

- · Strut Lifted Storage Area under Bed
- · Oversized Bunks (most models)
- · Solid Bedroom Privacy Doors (Most Models)
- · Mirrored Wardrobe with Large Drawers (Most Models)

#### **BATHROOM**

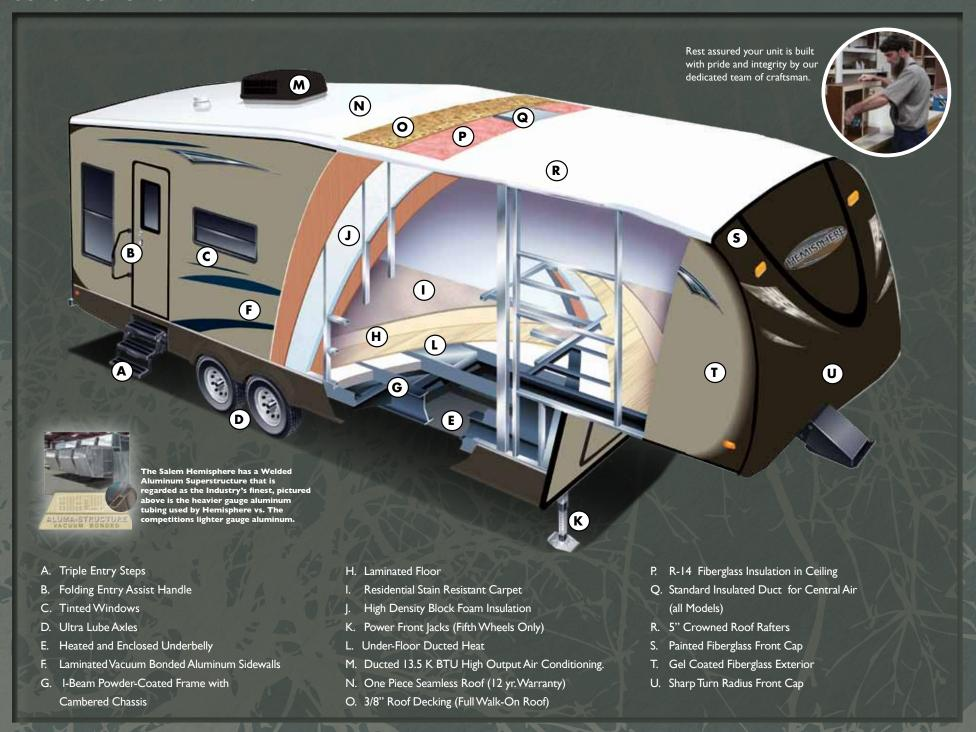
- · 12-Volt Power Bath Roof Exhaust Vent
- · Wooden Medicine Cabinet with Mirrored Door
- · Foot Flush Toilet
- · Glass Shower Door (Neo-Angle Models)
- · Tub Surround
- · Skylight over Tub
- · Tooth Brush holder and Towel Ring

#### **SAFETY**

- · LP Leak detector
- · Smoke Detector
- · Carbon Monoxide Detector
- · Fire Extinguisher
- · Hitch Light
- · Amber Patio Light
- · Welded Heavy Duty Safety Chains (Travel Trailers)
- · Electric Brakes (all wheels)
- · GFI Receptacles
- · ANSI 119.2
- · Certified to Meet National Highway Traffic
- Safety Administration Specifications

#### POPULAR OPTIONS

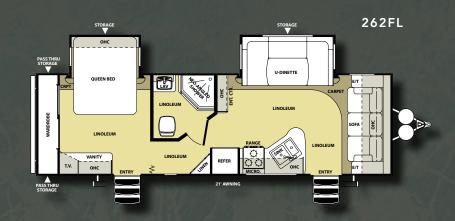
- · Free Standing Dinette w/4 Chairs
- Living Room Ceiling Paddle Fan (5th Wheel Models)
- · Roof Ladder
- · 15,000 BTU Ducted A/C w/Quick Cool
- · Outside Shower (Travel Trailer)

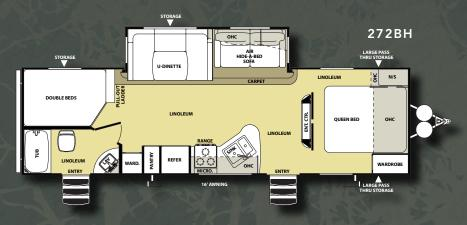






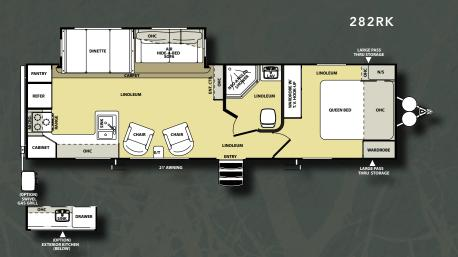
MODEL	242RBUD	262FL	262RL	272BH
Hitch Weight (lbs.)	475	890	540	650
Axle Weight	4405	5550	5285	5635
Dry Ship Weight	4935	6430	6435	6285
CCC (Cargo Cap.)	2437	1391	1656	3106
Ext. Length	25' 10"	31' 2"	29' 0"	32' 3"
Ext. Height	10'10"	10'10"	10'10"	10'10"
Fresh Water Cap (gal.)*	38	38	37	38
Black Water Cap (gal.)	32	32	32	48
Grey Water Cap (gal.)	32	32	32	48
Tire Size (in.)	15"	15"	15"	15"
Awning Size (ft.)	16'	21'	21'	16'

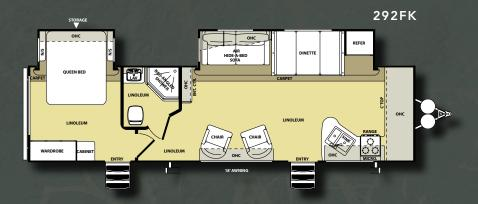




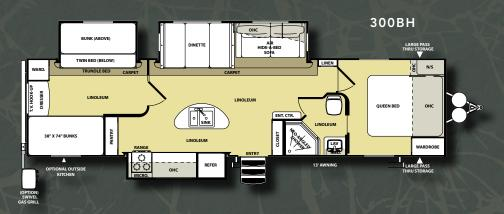


<sup>\*</sup>Includes hot water heater

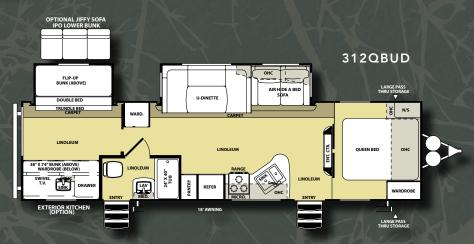








		THE RESERVE AND ADDRESS OF THE PARTY.			
MODEL	282RK	292FK	298RE	300BH	312QBUD
Hitch Weight (lbs.)	700	990	525	975	855
Axle Weight	6040	6040	6400	7500	5985
Dry Ship Weight	6740	7030	6925	8475	6840
CCC (Cargo Cap.)	1941	2701	2341	2726	2601
Ext. Length	35' 0"	35' 5"	35' 0"	37' 5"	35' 10"
Ext. Height	10'10"	10'10"	10'10"	10'10"	10'10"
Fresh Water Cap (gal.)*	44	38	38	44	38
Black Water Cap (gal.)	30	32	30	32	31
Grey Water Cap (gal.)	64	64	31	64	62
Tire Size (in.)	15"	15"	15"	15"	15"
Awning Size (ft.)	21'	18'	18'	13'	18'







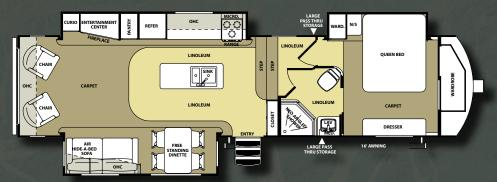
ОНС			316RETS	
AR HIDE-A-BED SOFA	DINETTE	LARGE PASS THRU STORAGE	ОНС	
OPTION) (OPTION) FAN	REFER	PANTRY Julian CARPET LINOLEUM	QUEEN BED	08E
CARPET	RANCE O DINGE ON	LINOLEUM	CARPET	WARDROBE
CHAIR	18' AWNING	LARGE PASS THRU STORAGE		

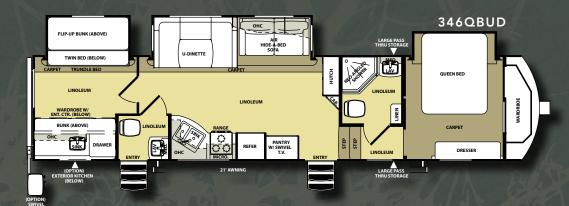
MODEL	246RLBS	286RLT	316RETS
Hitch Weight (lbs.)	1035	2000	1640
Axle Weight	5950	5920	6980
Dry Ship Weight	6985	7920	8620
CCC (Cargo Cap.)	3801	4181	3121
Ext. Length	29' 2"	32' 7"	37' 3''
Ext. Height	12' 2"	12' 3"	12' 3"
Fresh Water Cap (gal.)*	44	44	44
Black Water Cap (gal.)	30	30	30
Grey Water Cap (gal.)	30	30	62
Tire Size (in.)	15"	15"	15"
Awning Size (ft.)	18'	16'	18'



<sup>\*</sup>Includes hot water heater

## 336RLT



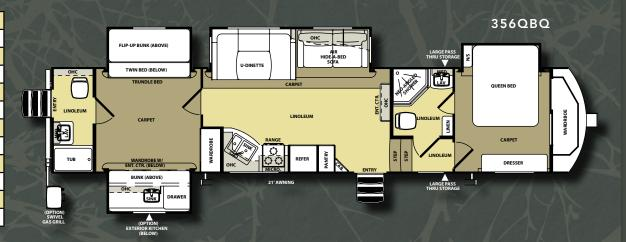




A painted fiberglass front cap on all Hemisphere travel trailers and fifth wheels is a testament of our commitment to providing you with a quality product.

336RLT	346QBUD	356QBQ
1750	1990	1790
7705	7635	9400
9455	9625	11190
2396	2466	2541
37' 6"	39' 9"	42' 3"
12' 11"	12' 5"	12' 5"
44	44	44
30	62	60
62	94	92
16"	15"	16"
16'	21'	21'
	1750 7705 9455 2396 37' 6" 12' 11" 44 30 62 16"	1750     1990       7705     7635       9455     9625       2396     2466       37' 6"     39' 9"       12' 11"     12' 5"       44     44       30     62       62     94       16"     15"





# **Decor Options Chocolate**



Mink



Mocha



Suede





#### PRE-DELIVERY INSPECTION FACILITY

20,000 square feet of quality assurance. The bare essentials for a premium product. This state-of-the-art facility gives immediate daily feedback to production for quality assurance in every unit built.



Forest River, Inc. encourages our customers to purchase their Forest River products from a local dealership whenever possible for the following reasons:

- Forest River, Inc. dealers are independently owned and operated businesses so priority service and scheduling is at their discretion and is often provided to customers that purchased their unit at that dealership.
- Purchasing locally allows customers to establish meaningful relationships with a dealer, enhancing the RV experience through assistance with product questions, user tips or RV regulations for your state or country, and much more!
- Canadian customers must meet requirements to bring an RV purchased out of the country to their home.
   These requirements may involve additional inspections and certifications, taxes and fees. Your local Canadian Dealer is a professional at meeting these requirements.
- 4) Scheduling timely warranty repairs and adjustments through a local dealership provides far greater flexibility and convenience to you, the customer!

It is the goal of Forest River, Inc. that all of our RV owners fully enjoy the RV experience and that customer satisfaction meets or exceeds their expectations!

### 24/7 EMERGENCY ROADSIDE ASSISTANCE

# For a worry-free ownership experience Coach-N

Forest River oncludes one year of Coach-Net RV Technical & Roadside Assistance with each RV purchase. Whether new to the RV lifestyle or an experienced RV enthusiast, Forest River owners have 24/7 access to technical, operational and emergency road service coverage throughout the US & Canada.

Coach-Net's fast, dependable service is just a phone call away.





#### Learn More

Scan this barcode using a QR Reader on your smart phone to learn more about Forest River.



Forest River, Inc. 55470 C.R. 1 Elkhart, IN 46515 (574) 389-4600 www.forestriverinc.

A Berkshire Hathaway company. www.forestriveranc.com/hemisphere www.forestriveraccessories.com







All specifications contained herein are based on the latest product information at time of printing. Forest River reserves the right to make changes in colors, materials, equipment and specifications at any time without notice and assumes no responsibility for any errors in this brochure. The pictures in this brochure may show props and optional equipment. PLD918