

<u>Checklist</u>

/R-40 Roof, floor insulation

 $\sqrt{R-24}$ slide floor insulation

JTRi-fold memory foam sofa bed

DENALI OFFERS VALUE, CRAFTSMANSHIP & COMFORT

Denali travel trailers and fifth wheels are planned and created with one thing in mind; our customer's satisfaction. Living, food prep, bathing and sleeping areas are all designed to get the most out of your family's recreational experience.

















HOME AWAY FROM HOME

Step inside Denali, and one of the first things you'll notice is virtually unlimited storage space in our lounge and kitchen areas. Same goes for our bedrooms and baths; storage opportunities abound throughout! You'll quickly appreciate our emphasis on value, craftsmanship and comfort. Denali isn't just another recreational vehicle; it's your family's home away from home.

/large under mount stainless steel sink — pull out faucet

000000000000000

 $\sqrt{2}$ residential recliners (opt)









Model 330RLS in Espresso





COMFORT ABOUNDS WITH DENALI

Tremendous insulation and heated holding tanks allow for extended use and more comfort for your family.






Model 287RE Entertainment Center with Popup TV and Optional Fireplace



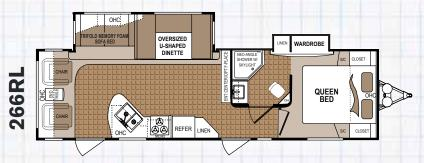












*FRESH WATER SYSTEM56
BLACK WATER TANK(S)42
GREY WATER TANK(S)84
FURNACE BTU OUTPUT ... 30,000

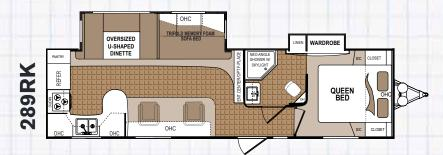
OHC: SHEF OVERSIZED U-SHAPED U-SHAPED DINETTE OVERSIZED U-SHAPED U-SHAPED DINETTE OVERSIZED U-SHAPED U-S

HITCH WEIGHT (LBS) 889
UNLOADED WEIGHT (LBS) 7,204
CARGO CAPACITY (LBS) ... 2,476
OVERALL HEIGHT 11'
OVERALL LENGTH 32' 8"

*FRESH WATER SYSTEM56
BLACK WATER TANK(S)42
GREY WATER TANK(S)66
FURNACE BTU OUTPUT ... 30,000

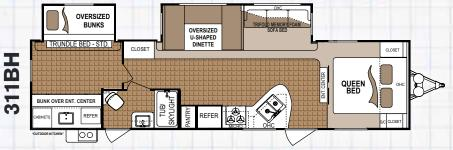
HITCH WEIGHT (LBS) 958
UNLOADED WEIGHT (LBS) 8157
CARGO CAPACITY (LBS) ... 3019
OVERALL HEIGHT 11' 4"
OVERALL LENGTH 35' 10"

*FRESH WATER SYSTEM56
BLACK WATER TANK(S)42
GREY WATER TANK(S)42
FURNACE BTU OUTPUT ... 34,000



HITCH WEIGHT (LBS) 934
UNLOADED WEIGHT (LBS) 7,442
CARGO CAPACITY (LBS) ... 2,238
OVERALL HEIGHT 11' 4"
OVERALL LENGTH 33' 8"

*FRESH WATER SYSTEM 56
BLACK WATER TANK(S) 42
GREY WATER TANK(S) 84
FURNACE BTU OUTPUT . . 30,000



 *FRESH WATER SYSTEM56
BLACK WATER TANK(S)42
GREY WATER TANK(S)84
FURNACE BTU OUTPUT .. 30,000



90° EXTENDED TURNING RADIUS FRONT CAP

Denali's expanded turning radius front cap includes a backup mirror & LED lights to make hitching up a breeze.

Perfect for extended cab or short bed trucks.

270FK

MID-HIGH PROFILE FIFTH WHEELS



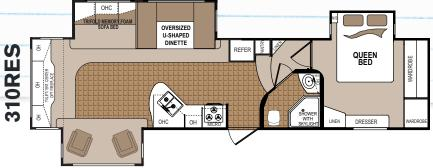
*FRESH WATER SYSTEM 56
BLACK WATER TANK(S) 42
GREY WATER TANK(S) 75
FURNACE BTU OUTPUT ... 34,000

CHC TREFOLD MEMORY FOAM SOFA BED TREFOLD MEMO

HITCH WEIGHT (LBS) . . . 1,988
UNLOADED WEIGHT (LBS) . 9,911
CARGO CAPACITY (LBS) . . 2,281
OVERALL HEIGHT 12' 4"
OVERALL LENGTH 37' 4"

293RKS

*FRESH WATER SYSTEM 67
BLACK WATER TANK(S) 48
GREY WATER TANK(S) 48
FURNACE BTU OUTPUT . . 34,000



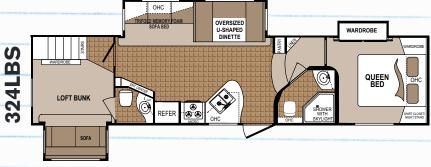
HITCH WEIGHT (LBS). . . . 2,001
UNLOADED WEIGHT (LBS) 9,600
CARGO CAPACITY (LBS) . . 2,592
OVERALL HEIGHT 12' 4"
OVERALL LENGTH 35' 9"

*FRESH WATER SYSTEM . . . 56
BLACK WATER TANK(S) 42
GREY WATER TANK(S) 84
FURNACE BTU OUTPUT . 30,000

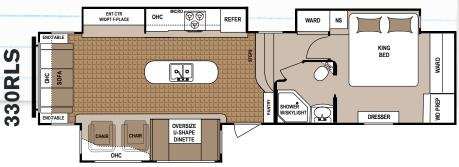


HITCH WEIGHT (LBS) 1,879
UNLOADED WEIGHT (LBS) . 9,326
CARGO CAPACITY (LBS) . 2,866
OVERALL HEIGHT 12' 1"
OVERALL LENGTH 35' 6"

*FRESH WATER SYSTEM 67
BLACK WATER TANK(S) 48
GREY WATER TANK(S) 81
FURNACE BTU OUTPUT . . 34,000



HITCH WEIGHT (LBS) 1,430 UNLOADED WEIGHT (LBS) . 9,666 CARGO CAPACITY (LBS) . . 2,526 OVERALL HEIGHT 12' 6" OVERALL LENGTH 36' 3" *FRESH WATER SYSTEM56
BLACK WATER TANK(S)75
GREY WATER TANK(S)75
FURNACE BTU OUTPUT ... 34,000



SUPER-LITE MID PROFILE FIFTH WHEELS



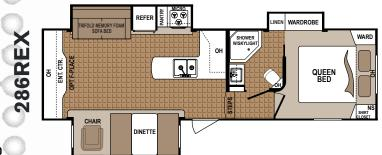
HITCH WEIGHT (LBS) TBE
UNLOADED WEIGHT (LBS) TBD
CARGO CAPACITY (LBS)TBD
OVERALL HEIGHT
OVERALL LENGTH 31' 3
*FRESH WATER SYSTEM56
BLACK WATER TANK(S) 42
GREY WATER TANK(S) 84
FURNACE BTU OUTPUT 30.000

OVERSIZED U-SHAPED DINETTE 259RLX QUEEN BED

HITCH WEIGHT (LBS)	1,484
UNLOADED WEIGHT (LBS)	7,534
CARGO CAPACITY (LBS)	3,026
OVERALL HEIGHT	11' 4
OVERALL LENGTH	30' 5
*FRESH WATER SYSTEM .	56
BLACK WATER TANK(S)	
GREY WATER TANK(S)	84
FURNACE BTU OUTPUT 3	30,000



HITCH (LBS) TBD
JNLOADED WEIGHT (LBS) TBD
CARGO CAPACITY (LBS)TBD
OVERALL HEIGHT
OVERALL LENGTH 30' 11"
FRESH WATER SYSTEM 56
BLACK WATER TANK(S) 42
Grey water tank(s) 42
FURNACE BTU OUTPUT 30,000



10

*FRESH WATER SYSTEM 56 GALLONS W/LUXURY PACKAGE

DENALI LITE TRAVEL TRAILERS

251RD



HITCH WEIGHT (LBS) TBD UNLOADED WEIGHT (LBS) . . TBD CARGO CAPACITY (LBS)TBD OVERALL HEIGHT TBD OVERALL LENGTHTBD

*FRESH WATER SYSTEM 56 BLACK WATER TANK(S) 42 GREY WATER TANK(S) 42 FURNACE BTU OUTPUT .. 30,000



HITCH WEIGHT (LBS) TBD UNLOADED WEIGHT (LBS) . . TBD CARGO CAPACITY (LBS)TBD OVERALL HEIGHT 11' 4" OVERALL LENGTH 29' 11"

*FRESH WATER SYSTEM 56 BLACK WATER TANK(S) 42 GREY WATER TANK(S) 42 FURNACE BTU OUTPUT .. 30,000



SHOWER of	U-DINETTE	TRIFOLD MEMORY F SOFA BED	OAM		WARD	l
W/SKYLIGHT	•••		RADIO	QUEEN BED	ОНС	
LINEN.	MICRO OHC &	REFER			WARD	

HITCH WEIGHT (LBS)	TBD
UNLOADED WEIGHT (LBS)	TBD
CARGO CAPACITY (LBS)	TBD
OVERALL HEIGHT	.11'
OVERALL LENGTH 29	' 10"

*FRESH WATER SYSTEM 67 BLACK WATER TANK(S) 42 GREY WATER TANK(S) 42 FURNACE BTU OUTPUT .. 30,000

DENALI VALUE PACKAGE

Solid-Surface Corian® Countertops

Stainless Steel Under-Mount Sink Deluxe Metal Pullout Faucet Serving Tray Sink Covers

Ultra Storage Cabinetry

Raised Panel Hardwood Sierra Oak Cabinets. Doors & Drawers Full Extension Ball Bearing Drawer Glides Full Height Pantry, Full Access Cabinets* Large Pots & Pans Storage Drawers* **Built-in Countertop Extension*** Dedicated Trash Storage Area

Interior Central Command Center

Convenient Location for Main Switches & Monitor Panel

Beauflor® Floor Covering

Upgraded Vinyl Flooring Designed to Withstand Extreme Temperature Changes

Super Lounge Slide Rooms

Oversized 83" X 48" U-Shaped Dinette (See Floorplans)

Extra Large Storage Drawers Below **U-Shaped Dinettes**

Tri-Fold Memory Foam Sofa Bed (Mandatory Option)

Extra Large Storage Drawer Below Sofa

Other Denali Value Package Features

Nightshades Throughout Swivel Rockers (See Floorplans) Decorative Hardwood Slide-out Fascia Laundry Chute (See Floorplans) Porcelain Foot Flush Toilet Skylight Over Tub or Shower **Deluxe Mattress** Residential Carpet

*where applicable

BODY/COACH SUPER LITE CONSTRUCTION

WALLS

Welded Aluminum Side Wall Construction Fully Insulated & Laminated Walls Gelcoat Filon® **Fiberalass Exterior**

ROOF

Fully Decked Truss Style Walk-On Roof 5" Tapered Truss Roof Rafters 3/8" Wood Decking Residential Fiberglass Insulation One-Piece EPDM Rubber Roof Membrane Roof Attic Vents Radiant Foil Insulation

FLOOR

2" X 3" Floor Joists, 12" on Center Polypropylene Water Resistant Barrier Attached to Bottom of Floor Structure Residential Fiberglass Insulation Radiant Foil Insulation 5/8" Blue Ribbon Floor by Georgia Pacific In Floor Aluminum Heating Duct System Insulated & Enclosed Underbelly w/Heat Ducted to Tanks

PREMIUM PACKAGE

Raised Panel Hardwood Refer Front Slam Latches Frameless Windows Upgrade Patio Light

ALL WEATHER PREMIUM INSULATION PACKAGE

R40 Insulation Rating - Floors, Roof, Front & Gooseneck R24 Slide Room Floor R9 Walls Ducted Heat to Underbelly Fully Heated & Enclosed Underbelly **Enclosed Dump Valves** Radiant Foil Roof Insulation Vented Attic

EXTERIOR FEATURES

Easy Hitch Front Cap (Fifth Wheels)

Front Cap w/Expanded Turning Radius for Short Bed Trucks Backup Mirror in Front Cap LED Docking Lights

Exterior Convenience Center (Fifth Wheels)

Extended Hitch Pin (Fifth Wheels)

Convenient Location for Utilities Black Tank Flush, City Water Fill, Cargo Light Detachable Power Cord Power Cord Storage Hook w/Outside Hanging Clip

Other Exterior Features

Radial Tires

Radius Corner Entry Door w/Deadbolt Lock Full View Screen Door Extra Large Entry Assist Handle 12V Electric Slide-out System w/Triple-Seal Steel I-Beam Powder Coated Chassis Triple Entry Steps w/Radius Edges Molded Fender Skirts **Exterior Scare Light Exterior Hitch Light** Cable & Satellite Hookups Drip Rail Gutter w/Extended Spouts Dual 30 Pound LP Bottles w/Easy Access Cover Sewer Hose Storage Dark Tint Safety Glass Windows Black Tank Flush

Nitro-Fill Nitrogen Tire Inflation System

4 Wheel Electric Drum Brakes

EZ Lube® Axles

6 Lug - 15" Wheels

LP Quick Connect

Nitrogen Filled Radial Tires Help Protect Tires from Excessive Wear & Deflation

INTERIOR FEATURES

Media Center Premium Entertainment System

STANDARD & OPTIONAL FEATURES

LCD HD Flat Screen TV AM/FM/CD/DVD MP3 & iPOD Player Hookup on Stereo 4 Interior & 2 Exterior Speakers w/Zone Switch Satellite Prep, Cable Jack & Digital TV

Antenna w/Power Booster TV Cable/Electrical Hookups Under Awning Tri-Fold Memory Foam Sofa Bed

Appliance Package

Oven w/3 Burner Cooktop & Piezo Ignition Residential Microwave w/Turntable 6.3 Cubic Foot Double Door Refrigerator 6 Gal. Gas/Electric/DSI Water Heater w/Bypass

Climate Control

30.000 BTU Forced Air Furnace Heating System 13.5K Air Conditioner w/Quick Cool Vent Ceiling Ducted AC Vents Insulated & Foil Wrapped AC Ductina Wall Mount Digital Thermostat

Electrical, Plumbing & Lighting

30 Amp Electrical Service 65 Amp Power Converter w/Battery Charger 110V GFI Receptacles Decorative Ceilina Light above Dinette 12V Water Pump Hot & Cold Water Low Point Drains Range Hood w/12V Light & Fan Monitor Panel Smoke Detector Carbon Monoxide Detector

Bedroom Area

Designer Bedspread, Headboard & Window Coverings Below Bed Storage w/Gas Struts Laundry Chute

Bath Area Residential Tubs & Showers Tub Surround Neo-Angle Glass Shower Medicine Cabinet w/Mirror - Wood Construction Power Roof Vent Bath Tissue Holder Towel Hooks & Bar

OPTIONS - ALL MODELS

Denali Luxury Package

8 Cubic Foot Refrigerator 10 Gallon Gas DSI Water Heater Remote Control System Operates:

- Power Front Landing Gear (Fifth Wheels)*
- Power Rear Stabilizers (Fifth Wheels)*
- Power Front & Rear Stabilizer Jacks (Travel Trailers)
- Power Patio Awning
- Exterior Patio Lights
- Slide-out Rooms

OTHER OPTIONS - All Models

Free-standing Dinette w/Four Chairs 15K BTU Living Room AC in place of 13K BTU

15" Aluminum Rims 15" Spare Tire/Carrier/Cover

Second Tri-Fold Memory Foam Sofa Bed (311BH Only)

Roof Ladder

Dual Pane Windows Back Up Camera

OPTIONS - FIFTH WHEELS ONLY

50 Amp Service w/Prep for Second A/C 16" Aluminum Rims (Some Models) Fireplace Model 310RES, 319RLS & 293RK, 330RL, 286RLX 16" Spare Tire/Carrier/Cover

OPTIONS - TRAVEL TRAILERS

Fireplace - 287RE, 289RK, 266RL Spare Tire/Carrier/Cover

FIFTH WHEEL AUTO LEVELING PACKAGE (OPT)

8 Cubic Foot Refer 10 Gallon Gas Electric DSI Water heater

- Remote Control System Operates: Power Patio Awning
- Exterior Patio Light
- Slide Out Rooms

Automatic 4 Point Leveling System

DENALI Buyer's Checklist

- PREMIUM INSULATION Denali is a leader in all-weather insulation. R-40 in roof & floor, R-9 in sidewalls, R-24 in slide-out floors. Makes the RV easier to heat & cool.
- ✓ **VENTED ATTIC** Denali features moisture vents in its roof design. Just like residential construction, vents prevent moisture buildup.
- ENCLOSED HEATED UNDERBELLY The enclosed & heated underbelly protects your holding tanks & knife valves from freezing in cold weather.
- ✓ CORIAN SOLID-SURFACE COUNTERTOPS Rich luxurious residential look designed for easy maintenance & years of enjoyable use.
- STAINLESS STEEL SINK Large split sink with deluxe pullout sprayer faucet.
- ✓ DESTINATION® TRI-FOLD SOFA An extremely comfortable, easy to operate memory foam mattress that normal-sized sheets actually fit.

- STORAGE UNDER SOFA Perfect place for blankets & pillows.
- MULTI-FUNCTION REMOTE Makes setup a breeze (Included in Luxury Package).
- FULL EXTENSION HEAVY DUTY BALL BEARING DRAWER GUIDES Allow easy access to entire drawer; 75 lb. capacity.
- 8 CUBIC FOOT DOUBLE DOOR REFRIGERATOR Allows for more supplies on the road (Included in Luxury Package).
- 10 GALLON GAS/ELECTRIC DSI WATER HEATER More hot water when you need it (Included in Luxury Package).
- POWER STABILIZER JACKS Remove uncomfortable rocking motion (Included in Luxury Package).
- FIFTH WHEELS FEATURE AN EASY HITCH FRONT CAP Includes a backup mirror & LED docking lights that help you see the hitching point more clearly.
- DARK TINT SAFETY GLASS WINDOWS Important feature in helping keep the RV cool. Large windows offer panoramic views.







тор: LED Docking Lights



Your Local Dealer



Scan our quick response code to open our website, and explore the many products we have to offer!



REAL WEIGHTS!

Didyouknowthat every Denali is weighed at the factory as it leaves the production line? Our certified Acu-Weight includes options! Most competitors publish only a baseweight that does not include options. Make sure that you know what the REAL weight of the unit is before you buyyour next travel trailer or fifth wheel.



Product information is as accurate as possible as of the date of publication of this brochure. Features, floorplans and specifications are subject to change without notice. Please also consult Denali's website at www.Denali-RV.com for more current product information and specifications.

Tow Vehicle Disclaimer CAUTION: Owners of Dutchmen Manufacturing, Inc., recreational vehicles are solely responsible for the selection and proper use of tow vehicles. All customers should consult with a motor vehicle manufacturer or their dealer concerning the purchase and use of suitable tow vehicles for Dutchmen products. Dutchmen disclaims any liability or damages suffered as a result of the selection, operations, use or misuse of a tow vehicle. Dutchmen's limited warranty does not cover damage to the recreational vehicle or the tow vehicle as a result of the selection, operation. use or misuse of the tow vehicle.

