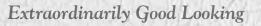


Class A Diesel



The Astoria diesel pusher is loaded with value and luxurious standard amenities. It is also powered by a 360 HP Cummins ISB XT engine that produces more horsepower and torque, while providing class-leading reliability.



With Astoria by Thor Motor Coach, you can relax with peace-of-mind while you enjoy the journey. Thor Motor Coach is the #1 Motorhome Brand Manufacturer in the Country!









With Astoria, you'll find more features and benefits than most other Class A motorhomes. Quality comfort appointments along with brand name components and accessories help make an Astoria stand out from ordinary coaches.







LUXURY CHERRY

VINTAGE MAPLE

Choose from a variety of wood colors and exquisite fabrics and trim. Luxurious decor in an affordable diesel motorhome.





TOASTED ALMOND



SAND CASTLE



36MQ FLOORPLAN / LUXURY CHERRY WOOD / TOASTED ALMOND DÉCOR





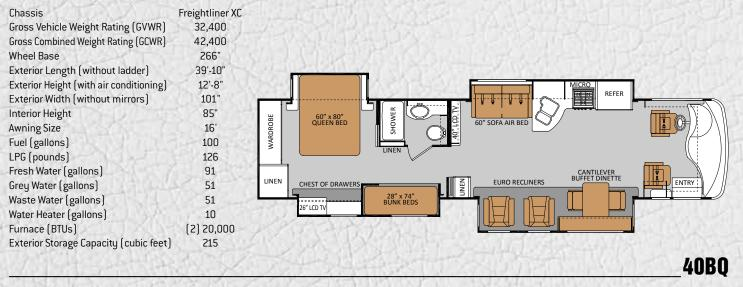


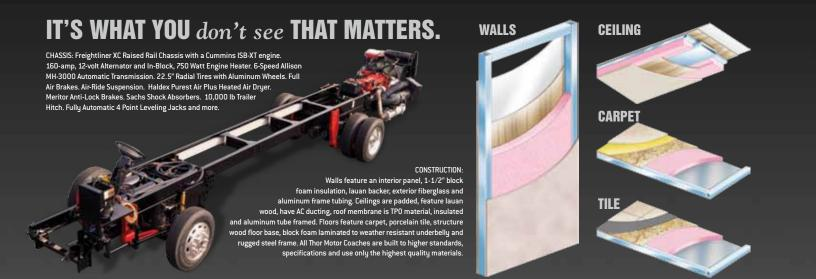
36M0 FLOORPLAN / LUXURY CHERRY WOOD / TOASTED ALMOND DÉCOR

36MQ

Chassis Gross Vehicle Weight Rating (GVWR) Gross Combined Weight Rating (GCWR) Wheel Base Exterior Length (without ladder) Exterior Height (with air conditioning) Exterior Width (without mirrors) Interior Height Awning Size Fuel (gallons) LPG (pounds) Fresh Water (gallons) Grey Water (gallons) Waste Water (gallons) Waste Water (gallons) Water Heater (gallons) Furnace (BTUs)	Freightliner XC 32,400 42,400 236" 37'-4" 12'-8" 101" 85" 18' 100 126 91 51 51 51 10 2 (20,000)	TX''S 80' TX''S 80'
Furnace (BTUs) Exterior Storage Capacity (cubic feet)	2 (20,000) 185	36MQ

40BQ





40EX

Chassis Gross Vehicle Weight Rating (GVWR) Gross Combined Weight Rating (GCWR) Wheel Base Exterior Length (without ladder) Exterior Height (with air conditioning) Exterior Width (without mirrors) Interior Height Awning Size Fuel (gallons) LPG (pounds) Fresh Water (gallons) Grey Water (gallons) Waste Water (gallons) Waste Water (gallons) Water Heater (gallons) Furnace (BTUs) Exterior Storage Capacity (cubic feet)	Freightliner XC 32,400 42,400 266" 39'-10" 12'-8" 101" 85" 21' 100 126 91 51 51 51 51 10 (2) 20,000 215	WICKOU REFER ACT LOT TO T
Exterior storage capacity (conic reet)	213	40EX

40KT

Chassis	Freightliner XC		
Gross Vehicle Weight Rating (GVWR)	32,400	이렇는 그는 것은 것은 것은 것이 많은 것은 것이 집에서 가지 않는 것이 없다.	
Gross Combined Weight Rating (GCWR)	42,400	사람은 것은 것 같아? 이 동안에서 이 것을 가지 않는다. 것은 것은 것을 수 있었다. 것을	
Wheel Base	266"	그렇게 그 것이 많이 많이 많이 다시지 않는 것이 이렇게 잘 하는 것 같이 가 물건을 다 가 물건이다.	
Exterior Length (without ladder)	39'-10"	statu ny horizana sonaka o produku za	
Exterior Height (with air conditioning)	12'-8"		
Exterior Width (without mirrors)	101"		
Interior Height	85"		
Awning Size	21'		
Fuel (gallons)	100		
LPG (pounds)	126		1125
Fresh Water (gallons)	91		-AL
Grey Water (gallons)	51		
Waste Water (gallons)	51		2.34
Water Heater (gallons)	10		
Furnace (BTUs)	(2) 20,000		Ch.
Exterior Storage Capacity (cubic feet)	215		
	A SHEW T		1.5
		A CARLEN AND A CARLEN A	



BUTTER TOFFEE FULL BODY PAINT

CARMEL MACCHIATO FULL BODY PAINT

CINNAMON SPICE FULL BODY PAINT

IMPORTANT-PLEASE READ: Information published within this brochure reflects product design, fabrication, material, components and specifications at the date of printing. If your vehicle was manufactured before this brochure was published may not have the same design, fabrication, materials, components and specification as represented in the brochure. If your vehicle was manufactured after this sales brochure was published the representations may not be accurate because, for product improvement reasons, we reserve the unilateral right, at any time, without prior notice, to make changes in product design, material, components and specifications. The date the brochure was published (i.e. "Julian date") is set forth on the last page of the brochure. IF CERTAIN INFORMATION PUBLISHED WITHIN THIS BROCHURE IS SIGNIFICANT TO YOUR PURCHASING DECISION, PLEASE CONSULT WITH YOUR SELLING DEALERSHIP TO CONFIRM THAT THE INFORMATION IS ACCURATE WITH RESPECT TO THE VEHICLE YOU ARE CONSIDERING PURCHASING. Photographs in the brochure may depict optional equipment or may only be available in certain floor plans. We reserve the right to make changes in prices and models and to discontinue models without notice or obligation. Components, appliances and the chassis may have been manufactured in a calendar year before the vehicle's designated model year. All capacities are approximate. The actual length of the vehicle may differ from that indicated in the brochure and to discontinue models without network and features and do not include optional features or equipment. Components, appliances and features may differ to conform to local codes. Due to EPA environmental restrictions, engine power and torque ratings may nodel year. The Motor Coach logo and its design are registered trademarks. Other products and companents and policinos, the colors depicted may not be exact match of the respective manufacturer. While the color of the motorhome's exterior and the linetic design are registered trademarks. Other products and companent may change

STANDARD FEATURES and **OPTIONS**

CHASSIS

- Freightliner XC Raised Rail Chassis
- ISB-XT 360-hp Cummins Engine
- with 800 ft lb of Torque • 6 Speed Allison MH-3000
- Automatic Transmission
- 22.5" Radial Tires with Aluminum Wheels
- Full Air Brakes with Auto Slack Adjusters
- Air-Ride Suspension
- Exhaust Brake
- Under-Hood Light
- Dual Fuel Fills
- Emergency Start Circuit • Full Width Stainless Stone Guard with
- ASTORIA Emblem • 10,000 lb Trailer Hitch
- One Touch Fully Automatic
- 4-Point Leveling Jacks

CONSTRUCTION & EXTERIOR

- Fiberglass Front and Rear Caps
- Tinted One Piece Windshield
- Black Framed Dual Pane Windows
- Full Body Paint with Gel Coat Wall Color Coordinated Awning
- Package Including Electric Entry Door Awning and Electric Patio Awning with Remote Control
- Slide Out Topper Awnings
- Fog Lights
- Full Basement
- Pass-Through Storage
- Rear Ladder

CONSTRUCTION & EXTERIOR OPTIONS

• Invisible Bra • Easy Slide Storage Tray

SCAN THE QR CODE WITH YOUR SMART PHONE

- **AUTOMOTIVE & COCKPIT**
- Night Privacy Shade Manual Side Day / Night Privacy Shades

- 6 Way Power Ultra Leather Reclining Driver and Passenger Seats
- Driver and Passenger Overhead Storage Cabinetry
- Front Mount Chrome Power Mirrors with Heat
- 3-Camera Back-up Monitor System with Audio
- Premium AM/FM Radio with In-Dash CD Player
- Electronic Cruise Control
- Air Horn
- Dash Fans
- Electric Step Cover

MULTIMEDIA

- 40" High Definition LCD
- Television in Living Area • 32" High Definition LCD Television in Bedroom
- (N/A 40BQ) • 26" High Definition LCD
- Television in Bedroom (40BQ Only)
- (2) 9" LCD Flip Down Monitor with DVD Player in Bunks (40BQ Only)
- Surround Sound Home Theater
- AM/FM Stereo /CD/DVD Player in Bedroom
- Satellite Dish Prep

MULTIMEDIA OPTIONS

- Television in Cockpit
- 32" High Definition LCD Television in Exterior Entertainment Center • Winegard High Definition
- Automatic Satellite Dish

INTERIOR

COPYRIGHT THOR MOTOR COACH, INC. © 2011 (12/2011)

- Solid Wood Raised Panel
- Range Cover, Sink Covers and Lavatory Countertop

- Tile Kitchen Backsplash
- Day / Night Roller Shades in Living Area & Bedroom
- Porcelain Tile Throughout
- Halogen Lighting Throughout
- Ultra Leather Expanding 'J' Lounge (36MQ & 40EX)
- (2) Euro recliners (40BQ & 40KT)
- Cantilever Buffet with Additional Storage
- and Two Chairs Queen Bed with Pillow Top
- Mattress (40BQ Only)
- King Bed with Pillow Top Mattress (N/A 40BQ)
- Bedspread with Throw Pillows
- Bunk Beds (40BQ Only)
- Fireplace (36MQ & 40EX)

INTERIOR OPTIONS

- Ultra Leather Sofa/Air Bed (STD 40BQ & 40KT)
- Ultra Leather Sofa/Air Bed with Ultra Leather Loveseat (40BQ & 40KT)
- Dream Dinette Booth Dinette with Wood Edge Table (N/A 40EX)
- Wardrobe IPO Bunk Beds (40BQ Only)
- Two Folding Chairs

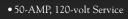
KITCHEN

- Refrigerator with In-Door Ice & Water Dispenser (N/A 40BQ)
- 1.1 cu ft Space Saver Microwave/ Convection Oven
- Single Lever Faucet with Sprayer

ELECTRICAL & PLUMBING

P.O. BOX 1486 • ELKHART, IN 46515 • CUSTOMER SERVICE: 877-855-2867 • SALES DEPARTMENT: 800-860-5658 • ASTORIARV.COM 📑 🖿 🚟

• (2) 20,000 BTU Ducted Electronic Ignition Furnace



- Onan 8.0 kW Quiet Diesel Generator
- 2000-watt inverter / 100-amp Converter
- (4) 6-volt Auxiliary House Batteries
- Battery Disconnect • Carbon Monoxide, Propane
- & Smoke Detectors Monitor Panel with Propane Readout
- 10-gallon Gas/Electric Water
- Heater with Electric Ignition
- Water Heater By-Pass Kit
- Stackable Washer and Dryer Prep
- Full Height shower with Door

• Skylight in Shower

• Foot Flush Porcelain

Toilet with Sprayer

and Holding Tanks

• E-Z Flow Water Panel

with Whole-House

ELECTRICAL & PLUMBING OPTIONS

• Stacking Washer and Dryer

• Energy Management System

RVIA

Go RVing

Water Filtration

• Exterior Shower

• Auto Gen Start

• (2) Heat Pumps

YOUR LOCAL TMC DEALER:

SP

Black Tank Flush

• Enclosed Heated Potable