$\begin{array}{c} M \ E \ R \ I \ D \ I \ A \ N \\ 2012 \end{array}$





THE REAL PROPERTY AND INC.



THIS IS LIVING

Itasca[®] proudly presents the 2012 Meridian.[®] Representing the best of more than fifty years of motor home innovation, the Meridian offers a host of SmartSpace[™] amenities and technologies to give you the best motor home experience possible.

Triple slideouts with a full-wall slide set the stage for roomy accommodations, while the 40U boasts a quad slideout with front-opposing slides in the lounge area. New innovations for 2012 are both gorgeous and functional. These include the Flexsteel[®] Euro recliner with built-in footrest (NA 36M), the BenchMark[®] dinette with extendable table and chairs (available 34Y) and the extendable sectional dinette (available 36M).

Of course, it helps when you start with one of the best foundations in the industry: the Maxum[®] chassis. Designed for maximum performance and storage, it's a premier diesel pusher experience exclusively found in Winnebago Industries[®] motor coaches (Freightliner[®] XCS Chassis 34Y).

Luxury. Comfort. Affordability. It can all be yours in the new 2012 Itasca Meridian.



DESIGNED FOR ENTHUSIASTS

Owners love their Itasca motor homes, and with good reason. The RV Dealers Association annually bestows the Quality Circle Award based on dealer ratings to manufacturers that provide exceptional products, service and support. Only one manufacturer has received this award for sixteen consecutive years: Winnebago Industries,^{*} proud manufacturer of the Itasca Meridian.

Why Meridian?

- Unmatched performance of Maxum Chassis (36M, 40U, 42E) or Freightliner XCS Chassis (34Y)
- Full-wall slideouts and quadslideout floorplans
- Corian[®] countertops
- MCD American Duo[®] solar/ blackout roller shades
- BIG shower (40U, 42E)
- Rest Easy[®] extendable sectional sofa (40U, 42E)
- Available full-width slideout storage tray (36M, 40U, 42E)
- Available BenchMark dinette w/extendable table and chairs (34Y)
- Available extendable sectional dinette (36M)
- TrueAir® Maximum Comfort A/C
- Private master bath and guest bath (42E)



KICK BACK AND RELAX

You've been busy; now it's time to enjoy yourself with the help of accent rope lighting, a soft vinyl ceiling, MCD American Duo solar/blackout roller shades, and luxurious Ultraleather.™

Picture yourself curled up in the Rest Easy sectional sofa (40U, 42E) watching the 40" LCD TV positioned above the available fireplace. The new Flexsteel Euro recliner with built-in footrest and pullout table is a great spot for putting up your feet and relaxing.

Enjoy awesome video and audio clarity with the available Blu-Ray

home theater system. The standard home theater sound system comes with a DVD player and HD video selection system, so you can catch your favorite movies on any of the coach's TVs.

Perhaps you see yourself enjoying conversation with friends on the dual couches of the 36M, with the Rest Easy lounge with extendable ottoman. Available dual LCD TVs ensure that no matter where you sit, you'll have a great view.

The 34Y brings the available Rest Easy sofa, the BenchMark

dinette, and Euro recliner to the lounge, coupled with the cab seats that swivel to offer plentiful seating for everyone. A 32" LCD TV located above the cab provides an excellent place for movies and entertainment.



Goltasca.com is your resource for web-exclusive content and all the details you can't fit in a brochure!

ALL THE COMFORTS OF HOME

With Corian countertops, a three-burner range top and four-door refrigerator/freezer, the Meridian kitchen is so well outfitted, you won't miss a step when preparing a quick snack or an elegant meal. Cabinetry comes in three available finishes: Honey Cherry, Forest Cherry, or our new Coffee-Glazed Vienna Maple. The microwave oven (34Y) and microwave/convection oven (36M, 40U and 42E) both include an exterior vented range fan.

Storage is plentiful, and the pull-out island with three large drawers is a welcome addition (NA 34Y). Ready for a cool drink? The Meridian offers a water filtration system standard with a separate cold water kitchen faucet. The filter system also supplies the ice and water dispenser in the available French door refrigerator/freezer.

A buffet with extending dining table and chairs is standard in most models. The 34Y boasts the BenchMark dinette, with its cushioned comfort hiding easy-to-access storage. Or choose the extendable dining table and buffet with a retractable 40" TV built right in.



The French door refrigerator, available on the 36M, 40U and 42E, features a pull-out freezer drawer and ice/water dispenser and comes with a 2,800 watt inverter and two additional house batteries.



G O O D B Y E , S H E E P

Counting sheep becomes a thing of the past once you step inside the spacious and well-appointed bedroom. The standard queen bed with innerspring mattress is stylishly wrapped in designer fabrics and comes with pillows and shams. For those seeking greater sleeping flexibility, the ldeal Rest® Digital Comfort Control mattress may be just the ticket, and comes standard on the 42E. The 42E also comes standard with a power bed for even more adjustable comfort. A generously sized wardrobe and large chest of drawers provides plenty of room for your clothing and accessories.

Enjoy a movie in bed on the 26" HDTV (32" in the 40U), or listen to the available bedroom stereo system (NA 42E), complete with CD/ DVD player, alarm clock, AM/FM radio, iPod/ MP3 input, and headphone jack.

MCD American Duo solar/blackout roller shades, coupled with the available ceiling fan and Winnebago Industries' TrueAir Maximum Comfort A/C, provide optimal climate control so you will get the best night's rest possible.





Bring more with you in the beautiful and plentiful cabinetry.



No more vying for the dryer at the local laundromat. The available stackable washer and dryer provides you the flexibility to have whatever you want to wear, whenever you want to wear it (washer/dryer combo 34Y).



KING OF THE ROAD

With seats wrapped in premium Ultraleather, the cab is a sublime blend of stylish comfort and modern technology. You will command the road from your power seat with the TRW tilt/telescoping steering column with adjustable foot pedal. Your passenger will enjoy a power seat and convenient footrest (standard 36M, 40U, 42E available 34Y).

The RV Radio comes standard with its vivid 6.5" LCD touch screen where you will manage the AM/FM stereo, MP3 input, weather band and CD player, and it serves as the rearview and

sideview monitor as well. If you opt for the Infotainment Center with GPS, you will enjoy a 7" LCD touch screen which is viewable from both the driver and passenger seats easily.

Music connoisseurs may choose to add Sirius[®] Satellite radio, which pipes in more than one hundred stations for your listening pleasure. You will also get to take advantage of the iPod interface connector.



A 7" LCD monitor, viewable by both driver and passenger, is part of our available Infotainment Center, which includes GPS, voice guidance, two remotes, and Bluetooth[™] compatibility.

DISCOVER THE DIFFERENCE

The difference is in the details. Explore the exceptional features and technologies that go into making Itasca motor homes simply the best.





With our smoothly retracting **MCD American Duo Solar/Blackout Roller Shades** you can control just how much light and privacy you want-no matter the time of day.



No worries with the **Extendable Sectional Dinette** (36M). Retracted it provides seating for two, it easily expands to seat four and quickly converts into a comfortable bed.




Sectional seating is a great way to maximize your seating area, and we do it in style with our **Rest Easy Extendable Sectional Sofa** in plush Ultraleather, which comfortably seats up to six (40U, 42E).



The **Powered MCD American Duo Solar/Blackout Shades** on the windshield act as a sunvisor while you drive, and control your light and privacy when parked.



An easy access LP Gas Accessory Valve is perfectly placed for grilling by the patio.



The lowered-rail design of our Maxum chassis has resulted in up to 218 cubic feet of exterior storage, which is incredibly easy to access with the available full-width **Sildeout Storage Tray** (36M, 40U, 42E).



Spend more time outside enjoying the 32" LCD HDTV (LED HDTV on 42E) on the available Exterior Entertainment Center.



The **Rest Easy Multi-Position Lounge** is a sofa, a lounger and a bed at the touch of a button (34Y, 36M). It's another feature that takes advantage of Itasca's SmartSpace philosophy.

CHOOSE YOUR CHASSIS



The Maxum chassis harnesses Winnebago Industries' SuperStructure® philosophy in tandem with the Freightliner XCL chassis. The Meridian 36M, 40U and 42E tag-axle ride on the Maxum chassis; its lowered rail design provides a lower center of gravity for improved ride and handling with up to 218 cubic feet of exterior storage. On the road, you'll get:



THE LEADER AT EVERY TURN

The Meridian 34Y is built exclusively on the Freightliner XCS chassis, which was created specifically for diesel pusher motor home applications. Here's what you'll experience:

- 27,910-lb. GVWR
- 340-hp Cummins ISB 6.7L turbo-charged diesel engine
- Allison 2,500 MH 6-speed automatic transmission

- 32,350-lb. GVWR (36M)
- 34,320-lb. GVWR (40U)
- 44,320-lb. GVWR (42E)

BOTH

- 360-hp Cummins[®] ISB 6.7L turbo-charged diesel engine (36M)
- 380-hp Cummins ISC 8.3L turbo-charged diesel engine (40U)
- 400-hp Cummins ISL 8.9L turbo-charged diesel engine (42E)
- Allison[®] 3,000 MH 6-speed automatic transmission

EXCEPTIONAL

• TRW tilt/telescopic steering column

• NeWay front and rear air suspension

10.000-lb, hitch (34Y, 36M, 40U)

OFFERINGS

• Up to 55 degree wheel cut

• 15,000-lb. hitch (42E)

• Engine exhaust brake

INCLUDE:

Winnebago Industries has teamed with Freightliner to offer two exceptional chassis perfectly suited to the Itasca Meridian, ensuring superior handling and an incredibly smooth ride.

No matter which model you choose,

you will benefit from Freightliner's

Service Network, which is second to

none with over 400 locations in the

U.S. and Canada, many open 24/7.

SET YOUR COORDINATES TO MAXIMUM COMFORT

TrueAir Maximum Comfort A/C raises the bar on RV air-conditioning, employing next-generation technology to provide unparalleled climate control and comfort:



- Up to three high-efficiency, low-profile roof-mount cooling units deliver unsurpassed cooling power (two on 34Y and 36M)
- D-shaped formed ductwork optimizes airflow
- Dual-zone thermostat offers precision cooling
- Infinitely adjustable ceiling vents provide finite control

For complete details on the new TrueAir Maximum Comfort A/C, visit the key features section at **Goltasca.com.**

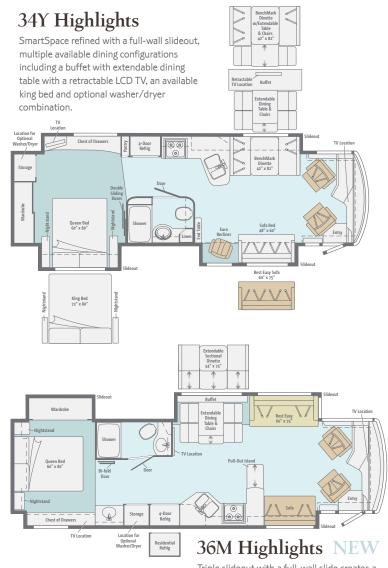


Goltasca.com is your resource for web-exclusive content and all the details you can't fit in a brochure!

ER 1313-YERY TURN"

FLOORPLANS & SPECIFICATIONS

Dimensions shown are for sleeping space only and may vary due to styling differences. Dashed lines denote overhead storage areas. Floorplans and specifications are also available online at **Goltasca.com**.



Triple slideout with a full-wall slide creates a large bedroom with vanity, great lounge area with dual sofas, and two excellent, extendable dining options to choose from.



40U Highlights

Quad slideout creates three distinct living areas with optional fireplace and Rest Easy extendable sectional sofa, extendable dining table and available French door residential refrigerator in the kitchen area, and a generous bedroom with available king bed.

> King Bed 72" x 80"

42E Highlights NEW

Triple slideout with full-wall slide creates space galore with a guest bath mid coach and generous master bath in the rear. Feel at home in a great kitchen with pull-out island and buffet with extendable dining table, a comfortable lounge with Rest Easy extendable sectional sofa and a power bed.





Experience the Meridian in action—take a virtual tour at Goltasca.com.

Chassis

Freightliner® XCS Chassis 340-hp Cummins® ISB 6.7L turbo-charged diesel engine (34Y)

Maxum® Freightliner Chassis 360hp Cummins ISB 6.7L turbo-charged diesel engine (36M)

Maxum Freightliner Chassis 380-hp Cummins ISC 8.3L turbo-charged diesel engine (40U)

Maxum Freightliner Chassis 400-hp Cummins ISL 8.9L turbo-charged diesel engine (42E)

Allison® 6-speed automatic 2500 MH transmission (34Y)

Allison 6-speed automatic 3000 MH transmission (36M, 40U, 42E)

Information display center

Rear radiator

NeWay[®] front and rear air suspension

160-amp. alternator

Air brakes w/ABS

Engine exhaust brake

Quick-connect air connection w/manual shut off

Automatic hydraulic leveling jacks 7-pin trailer wiring

Trailer Hitch⁶ 10,000-lb. drawbar/500-lb. maximum vertical

tongue weight (34Y, 36M, 40U) **Trailer Hitch**⁶ 15,000-lb.

drawbar/1,500-lb. maximum vertical tongue weight (42E)

Stainless steel wheel liners (34Y) Stylized aluminum wheels (36M, 40U, 42E)

Cab Conveniences

Cab Seats armrests, lumbar support and multi-adjustable slide/recline/ swivel

Power driver seat

Power passenger seat (36M, 40U, 42E)

Passenger seat w/footrest (36M, 40U, 42E)

RV Radio[®]/Rearview Monitor

System 6.5" LCD touch screen, CD player, weather band, remotes, iPod/ MP3 input, rearview color camera and sideview camera system

Cruise control

12-volt powerpoints

Powered step-well cover

Powered MCD American Duo® solar/blackout roller shades (front windshield)

Defroster fans

MCD American Duo solar/blackout roller shades (driver and passenger windows) Chassis/house battery radio power switch

Power mirrors w/defrost and turn signal indicator TRW tilt/telescopic steering column w/foot actuated pedal Map lights Power door lock w/remotes

C.B. wire prep

Optional Equipment Infotainment Center/GPS 7" touch screen monitor w/split screen function, turn-by-turn voice guidance, rear and sideview cameras, Bluetooth, AM/FM/CD/DVD player, remotes, iPod interface connector, USB connection, Sirius® satellite ready Sirius satellite radio w/6-month complimentary subscription and iPod interface connector Power passenger seat (34Y) Passenger seat w/footrest (34Y)

Interior

32" LCD HDTV (front overhead)(NA w/retractable 40" TV/buffet/dining table and chairs option) (34Y) 40" LCD HDTV (mid-coach) (36M,

40U, 42E) Home Theater Sound System FM/

CD/DVD player, auxiliary and iPod inputs, amplifier, receiver, 5 speakers and subwoofer Satellite system ready

Digital HDTV amplified antenna system

HD video selection system Key-activated slideroom master lock switch

Mini blind (40U bath)

MCD American Duo solar/blackout roller shades (lounge, dinette and bedroom)

Soft vinyl ceiling Vinyl tile flooring (34Y) Ceramic tile flooring (36M, 40U) Polished porcelain tile flooring (42E) Accent rope lighting OnePlace[®] systems center Tinted dual-glazed/thermoinsulated/flush-mounted coach windows

Powered ventilator fan (bath 36M, 40U, 42E)

Powered ventilator fan (galley)

Optional Equipment Combination washer/dryer (34Y) Stacked washer and dryer (36M, 40U, 42E)

Electric fireplace (40U, 42E) King-Dome® HD-ready in-motion satellite dish w/dual LNB King-Dome automatic satellite dish w/dual LNB 32" LCD HDTV (front overhead)

(36M) Retractable 40" LCD HDTV, buffet, dining table and chairs (NA w/32" front overhead TV) (34Y) Blu-Ray home theater system

Polished porcelain tile flooring (36M, 40U) (mandatory after 9/1/2011) Powered ventilator fan (bath 34Y)

Kitchen

Corian® countertops and backsplash 4-door refrigerator/freezer w/icemaker

Microwave oven w/vented range fan (34Y)

Microwave/convection oven w/vented range fan (36M, 40U, 42E)

3-burner Amana® range top w/storage below

Corian range and sink covers

Filtration system w/separate cold water faucet

Optional Equipment

Microwave/convection oven w/vented range fan (34Y) 3-burner Amana range w/oven Residential stainless steel Maytag[®] French door refrigerator w/ice/ water dispenser and bottom freezer drawer (w/2,800-watt inverter and 2 additional 12-volt coach batteries) (36M, 40U, 42E)

Bath

Corian countertop and backsplash Handheld showerhead Textured glass shower door Skylight Porcelain toilet Area rug (42E)

Bedroom

26" LED HDTV (36M, 42E) **26" LCD HDTV** (34Y) **32" LCD HDTV** (40U)

Queen bed w/innerspring mattress (34Y, 36M, 40U)

Powered queen bed w/Ideal Rest* Digital Comfort Control mattress w/remotes (42E)

Bedspread, pillows, and pillow shams

Optional Equipment

Powered king bed w/ldeal Rest Digital Comfort Control mattress w/remotes (42E) King Ideal Rest digital comfort control mattress w/remotes (34Y, 40U)

King bed w/innerspring mattress (34Y, 40U) Queen Ideal Rest Digital Comfort

Control mattress w/remotes (34Y, 36M, 40U) Stereo System AM/FM stereo, CD/DVD player, alarm clock, iPod/ MP3 input, headphone jack, speakers

(NA 42E) Ceiling fan

Exterior

Powered patio awning w/wind sensor

KeyOne[®] lock system Porch lights

Powered entrance awning

Lighted storage compartments Driver's-side docking/service light

Lighted stepwell Storage containers w/lids (4)

(36M, 40U, 42E) Removable flooring panels in main

storage bay (36M, 40U, 42E) Automatic entrance steps

Auxiliary side lamps

Ladder Rear mud flaps (36M, 40U, 42E) Full-width mudguard (36M, 40U, 42E)

Lower front protective mask

Optional Equipment Entertainment Center 32" LCD HDTV, AM/FM stereo, speakers, DVD player w/remote (34Y, 36M, 40U) Entertainment Center 32" LED HDTV (42E)

7' folding step ladder (36M, 40U, 42E)

Slideout storage compartment tray (36M, 40U, 42E)

Heating & Cooling System

TrueAir[®] Maximum Comfort A/C, 13,500 BTU (2 cooling units 34Y, 36M; 3 cooling units 40U, 42E) A/C heat pumps (2 heat pumps 34Y,

36M, 42E; 3 heat pumps (2 heat pumps 3-36M, 42E; 3 heat pumps 40U)

blower (34Y, 36M) **35,000 BTU primary furnace** (40U,

42E)

25,000 BTU secondary furnace (42E)

20,000 BTU secondary furnace (40U)

Electrical System

Full-coach water filtration system

LPG accessory connection (patio

Heated holding-tank compartment

LP. smoke and carbon monoxide

10 BC fire extinguisher

Ground fault interrupter

High-mount brake lamps

12-month/15,000-mile basic

36-month/36.000-mile limited

10-year limited parts-and-labor

1 The height of each model is measured to the top of

the tallest standard feature and is based on the curb

weight of a typically equipped unit. The actual height

of your vehicle may vary by several inches depending

on chassis or equipment variations. Please contact

2 Meridian floorplans feature a wide-body design -

over 96." In making your purchase decision, you

should be aware that some states restrict access on

some or all state roads to 96" in body width. Before

making your purchase decision, you should confirm

the road usage laws in the states of interest to you.

3 The load capacity of your motor home is designated

use all available space when loading your motor

5 Capacities shown are tank manufacturer's listed

6 Actual towing capacity is dependent on your

water capacity (W.C.). Actual filled LP capacity is

80% of listing due to overfilling prevention device on

particular loading and towing circumstances which

Operator's Manual of your vehicle for further towing

8 See your dealer for complete warranty information.

Winnebago Industries'® continuing program of product

improvement makes specifications, equipment, model

Comparisons to other motor homes are based on the

most recent information available at printing.

availability, and prices subject to change without notice.

Not all items available in combination. See dealer

includes the GVWR, GAWR, and GCWR, as well

as adequate trailer brakes. Please refer to the

by weight, not by volume, so you cannot necessarily

4 Capacities are based on measurements prior to tank

installation. Slight capacity variations can result due

Warranty⁷

warranty on structure⁸

warranty on roof skin⁸

your dealer for further information.

LP tank w/gauge

area)

Safety

Seat belts

detectors

Fog lamps

warranty⁸

home.

tank.

information

NA Not Available

for details.

to installation applications.

7 See separate chassis warranty.

Service Center lighted, cable input, 50-amp. power cord, QuickPort,[®] shoreline/generator automatic changeover switch, portable satellite hookup

1,000-watt inverter w/remote panel (34Y)

2,000-watt inverter/charger w/remote panel (2,800-watt w/optional French door refrigerator) (36M, 40U, 42E)

6.000-watt Cummins Onan® Quiet

8,000-watt Cummins Onan Quiet

Cummins Onan Energy Command[™]

automatic generator start system

80-amp. converter/charger (34Y)

2 Deep-cycle Group 31 marine/RV

4 Deep-cycle Group 31 marine/RV

AGM batteries (6 batteries w/

optional French door refrigerator)

Battery disconnect system (coach

PowerLine® energy management

Automatic dual-battery charge

Solar panel battery charger (NA

Exterior TV jack and AC duplex

Optional Equipment

Cummins Onan Energy Command

automatic generator start system

8,000-watt Cummins Onan Quiet

Plumbing System

hookup w/diverter fill, fresh water

20' sewer hose (36M, 40U, 42E).

On-demand water pump

drain, drainage valves, exterior wash

station w/pump switch, holding-tank

flushing system, 10' sewer hose (34Y),

QuickPort, QuickConnect® (36M, 40U,

10-gallon water heater 110V/LP gas

TrueLevel[™] holding-tank monitoring

Winterization Package water heater

bypass valve and siphon tube

Service Center pressurized city water

Diesel generator (34Y)

Chassis battery charger/maintainer

AC/DC electrical distribution

Diesel generator (36M, 40U, 42E)

Diesel[™] generator (34Y)

(36M, 40U, 42E)

batteries (34Y)

(36M, 40U, 42E)

and chassis)

system

control

42E)

(34Y)

42E), lights

w/motoraid

system

system

Auxiliary start circuit

Weights & Measures	34Y	36M	4 0 U	42 E
Length	35'	36'8"	40'8"	42'11"
Exterior Height ¹	12'8"	12'9"	12'10"	12'11"
Exterior Width ²	8'5.5"	8'5.5"	8'5.5"	8'5.5"
Exterior Storage ³ (cu. ft.)	126.7	181.3	218.0	197.0
Awning Length	16'	20'	14'6"	20'
Interior Height	7'	7'	7'	7'
Interior Width	8'0.5"	8'0.5"	8'0.5"	8'0.5"
Freshwater Capacity w/Heater ⁴ (gal.)	96	102	102	102
Holding Tank Capacity - Black/Gray ⁴ (gal.)	53/80	46/60	63/61	71/51
LP Capacity ⁵ (gal.)	28	28	28	28
Fuel Capacity (gal.)	90	100	100	100
GCWR ⁶ (lbs.)	33,000	42,350	44,320	59,320
GVWR (lbs.)	27,910	32,350	34,320	44,320
GAWR - Front (lbs.)	10,410	12,350	14,320	14,320
GAWR - Rear (lbs.)	17,500	20,000	20,000	30,000
Wheelbase	208"	228"	276"	279"

TAKE A TOUR



We're proud of our processes, state-of-the-art facilities and the people who make Winnebago Industries number one. We invite you to visit our complex in Forest City, Iowa, for a first-hand look at the dedication and technology behind every motor home we build.

NO SHORTCUTS – NO COMPROMISES


The crowned, one-piece **fiberglass roof** is backed by a 10-year limited parts-and-labor roof skin warranty. Fiberglass offers superior strength and durability over less attractive rubber roofs found on so many competitive models that can streak and degrade over time.

Durable, lightweight **Thermo-Panel®** sidewalls combine fiberglass, high-density block-foam insulation and the inner wall surface with aluminum support structures.

Metal substructures secure cabinets and appliances to add safety and stability.

An **electrodeposition coating** helps protect critical steel components.

Specially engineered **interlocking joints** connect the floor, sidewalls and roof into a cohesive unit.









You can compare features. You can compare styles. But when it comes to quality construction, there is no comparison. Only motor homes manufactured by Winnebago Industries harness the legendary strength and durability of our SuperStructure^{*} construction process—a process we've been perfecting for more than 50 years.

SuperStructure means a solid framework, steel and aluminum substructures and components built in-house to our exacting standards. It means managing each detail to ensure the integrity and quality of every coach. It means barcoding parts to save time and frustration during service and running every coach through a high-pressure leak test before it leaves the factory.

Where other manufacturers cut corners, SuperStructure ensures the features you can't see are treated with the same care as the ones you can. When you buy an Itasca motor home, you are getting a coach that is built for you—and built to last.

EXTERIORS

Six full-body paint styles help you stand out from the crowd.



Dark Cherry FULL-BODY PAINT





Hot Silver FULL-BODY PAINT



Your choice from three fabric collections and three wood finishes makes it easy to find a Meridian that perfectly suits your style. Select Ultraleather™ furniture for a soft leather feel that is exceptionally durable and easy to clean.

Athena Sumptuous textures in classical natural tones

DÉCOR





Accent







Countertop

Main

Ultraleather

Tranguil Traditional patterns and stripe detail invite relaxation

Putty

Ultraleather

Carpet

Carpet

Night Sky Wall Board Corian Countertop

Sashay



Sandalwood FULL-BODY PAINT



Light Driftwood FULL-BODY PAINT




Cool Gray FULL-BODY PAINT



Bedspread





Fabrics and carpets may change without notice or obligation.

DON'T MISS OUT



Caravans, rallies, local and state events, and exclusive RV travel benefits can all be yours as a WIT Club member—and you can meet like-minded folks that possess the same enthusiasm for traveling this great nation of ours. It's a wonderful way to make your Meridian a way of life. Learn more about the Winnebago-Itasca Travelers Club at WITclub.com.

- Members enjoy:
- Caravans and Rallies
- Local and State Group Activities
- RV Travel Benefits

COMMITTED TO SERVICE

We back our motor homes with best-in-class support both before and after the sale:





hours

network

TripSaver Fast Track Parts

guarantees that in-stock warranty parts ship directly

to your dealer within 24

National dealer service

- 12-month/ 15,000-mile basic limited warranty
- 36-month/36,000-mile limited warranty on structure
- 10-year standard limited parts-and-labor roof skin warranty
- Complimentary 24-hour roadside assistance program
 - RV Technical Assistance Hotline
 - RV Service Appointment Assistance
 - Emergency Trip Interruption
 - Emergency Message Service
 - Nationwide Trip Routing
 - Fee-Free Travelers Cheques



NYSE: WGO

Goltasca.com



THE MOST RECOGNIZED NAME IN MOTOR HOMES*

For Sales and Service Information Contact:

Four simple questions to ask *before* you buy.

visit BetterBuiltRVs.com

©2011 Winnebago Industries, Inc. Printed in USA