EXTERIORS AND DÉCOR

STANDARD DELUXE GRAPHICS





Charcoal

AVAILABLE EXTERIOR ACCESSORY PACKAGE

Featuring polished stainless steel grill bar covers and rocker panel trim.



Charcoal



Dark Cherry



Dark Cherry

FUSION



Woodpecker Ultraleather

Carpet



Vinyl



Matterhorn Corian Countertop




Sunset Cherry

METRO









Cocoa Ultraleather

Carpet

Night Sky Corian Countertop



DON'T MISS OUT





Caravans, rallies, local and state events, and exclusive RV travel benefits can all be yours as a WIT Club member – and you can meet like-minded folks that share your enthusiasm for traveling this great nation of ours. It's a great way to make your Era a way of life. Learn more about the Winnebago-Itasca Travelers Club at WITclub.com.

- Members enjoy:
- Caravans and Rallies
- Local and State Group Activities
- RV Travel Benefits

COMMITTED TO SERVICE

We back our motor homes with best-in-class support both before and after the sale:



- 12-month/15,000-mile basic limited warranty
- Complimentary 24-hour roadside assistance program
 - RV Technical Assistance Hotline • RV Service Appointment Assistance

 - Nationwide Trip Routing
 - Fee-Free Travelers Cheques



- TripSaver Fast Track Parts guarantees that in-stock warranty parts ship directly to your dealer within 24 hours
- National dealer service network
- Emergency Message Service



EraRV.com

Visit us on the web for more information on all of our motor homes, the latest product updates and a host of web-exclusive content.

C Q. Goog

Rolling Footage



NAME IN MOTOR HOMES

For Sales and Service Information Contact:

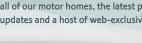
©2011 Winnebago Industries, Inc. Seat belts are your most important hookup. Always buckle up.

Printed in USA

Era Motor Homes

► ● ● + W http://www.erarv.com/ **Featured Info** 2012 Era





THE MOST RECOGNIZED

EraRV.com

NYSE: WGO



2012



FREEDOM. FLEXIBILITY. FUN.











The Era is the nimble, fuel-efficient, easy-to-drive fun machine other Class B motor homes wish they could be. Leveraging the full capabilities of the Mercedes-Benz[®] Sprinter 3500 chassis with its Mercedes-Benz turbo-diesel engine and dual rear wheels, the Era takes you on fuel-efficient adventures you never thought were possible in a full-featured motor home. This is our SmartSpace[™] philosophy's finest hour. This is the 2012 Era from Winnebago Industries.

WHY ERA?

- Mercedes-Benz diesel engine
- Enhanced storage
- Available exterior accessory package
- 7 belted positions for seating flexibility
- 4 child seat tether anchors
- Powered sofa
- Ultraleather[™] Companion seats
- 11,030-lb. GVWR

THE MORE YOU LOOK, THE MORE YOU FIND

The Era offers the freedom and flexibility today's generation of RV enthusiasts demand. Several features are more than they appear, including a powered sofa with three belted positions that expands to create a spacious bed and a 22" LED LCD HDTV that extends and swivels 180° to be seen from the front and rear of the motor home. The cab seats and companion seats also swivel to face each other while you enjoy a nice meal on the removable pedestal table.

Corian countertops set the stage in the in-line galley with a surprising amount of prep space. Contemporary cabinetry with stainless steel hardware adds to the feel and maximizes available storage. Glass covers expand your countertop space when the range and sink are not in use. A microwave oven, refrigerator/freezer and an available cold-water filtration system round out the galley.

Whether you are making dinner, relaxing or cruising down the highway, you will enjoy outstanding sound from the coach stereo system with CD/DVD player. The RV Radio[®] with incorporated rearview monitor system comes standard and you can add the Sirius[®] Satellite Radio for even more digital entertainment. Add the Infotainment Center/GPS for a 7" touch screen monitor that will keep you on course no matter where your dreams take you.





A convenient three-compartment soap dispenser built right into the shower is designed with the frequent traveler in mind.

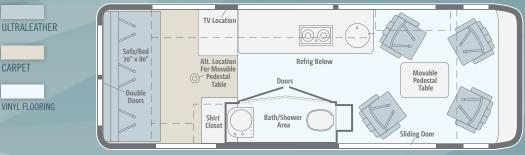


Large rear doors open 270° for loading larger items into storage areas above and below the



The **powered** sofa is large enough for three belted passengers and folds down into a 70" x 80" bed at the press of a button.





70X FLOORPLAN



70X

Weights & Measures

9	
Length	24'1"
Exterior Height ¹	9'11"
Exterior Width	6'4"
Awning Length	13'
Interior Height	6'3"
Interior Width	5'10"
$\label{eq:Freshwater Capacity w/Heater^2 (gal.)} Freshwater \ Capacity \ w/Heater^2 \ (gal.)$	30
$\label{eq:Holding Tank Capacity} {\sf Holding Tank Capacity} - {\sf Black}/{\sf Gray}^2 \; ({\sf gal.})$	10/22
LP Capacity ³ (gal.)	16
Fuel Capacity (gal.)	26.4
GCWR ⁴ (lbs.)	15,250
GVWR (lbs.)	11,030
GAWR – Front (lbs.)	4,410
GAWR – Rear (lbs.)	7,720
Wheelbase	170"

Mercedes-Benz® Sprinter Chassis

- 3.0L Mercedes-Benz 6-cylinder, 188-hp, turbo-diesel engine
- 5-speed automatic tip-shift transmission
- 4-wheel ABS brakes
- 180-amp. alternator
- Stainless steel wheel liners

Trailer Hitch⁴: 5,000-lb. drawbar/500-lb. maximum vertical tongue weight

7-pin wiring connector

Optional Equipment Stylized aluminum wheels

Cab Conveniences

RV Radio[®]/Rearview Monitor System: 6.5" LCD touch screen, CD player, weather band, satellite ready, remote, iPod/MP3 input, rearview color camera

Chassis/coach battery radio power switch

Cab Seats: armrests, adjustable lumbar support, adjustable headrest and slide/swivel/recline

Cruise control

Power steering w/tilt wheel

Power mirrors w/defrost and turn signal Power door locks w/remote Power windows 12-volt powerpoints Sunvisors Built-in pleated, sliding front window blinds

Curtains for cab door windows

Appliqué package

Optional Equipment

Infotainment Center/GPS: 7" touch screen monitor w/split screen function, turn-by-turn voice guidance, rear camera, Bluetooth,[™] AM/ FM/CD/DVD player, remote, iPod interface connector, USB connection, satellite ready

Sirius[®] Satellite radio: w/complimentary 6-month subscription, iPod interface connector

Interior

22" LED LCD HDTV Jack Digital HDTV antenna

Stereo System: AM/FM, CD/DVD player, remote MCD American Solo® blackout roller shades Soft vinyl ceiling LED Ceiling lights Tinted windows Powered ventilator fan (kitchen) Powered roof vent (bath) Powered sofa/bed Removable companion seats w/swivel and slide Systems monitor panel

Optional Equipment

Removable storage cabinet

Gallev

Corian[®] Solid-surface countertop Microwave oven 2-burner range top w/glass cover Refrigerator/freezer

Stainless steel sink w/folding faucet and glass cover

Optional Equipment

Water filtration system (cold water)

Bath

- Shower w/wall surround, bath cabinet and 3-compartment soap dispenser Flexible showerhead
- Tiexible shower nead
- Shower curtain
- Stainless steel sink

Exterior

Porch light Running boards, rocker trim w/mud guard Rear mud guards

Optional Equipment

Patio awning

Exterior Accessory Package: polished stainless steel grill bar covers, polished stainless steel rocker panel trim

Heating & Cooling System

- 16,000 BTU furnace
- 13,500 BTU high-efficiency roof A/C

Optional Equipment A/C heat pump

Electrical System

AC/DC load center/converter Auxiliary start circuit Group 31 deep-cycle battery (AGM maintenance free) Coach battery disconnect system Dual battery charge system Generator prep kit 45-amp. converter/charger 30-amp. power cord Exterior TV jack Exterior AC/DC receptacles

Optional Equipment

2,500-watt Cummins Onan® MicroQuiet[™] LP generator

Plumbing System

6-gallon 110V/LP water heater w/Energy Management System (EMS)

Exterior Service Center: city water hookup/tank diverter valve, drainage valves, 12' sewer hose w/shut-off valve and exterior wash station

TrueLevel[™] holding-tank monitoring system

Winterization Package: water heater bypass valve and siphon tube

- On-demand water pump
- 12-volt macerator sewage pump
- Permanent-mount LP tank w/gauge

Safety

Dual airbags

Seat belts

 $\begin{array}{l} \mbox{Child seat tether anchors (sofa and companion seats)} \end{array}$

- LP, smoke and carbon monoxide detectors
- 10 BC fire extinguisher
- Ground fault interrupter
- Daytime running lamps
- Fog lamps
- High-mount brake lamps

Warranty⁵

12-month/15,000-mile basic warranty⁶

- I The height of each model is measured to the top of the tallest standard feature and is based on the curb weight of a typically equipped unit. The actual height of your vehicle may vary by several inches depending on chassis or equipment variations. Please contact your dealer for further information.
- 2 Capacities are based on measurements prior to tank installation. Slight capacity variations can result due to installation applications.
- 3 Capacities shown are tank manufacturer's listed water capacity (W.C.) Actual filled LP capacity is 80% of listing due to overfilling prevention device on tank.
- 4 Actual towing capacity is dependent upon your particular loading and towing circumstances, which includes the GVVR, GAVR and GCWR as well as adequate trailer brakes. Please refer to the Operator's Manual of your vehicle for further towing information.
- 5 See separate chassis warranty.
- 6 See your dealer for complete warranty information.
- Not all items available in combination. See dealer for details.

Winnebago Industries¹⁰ continuing program of product improvement makes specifications, equipment, model availability and prices subject to change without notice.