





EXTERIOR



Multiple floorplan options and generous slide-outs allow you to choose a Aluma-Lite Class A with generous living space in a configuration that's perfect for your family's needs.

EXTERIOR FEATURES

- A Mega storage compartments with thick slam-latch side-hinged doors
- Optional exterior entertainment center
- Automatic electric entrance step
- Optional 3-color full-body paint
- Optional deluxe power heated exterior mirrors
- Optional back-up monitor with side-view cameras
- G Front and rear fiberglass caps with one-piece windshield
- Only 95.5" wide
- Low profile exterior (only 11' 0" to top of AC unit)





Holiday Rambler is redefining "family time" with its unwavering reputation for value and affordability. This year you'll find more family-friendly functionality, stylish details

The Aluma-Lite Class A is no exception, with a kitchen full of beautiful details, including new style cabinet doors and drawers in Newport Cherry and Fulton Cherry finishes, accent wall paneling, molded laminate countertops with stainless steel sinks, a handy kitchen countertop extension, and a full-height wire roll-out pantry.

In the kid-friendly bath,

there's linoleum flooring, a stainless steel sink, shower with glass door and plenty of storage.

(Pictured: 32PBS)





NEWPORT CHERRY (STANDARD)

STYLE OPTIONS



FULTON CHERRY

CITYSCAPE





STANDARD GRAPHICS PACKAGE (Vinyl Graphics)



OPTIONAL GRAPHICS PACKAGE (Full-Body Paint: Canyon)

STERLING





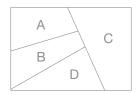
OPTIONAL GRAPHICS PACKAGE (Vinyl Graphics with Partial Paint)



OPTIONAL GRAPHICS PACKAGE (Full-Body Paint: Outback)



OPTIONAL GRAPHICS PACKAGE (Full-Body Paint: Shiraz)



A. BEDSPREAD B. SOFA C. ACCENT D. LINOLEUM

Note: colors depicted are a reasonable representation though they may not be an exact match of the actual colors due to variances in processing and production.

MAKE IT HOME.

The Aluma-Lite Class A offers a selection of styles and combinations for interior décor, cabinetry and exterior graphics, including standard vinyl graphics, optional deluxe partial paint with vinyl graphics or three-color full-body paint with painted graphics. Designed to make your family feel at home... even when you're away from

WARRANTIES

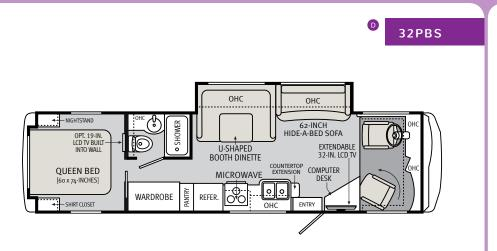
Enjoy your next RV adventure with the peace of mind that comes with a 12 month/24,000 mile basic limited warranty; and a 5 year/50,000 mile limited structural warranty. Review your coach's limited warranty in full for complete terms and conditions.

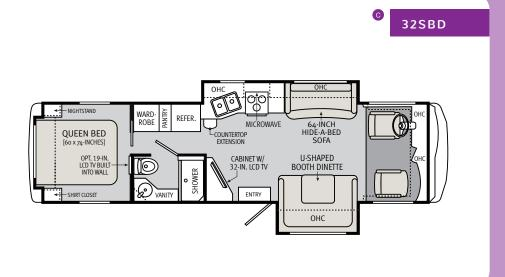
AROUND THE CLOCK SERVICE AND SUPPORT

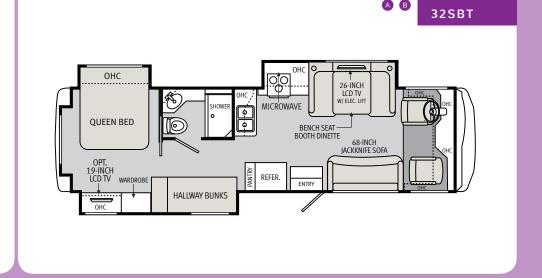
When you take delivery of your new recreational vehicle, it's just the beginning of our exclusive around-theclock Owner Advantage Program.

We offer an extensive support program with complete roadside assistance and special motor club benefits that follow you wherever your travels take you. We've teamed up with the largest RV emergency road service company in the country to give you immediate access to fast, dependable service when and where you need it. Add our toll-free service appointment assistance, plus a technical assistance hotline, and you have the security of full-time support at your fingertips.

For details, call toll-free 877-211-8135







FLOORPLANS FOR LIVING.

Select from three 32-foot floorplan designs, including a single, double and triple-slide, along with multiple furniture options and configurations.









WEIGHTS	32PBS	32SBD	32SBT
Gross Vehicle Weight Rating (Lbs.)	18,000	18,000	18,000
Gross Combined Weight Rating¹ (Lbs.)	23,000	23,000	23,000
Front Gross Axle Weight Rating (Lbs.)	7,000	7,000	7,000
Rear Gross Axle Weight Rating (Lbs.)	12,000	12,000	12,000

MEASUREMENTS	32PBS	32SBD	32SBT
Wheelbase	202"	202"	208"
Overall Length w/o Ladder	33′ 3″	33′ 3″	33′ 1″
Overall Height, Including AC	11′	11′	11'
Interior Height (on main floor)	80.5"	80.5"	80.5"
Interior Width	91"	91"	91"
Exterior Width	95.5"	95.5"	95.5"

TANK CAPACITIES ²	32PBS	32SBD	32SBT
Gray Tank (Gal.)	40	40	40
Black Tank (Gal.)	40	40	40
Fresh Tank (Gal.)	51	51	TBD
Fuel Tank (Gal.)	80	80	80
LP Tank³ (Lbs./Gal.)	42 / 9.76	42 / 9.76	42 / 9.76

Due to continuous product improvements, please visit us online at holidayrambler.com for the latest in standards, options, specifications and technical data.

'Towing capacity is limited by GCWR; your vehicle's towing capacity is the difference between the GCWR and the actual vehicle weight, including all water, fuel, passengers and cargo. Your towed vehicle should be equipped with auxiliary brakes if the weight of the towed vehicle exceeds 1,000 lbs. consult your owner's manual for further towing information.

²All tank capacities are estimated based upon calculations provided by the tank manufacturers and represent approximate capacities. The actual "usable capacity" may be greater or less than the estimated capacities based upor fabrication and installation of the tanks.

³Actual filled LP capacity is 80% of listing due to safety shut

The actual overall length of the recreational vehicle may differ from that indicated in the brochure due to variances in the manufacturing process and/or installed components. The actual length may be greater or less than that indicated. Due to the large variety of options and floorplan arrangements available to our customers, actual weights for each unit can differ significantly. Holiday Rambler provides a weight sticker on each unit we produce which includes that unit's tank capacities and approximate weight. Consult your local Holiday Rambler dealer for unit availability and further information. The information printed in this brochure reflects product design, fabrication, and component parts at the date of printing. The manufacturer reserves the right, at any time, to make changes in product design or material or component specifications as its sole option, without notice.

This includes the substitution of components of a different brand or trade name which will result in comparable berformance. All information printed in this brochure is subject to change after the date of printing. Some features shown or mentioned in this brochure are optional and may only be available in selected floorplans. Photographs may lepict a floorplan option that has been discontinued or is no longer available at the time of your purchase. Photographs may show props or decorations that are not standard requipment. Holiday Rambler, the Holiday Rambler logo find its design, are registered trademarks. Other products and company names are trademarks and/or registered rademarks of their respective holders. While the color of the motorhome's exterior and the interior fabrics depicted in this sales brochure are fair and reasonable depictions.

the colors depicted may not be an exact match of the actual colors because of the variances in photo-processing and printing. Due to product improvements, changes during the model year and/or transcription errors that may occur, information represented within this brochure may not be accurate at the time of your purchase. If certain information is significant to your purchasing decision, please confirm the information with your dealer. Component part and appliance manufacturers issue limited warranties covering portions of the recreational vehicle not covered under the Limited Warranties issued by Monaco RV, LLC. To learn specific details regarding warranty coverage, please contact your selling dealership or review the warranty packet inside the recreational vehicle.

OPTIONAL FEATURES

BODY CONSTRUCTION

- > Fully Welded Tubular Aluminum Roof, Sidewalls and Floor
- > Fully Laminated Roof, Sidewalls and Floors with High-Density Block Foam Insulation
- > Seamless Fiberglass Exterior Sidewalls
- Rubber Roof with Metal Radius Cap
- New Front Molded Fiberglass Cap
- One Piece Front Windshield
- Deluxe Black Exterior Mirrors
- > Fog Lights
- New Rear Cap with Large Automotive Style Taillights
- > Flush-Mount Baggage Doors w/ Slam Door Latches
- Mega Storage with Two Large Access Doors (N/A 32SBT)
- Vinyl Graphics Package
- › Automatic Electric Exterior Entrance Step
- > Rear Wheel Mudflaps
- > Interior Entry Step Well Bucket
-) Undercoating

FORD 18K CHASSIS / ENGINE / SUSPENSION

- > 6.8L Triton® V-10 Gasoline Engine w/ Electronic Fuel Injection; 362 HP @ 457 lbs./ft. Torque
- 5-Speed TorqShift® Automatic Overdrive Transmission with Tow/Haul Mode
- > Transmission Oil Temperature Gauge
- 30 Amp Alternator
- > Rear Axle Ratio 4.88:1
- > Radial Tires (225/70R/19.5F)
- > Stainless Steel Wheel Liners with Valve Extenders
- Rear Multi-Leaf Spring Suspension
- > Front and Rear Disc, 4-Wheel Antilock Brakes
- Heavy Duty Front Track Bar with Shock Absorbers
- 5,000 lb. Hitch Receiver with Dual Connector 4/7-Pin
- One 12V Chassis Battery
- Battery Boost Start Switch

COCKPIT

- > Fiberglass Auto-Style Dash with Vinyl Covering, Oxford **Burl Instrumentation Panel**
- > In-Dash AM/FM/CD Stereo Radio; Sirius Satellite Ready

- w/SD Card Slot, and Weather Band.
- > Electronic Dash AC/Heat Climate Control System
- > Multi-Positioned Sun Visors
- Rear Vision System Prep
- > Leatherette Pilot and Co-Pilot Cockpit Recliner Seats
- Pilot and Co-Pilot Map Lights

APPLIANCES AND ACCESSORIES

- Double-Door Refrigerator
- > High-Output 3-Burner Cooktop with Oven
- Black Bi-Fold Range Cover
- Microwave Oven
- > Lighted Power Range Hood
- 32" LCDTV in Main Living Area (N/A 32SBT)
- > 26" LCDTV with Electric Lift Behind Booth Dinette (32SBT)
- TV Antenna and Dash Stereo Antenna
- Curbside; Exterior Hook-ups for DSS Dish, Cable, 110V Outlet, with Hatch Door to Exterior
- Digital Satellite or DVD Player Prep

INTERIOR

- Newport Cherry Cabinetry
-) Black Smoked Refrigerator Inserts
- Heavy Duty Ball Bearing Drawer Guides
- Molded Laminated Countertops with Rounded Edge
- Wood Cabinet Drawer Boxes
- Toe Kicks on Kitchen and Bath Base Cabinets
- > Kitchen Pantry with Full Height Wire Roll-Out Storage
- > Kitchen Countertop Extension
- > Pull-Out Countertop and Storage Unit (32SBD)
- > Linoleum Flooring
- Carpeting w/ Pad in Slide-Out floors, Cockpit, Step Risers
- Medicine Cabinet with Shelves
- Two Decorative Sofa Pillows in Living Room Area
- › Bedspread with Reverse Shams
- > Mini Blinds with Valances and Lambrequins

FURNITURE

Queen Bed with Innerspring Mattress

- Roadside: Leatherette Hide-a-Bed Sofa (N/A 32 SBT)
- Roadside; Fabric U-Shape Booth Dinette (32PBS)
- Curbside; Fabric Bench Seat Booth Dinette with Cup Holders (32SBT)
- Curbside: Leatherette Jackknife Sofa (32SBT)
- Curbside; Fabric U-Shape Booth Dinette (32SBD)
- Hallway Bunks w/ 2 DVD players w/ Game Hook-Ups, 2 Lights and 2 Wireless IR Headphones (32SBT)

ELECTRICAL SYSTEMS AND LIGHTS

- 30 Amp 120V Distribution Panel
- > 55 Amp Electronic 12V Power Converter
- Onan® 4.0 kW Generator
- 12V Auxiliary Battery
- > Slide-Out Battery Tray
- > Interior Entry Step Well Battery Cut-Off Switch
- Water Pump Switch Convenience Center Hallway
- Hallway Convenience Center
- > Porch Light
- > Exterior Power Entry Step, with Light
- > Lights in Outside Storage Compartments
- Decorative Satin Nickel Lighting in Living Room and Dinette (32SBD)
- Decorative Bath Lavatory Light
- > Swivel Bullet Lights Above Bed
- Battery Maintainer

PLUMBING AND LP SYSTEMS

- Satin Nickel Single Lever with Pull-Out Sprayer Head Kitchen Faucet
- > Stainless Steel Bath Lavatory Bowl
- > Satin Nickel Bath Lavatory Faucet
- > 12V Demand Water System and Water Pump
- Tankless Gas Water Heater High Output Burner with Electronic Ignition
- China Bowl Toilet
- > Four-Way Fresh Water Valve, Allows for City Water, Tank Fill, Standard Fill and Winterization
- Contained Storage Area for Sewer Hose
- > Exterior Utility Center

- Shower Faucet with Shower Hose, and Head with Shut-Off
- Rectangle Shower with Glass Shower Door

HEATING, VENTS AND AIR CONDITIONING

- > Low-Profile Living Area Single 13.5M BTU Air Conditioner with Ducted Air
- 31M BTU Electronic Ignition Furnace
- > Electronic Dash AC/Heat Climate Control System
- > Kitchen Non-Power Roof Vent
- Bath 12V Power Roof Vent
- > Bedroom Non-Power Roof Vent

WINDOWS, DOORS AND AWNINGS

- Radius Flush Mount Windows Safety Glass Dark Tinted
- Radius Entrance Door
- › Patio Awning
- > Living Area Slide-Out Topper Awnings
- Bedroom Slide-Out Topper Awnings (32SBT)
- Tinted Skylight in Bathroom with Protecta Glaze

SAFETY

- > Fire Extinguisher
- Deadbolt Lock on Entrance Door
- > 120V GFI Protected Circuit, Kitchen, Bath and Exterior
- > LP Gas Detector
- > Smoke Detector
- Carbon Monoxide Detector
- Third Brake Safety Light
- Pilot and Co-Pilot Three-Point Seat Belts
- > Seat Belts Throughout

BODY CONSTRUCTION

- Vinyl Graphics Package with Painted Mask and Skirt
- Full Body Paint with Smooth Lamiluix Walls, including Electric Patio Awning with Cover
- Canadian RV Certification
- Transport Canada MVSR

FORD 18K CHASSIS / ENGINE / SUSPENSION

› Automatic Hydraulic Leveling Jacks

- Single Camera Rear Vision System
- 2-Side Cameras to go with Rear Vision System (Requires Single Camera Rear Vision System)
- Six-Way Power Driver's Seat

APPLIANCES AND ACCESSORIES

- › Large Double Door Refrigerator with Icemaker
- High Output Three-Burner Range with Oven
- > Convection Microwave
- DVD Player in Living Area
- DVD Player in Bedroom Home Theater Virtual Sound System

- > Exterior Entertainment Center includes 26" LCDTV, Stereo and DVD Player (N/A 32SBD)

INTERIOR

- Decors; Cityscape or Sterling
- Raised Panel Refrigerator Insert Cabinet Doors
- Day Shades with Black-Out Night Shades Throughout

Except Kitchen and Bunk Windows

FURNITURE

- Roadside: Leatherette U-Shape Booth Dinette (32PBS)
- Curbside; Leatherette Bench Seat Booth Dinette with
- Cup Holders (32SBT) Curbside; Leatherette U-Shape Booth Dinette (32SBD)
- Hallway Booth Dinette w/ Fold-Down Upper Bunk

ELECTRICAL SYSTEMS AND LIGHTS

- 50 Amp Service (Requires 5.5 Generator)
- Onan® 5.5 kW Gas Generator (Requires 50 Amp Service)
- 600 Watt Inverter (Requires Second Battery)

Exterior Shower


HEATING, VENTS AND AIR CONDITIONING

- Low-Profile Living Area Single 15M BTU Air Conditioner
- with Ducted Air and Heat Pumps Low-Profile Bedroom Single 13.5M BTU AC w/ Ducted
- Air (Reg. 50 Amp Service and 5.5 kW Onan Generator) > Kitchen 12V Power Roof Vent Fantastic Vent Heat Pads on Fresh Tank and Holding Tanks

WINDOWS, DOORS AND AWNINGS

- > Dual Pane Windows Electric Patio Awning (Required Option with Full-Body Paint)





Monaco® RV is driven by the same sense of possibilities that makes RV travelers ask, Where To Next?™ That's why we've embarked on a new journey with Navistar® as our partner. With access to Navistar's 175 years of transportation expertise, we've got big ideas

on the drawing board and innovative new RVs rolling off the line. Monaco RV has shaped itself into a leader in the RV industry. In the spirit of pursuing what's next, we'll never stop looking for the next great innovation.

