
CHIAR CREEK

By Forest River

THE EXPERIENCED
RV'ER.









Exquisite solid cherry wood cabinetry throughout the interior provides an abundance of beautiful storage space.



CEDAR CREEK



Experience the pinnacle of RV living with custom designed interiors that abound with beauty, comfort and amenities, while offering residential features and fine quality throughout.









This lovely kitchen features an elegant smoked mirror backsplash.

All Cedar Creek kitchens have large size residential appliances, including a 9 cu. ft. refrigerator and 30" microwave, full twin stainless steel under-mounted sinks, and an abundance of extra deep cabinets for storage.

The freestanding dining table is surrounded with large windows for pleasurable dining with a view. Another important feature is the aisle door. This extra door allows an exterior off side exit as an added safety and convenience feature.

A beautifully detailed archway with framed glass pocket doors provides passage from the kitchen into the private living room where you'll find a large main slide-out with a full 6'7" ceiling height. Slide-out fascias are constructed of solid wood instead of vinyl wrapped foam used in other brands.

Carousel Triple Tier Hanging Rails, Belt Organizer, and a Removable Laundry Hamper Compliment Cedar Creek's Residential Bathroom and Bedroom. Creating an Oasis of Storage, Comfort and Convenience Never Seen Before in a Fifth Wheel!






CEDAR CREEK FEATURES

























"Level-Up" 6 Point Hydraulic Stabilization System



RATED #1 CUSTOMER PREFERRED OPTION

Leveling and stabilizing a fifth wheel has never been an easy task until now. The patent pending "Level-Up" technology makes set ups easier, faster, and a lot safer than the old style 4 point system. With the IR wireless remote you can visually observe coach and slide-room movement, side to side and front to back.

Stabilization is one of the most important features of this option, allowing no movement within the coach once the legs have been set. The system is even powerful enough that if you need to achieve a level unit, with the tires off of the ground, this system can handle it.

- REMOVABLE "SOFT TOP" VINYL STORM DOORS allow light and visibility without losing cooling or heating. (CCEP*)
- 2. **LA-Z-BOY® MICROFIBER RECLINERS** Comfort is what they do!
- 36B4 EXTERIOR KITCHEN OPTION includes a 2 burner cooktop, kitchen sink, outlets, drawers, cabinets and a huge worksurface for families and friends that love playing outdoors.
- WIRELESS REMOTE CONTROL A Forest River exclusive that has controls for the electric awning, slide-rooms, all jacks including the optional "level-up", and security entrance lighting.
- 20" TALL GRAVITY DISCHARGE PORCELAIN TOILET with Power Flush Rim Wash.
- 6. **THULE® EXTERIOR TV MOUNTING BRACKET** designed for 19" LCD Televisions. In Addition, (1) Exterior 110v. outlet and cable hook-up allow continuous viewing whether you are inside or outside.
- CEDAR CREEK'S ORIGINAL DESIGN "Z" FRAME. This frame gives our customers over 100 cu. ft. of STORAGE SPACE, turning their front storage compartment into a front storage shed.
- ALUMINUM METAL IS WRAPPED all the way to the frame for a clean, crisp looking exterior.
- 9. **AUTOMOTIVE FRAMELESS WINDOWS** give this coach's exterior an elegance only seen in high dollar fifth wheels.
- 10. FREE STANDING TABLE, LEAF EXTENSION, AND HIDDEN STORAGE CHAIRS STANDARD.
- 11. **DOCKING STATION** includes outside shower, black tank flush, and water tank fills for centralized convenience. (CCEP*)
- 12. SEALED BURNERS create the ultimate in function without sacrificing beauty with our standard oven with residential glass front. The natural choice for the person looking to create the ultimate kitchen environment. High output superburners, heavy duty removable grates, and piezo ignitors are also included on these sealed burner models.
- 13. 9100 SERIES A & E ELECTRIC AWNING provides outside comfort. (CCEP*)
- DIRT DEVIL® CV950 CENTRAL VAC CLEANING SYSTEM with VacPan™ automatic dustpan at entry door.

*CCEP: Cedar Creek Explorer Package

DECOR OPTIONS



COGNAC TAUPE

Bedroom



Living Area



CHAMPAGNE

Living Area



SATIN SPRUCE

Bedroom



Living Area



Living Area

BISCOTTI

ALUMINUM FRAME CONSTRUCTION

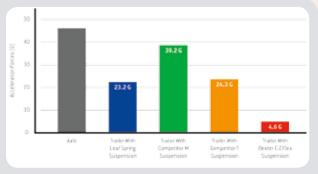






Side Walls R-Value (9)

- Handmade 2 x 2 16" (or less) On Center Sidewalls with Individually Fastened Custom "L" Brackets Combined with Uniroyal® Silaprene Adhesives for a Strong Flexible Frame without Welding or Lamination. (475 PSI at 2" Per Minute, Marine Grade)
- Nobel Classic True Gelcoat Exterior The Best of the Best in Fiberglass
- All Baggage Doors and Entry Doors are Made out of Nobel Classic True Gelcoat Exterior to Prevent Uneven Aging of Your Unit
- Automotive UV Clear Coat Paint, Guaranteed for 7 Years, on all Refrigerator Vents, Microwave Vents, and Entry Door Window Frames, Preventing Early Discoloration
- Sidewalls are Bolted to the Floor with 5/16" x 6-1/2" Carriage Bolts at each Outrigger
- Glued R-7 Fiberglass Insulation Expanded to its Full Capacity within the Sidewall Frame
- Designed by Forest River, a New Unique Slide-Out Seal System for Tighter, Stronger Water Protection — First of its Class — Compare It!
- 5 Direction Insulation in all Slide-Out Rooms



SUPERIOR PERFORMANCE E-Z FLEX® HEAVY DUTY EQUALIZATION SYSTEM

Compare for yourself. Illustrated here are the acceleration forces experienced by an axle and trailer while traveling over railroad tracks at 30 MPH. The E-Z Flex® System provides up to an 80% reduction in forces on the trailer frame versus a standard equalizer. In addition, E-Z Flex® significantly outperforms all other competitors in the same road test. The result? A smoother, more protective ride for your trailer and its cargo.

Floors R-Value (38)

- 3" Aluminum Frame Floor with In-Floor Heat Ducting and Custom "L" Brackets Combined with Uniroyal® Silaprene Adhesives
- 5/8" Tongue and Groove Plywood, Marine Grade

2222

- Cambered 10" | Beam "Z" Frame with Large Support Outriggers and Full Length Welds
- The Tongue and Groove Plywood Floor is Attached to the Aluminum Frame with Silaprene and Screwed every 5"
- Darco Waterproof Underbelly
- Fully Enclosed 4' x 8' ABS Removable Panels for Easier Access into the Underbelly
- Triple Layer Insulation Enhances the Protective Values of Plywood, Vinyl, Carpet, Carpet Pads, Tank Heaters, etc.
- 12V. Tank Heaters on all Tanks
- Radiant Shield Insulation* 97% Reflectivity, 3% Emission

Roof R-Value (38)


- Full Length 3/8" Wood Roof Decking for a Full Walk-On Roof (Screwed Not Stapled)
- Triple Layer Insulation Supplements the Cohesive Retention Factors of Roof Decking and Rubber Membrane.
- 2 x 2 16" OC -5" Truss Roof Rafters with 8" Wide Circular Air Duct. Circular ducting combined with our our High Performance (Bigger Compressor) Air Conditioner and Cedar Creek achieve a 30% increase in Air Conditioning Performance over our Competitors in Hotter Climates
- 2 Ply Tuff Ply Rubber Roof Membrane with Built-In Fire Retardant
- Full Length Drip Rails with Spouts from the Front to the Rear
- Roof is Bolted to Sidewall with 5/16" x 3-1/2" Carriage Bolts
- New 3" Roof Radius
- Radiant Shield Insulation* 97% Reflectivity, 3% Emission
- Fully Ducted 15,000 BTU High Output A/C with Cold Air Returns that are also Braced and Wired for an Optional Ducted 2nd A/C

^{*}Transitioned in as standard in the Fall and Winter of 2010

State-of-the-art construction techniques along with top grade building components give Cedar Creek its reputation for long-lasting quality.









CONSTRUCTION FEATURES







CEDAR CREEK

FLOORPLANS

FYI



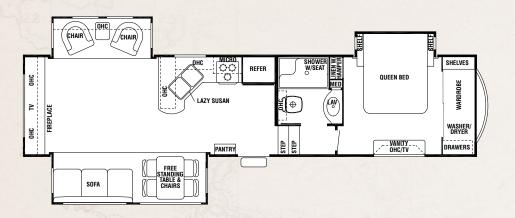
30RL

Exterior Length 34' 3	11
Hitch Weight 2,220)
Axle Dry Weight 8,740)
Unloaded Vehicle Weight . 10,960)
GVWR 14,220)
Gross Cargo Capacity 3,008	
Electric Awning Size 16	1



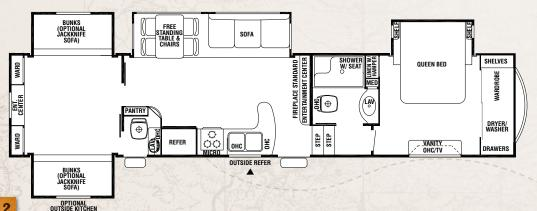
34RLSA

Exterior Length	. 36'8"
Hitch Weight	. 2,085
Axle Dry Weight	. 9,484
Unloaded Vehicle Weight	11,569
GVWR	14,085
Gross Cargo Capacity	
Electric Awning Size	16'



34R

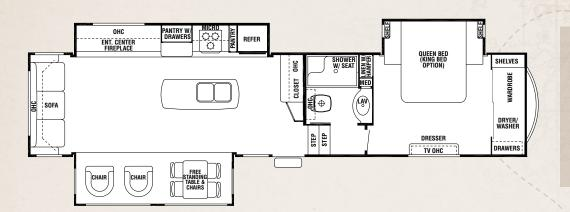
Exterior Length	. 37' 6"
Hitch Weight	. 1,760
Axle Dry Weight	. 9,551
Unloaded Vehicle Weight	11,331
GVWR	13,760
Gross Cargo Capacity	. 2,449
Electric Awning Size	18'



36B4

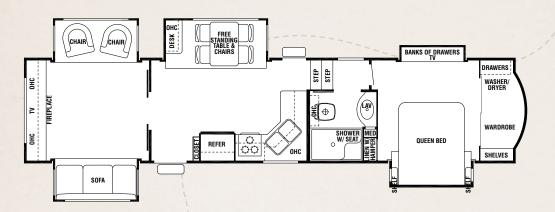
Exterior Length	41'
Hitch Weight	. 2,244
Axle Dry Weight	10,894
Unloaded Vehicle Weight .	13,134
GVWR	15,500
Gross Cargo Capacity	. 2,366
Electric Awning Size	21'

Exterior Height w/AC 12' 11"	Furnace Size
Exterior Width96"	Demand Fresh Water Cap 66 Gal.
Front Bedroom Int. Height 6' 8"	Black/Grey Water Cap 120 - 160 Gal.
Axles (2) 6,000#/7,000#	Sleeping Capacity



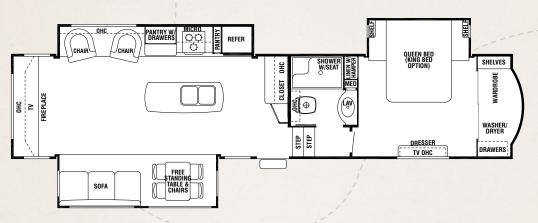
36CKTS

Exterior Length	39'
Hitch Weight	. 2,389
Axle Dry Weight	
Unloaded Vehicle Weight .	12,076
GVWR	15,500
Gross Cargo Capacity	
Electric Awning Size	18'



36RD5S

Exterior Length	. 39' 6"
Hitch Weight	. 1,763
Axle Dry Weight	10,563
Unloaded Vehicle Weight.	12,416
GVWR	15,500
Gross Cargo Capacity	
Electric Awning Size	18'



36RE

Exterior Length	39'
Hitch Weight	2,431
Axle Dry Weight	9,664
Unloaded Vehicle Weight	. 12,095
GVWR	. 15,500
Gross Cargo Capacity	
Electric Awning Size	18'

38FL

Exterior Length 40'	8"
Hitch Weight 2,55	50
Axle Dry Weight 10,93	
Unloaded Vehicle Weight . 13,43	30
GVWR 15,50	00
Gross Cargo Capacity 2,07	70
Electric Awning Size 1	8'

ш ш ш ш ш ш ш ш ш ш ш ш ш ш	REFER E STANDING TABLE & CHAIRS	SOFA
QUEEN BED	(M) (D) (SUDWER	DESK CHIMIN CE C
WARD TV WARD	WASHER/ OWSAIT SOUTSIDE MICRO DHE OHG	SOFA

CEDAR CREEK

STANDARD FEATURES

EXTERIOR FEATURES

- #30 Gas Bottles w/Automatic Change Over
- (2) Scare Lights, Door Side and Off Door Side w/Separate Wall Switches
- 12V. Battery Disconnect
- 15,500 Lb. Rated Extended Pin Box
- Fully Ducted 15,000 BTU HP Duo-Therm™ Air Conditioner w/Cold Air Returns – The Most Powerful RV Air Conditioner in the Industry
- 16" Tire Underbelly Carrier
- 12V Storage Lights in Below Bath Deck and Front Storage Areas
- 30", True Gelcoat, 1" Thick Compartment Doors for Side-to-Side Storage, Turning your Front Storage Area into a Front Storage Shed
- 30" Radius Front Door Entry w/Deadbolt Lock and Drip Cap w/"Soft
 Top" Entry Storm Doors that Allow Full View to the Outdoors
- 50 Amp Service
- 65 Amp Power Converter
- All Exterior Compartment Doors, Exterior Lights and Corners are Sealed w/Butyl Rubber & Silicone - Proven to be the Best Sealant in the Industry - No Putty or Foam Tape
- Aluminum Rims*
- Cambered 10" I-Beam w/Unique "Z" Frame Storage (30RL, 34RLSA)
- Cambered 10" I-Beam w/an Additional 2" Under Mounted Beam w/ Unique "Z" Frame Storage (34SB, 34R, 36RE, 36RD5S)
- Convenient Single Access Phone Jack & Cable TV Connections
- Enclosed and Double Layer Insulated Underbelly w/Radient Shield Thermo-Foil (R38)
- Folding White Enamel Assist Handle at Entry Door
- Tinted Safety Glass, Automotive Frameless Windows w/Functional Slide Room End Wall Windows (Brand X End Wall Windows are Fixed in all Slide Areas)
- Hard Heat Duct Boot Leading into your Front Upper Deck for 2x More Efficient Delivery of Heat
- Hitch Light
- Hydraulic Front Landing Jacks Placed Outside the Frame w/8" Round Landing Pads
- LED High Bright Lights on the Front and Rear of the Coach
- Lighted Entry Step
- Remote Control System which Controls Lights, Slide-Outs, Front & Rear Jacks and Electric Awning
- · Selector Switches for Slide-Rooms
- True Gelcoat Lockable Clamp Ring Exterior Baggage Doors w/Thumb Grip & Door Catch
- "Thule" Exterior Mounting Bracket w/TV Prep and 110 Outlet*
- "Soft Top" Vinyl Storm Doors
- Porch Light
- Radius Wrapped Bottom Metal Skirt
- Smooth, Easy Operating, Easy Grip, Entry Steps Extra Wide for Confident Footing

- UV Automotive Paint Coating is Placed on Refrigerator Vents to Prevent Premature Color Changes
- White Enamel Rear Ladder

DEXTER AXLES/BRAKES/SUSPENSION PERFORMANCE & SAFETY!



- Nev-R-Adjust™ Brakes are Always Properly Adjusted for Improved Stopping Power in Half the Distance
- E-Z Flex™ Rubber Equalization System w/1/2" Link Plates and 8 Grease Zerks per Side
- Heavy Duty Axles w/Bronze Bushings in Shackles (No Plastic Bushings Like Our Competitors)
- 8 Lug, LT, "G" Rated, Goodyear Tires on 7000 Axle Units (Competitors less expensive ST "E" Rated Tires)

INTERIOR FEATURES

BEDROOM

- 19" LCD Television w/Tip-Out "Thule" Mounting Bracket Front Bedroom Only
- 9 8" Deep, Drawers in Main Bedroom Area
- · Bedroom Roof Vent
- Bedroom Slide 60 x 80" Queen Bed (Optional 72 x 80" King Bed), 2 x 2 Finished Bed Base w/Gas Lifts, Side Ventilation Windows, Designer Residential Style Headboard, w/a Large Capacity Storage Area under the Bed
- Braced and Wired for 2nd Air Conditioner
- Ceiling Mounted, Individually Switched, Overhead Reading Lights
- Full 6'8" of Headroom
- Luxurious Bedspread and Pillows which Includes Elastic Mattress Grips, Pillows, and Shams w/Solid Wood Shelves
- One of the Deepest Closets in the Industry
- Serta® Dreamscape Residential Mattress
- Solid Wood Dresser Top (No Formica)
- Washer/Dryer Prep that Allows for Either Combination or Stack Washer/Dryer

KITCHEN

- 9 Cu. Ft. Refrigerator w/Exterior Digital Temperature Gauge & Thermostat
- 30" Over the Range Microwave w/Built-in Vent
- Residential Sealed Burner Oven w/Glass Oven Door, High Output Superburner, Heavy Duty Removable Grates and Piezo Ignition
- Hidden Hinges
- Congoleum® Diamondflor® Armorguard® Vinyl Floor Covering
- True Corian® Countertops w/Full Twin Stainless Steel Under-Mounted Sinks*
- Crown Molding Complementing all Overhead Cabinets in Kitchen Area
- Dirt Devil® Central Vacuum System w/Attachments
- Entire Water Filtration System which Includes Tank and City Water Even Your Shower Water is Filtered

- Free Standing Table w/Hidden Table Leaf Extension and 4 Chairs w/ Hidden Storage
- Larger 66 Gallon Demand Water System*
- Pantry (Where Applicable)
- Outside Kitchen (36B4 Only)
- Residential Style Roller Drawer Guides w/Travel Locks No Binding
- Silverware Drawer
- Solid Cherry Drawer Fronts w/Baltic Birch Sides and Ends Convenient
 5" & 8" Sizes
- Solid Cherry Arched Cabinets Doors w/Hardwood Cherry Styles*
- Toe Kicks at the Base of the Kitchen Cabinet
- Hoosier Cabinet (34RLSA, 36CKTS, 36RE) w/2' Extendable Countertop & Appliance Garage

MISC. APPLIANCES

- 12 Gallon Gas/Electric Water Heater*
- · LP Gas Detector
- · Carbon Monoxide Detector
- Dometic Comfort Control Center II
- · Smoke Detector
- Single Residential Digital Thermostat for Heating and Cooling
- Solid State 65 Amp Power Converter
- Suburban 35,000 & 42,000 BTU Furnaces
- Wall Mount Monitor Panel
- Water Heater By-Pass System for Winterization

LIVING ROOM

- · Ceiling Fan w/Light
- Create-A-Breeze Fantastic Fan w/Thermostat and Rain Sensor in the Kitchen
- Day/Night Shades
- Dimplex® Fireplace The World Leader in Electric Fireplaces
- Lambrequin Style Valance w/Curtains Throughout Except Bedroom
- La-Z-Boy® Fabric Recliners
- LP Detector
- Main Slide-Room Height 6'7"
- Queen Ann Style End Table Where Available
- Solid Wood Fascias Most Competitors have Switched to False Wood Foam
- Trackless Plush Pile Carpeting in all Living Room and Bedroom Areas
- TV Cable, Satellite, and Phone/Data Port Jack in Living Area
- Upgraded Lighting at Sofa and Decorative Overhead Dinette Light

BATHROOM

- 18" Tall Porcelain Toilet w/Circular Flow Flush System*
- 2"/10 Blade Bathroom Breeze Power Bath Vent w/Convenient Wall Switch
- Designer Metal, 3 Tier Bath Towel Rack and Toilet Paper Holder
- Large Bathroom Mirror Medicine Cabinet w/Overhead Make-Up Lights
- One-Piece Radius, Residential Style, Fiberglass Shower w/Seat that won't Deteriorate w/Age
- · Skylight over Tub
- Wall Switched Ceiling Lights in Key Locations

JUST A FEW OF THE ADDITIONAL OPTIONS

• 2nd Ducted Penguin Air Conditioner for Two Total

- 13 Cu. Ft. Side-by-Side Refrigerator
- 18 Cu. Ft. Electric Refrigerator w/Inverter
- 30" Convection Oven/Microwave w/3 Burner Cooktop
- 72 x 80" King Size Bed w/Serta® Mattress
- A & E Electric One Touch Electric Awning w/Remote & Wind Sensor
- Awning Toppers
- Bike Rack Hitch
- Create-A-Breeze Fantastic Fans w/Thermostat and Rain Sensor in the Bedroom Area
- Dinette in Place of Free Standing Table and Chairs
- Dometic Portable Ice Maker
- Exterior 12 V. Stereo System w/2 Waterproof Speakers
- Exterior Paint Package—Creekside, Custom, or Full Body "Touring Edition"
- Jackknife Sofa Replacing Bottom Bed w/Hinged Upper Bunk (36B4)
- Hide-A-Bed Sofa in Rear Bedroom (36B4)
- Leather La-Z-Boy™ Rocker Recliners
- "Level-Up" Hydraulic Stabilization System
- LP Generator Prep w/Carbon Monoxide Detector (Requires 50 Amp Service)
- · Outside Kitchen
- Onan 5.5 Marquis Gold LP Generator
- Slide Room Awning Toppers
- · Splendide® Combination Washer/Dryer
- Splendide® Stackable Washer & Dryer Wired Individually to Allow Simultaneous Wash & Dry Cycles
- · Thermal Pane Windows
- Trail Air™ Air Ride Hitch Coupler
- Trump Luxury Queen And King Mattress
- Upgraded Bedroom Entertainment Package includes 26" LED Television (12V.) w/a 12V. Stereo, CD/DVD Player. This will also include Exterior 12V. Hook-Up and Outside Weatherproof Speakers.

CEDAR CREEK EXPLORER PACKAGE

- (1) LCD Flat Panel HD Television w/Full Dolby Digital
- Dolby Prologic
- Surround Sound Stereo -DVD/CD/Tuner and MP3 Player
- Central Docking Station
- 30" Residential Microwave
- 1" Insulated Baggage Door w/Slam Door Latches
- "Soft Top" Vinyl Storm Doors
- Hide-a-Bed w/Air Mattress
- True Gelcoat Exterior
- Black Tank Flush
- 16" Tires
- SuperLube® Bearing System

• E-Z Flex Suspension

WILL INCLUDE:

- Rear Cap
- 15,000 BTU Air Conditioner
- Large Surface 12V. Heating Pads on all Tanks
- Fantastic Fan w/Rain Sensor in the Kitchen
- 9100 Electric Awning
- Rear Electric Jacks
- Tinted Safety Glass
- Entire Water Filtration System
- Cedar Creek Switch Control Center
- Winegard® HD Ready Pre-Wire
- One Year of Coach Net Roadside Assistance



Forest River, Inc. encourages our customers to purchase their Forest River products from a local dealership whenever possible for the following reasons:

- I) Forest River, Inc. dealers are independently owned and operated businesses so priority service and scheduling is at their discretion and is often provided to customers that purchased their unit at that dealership.
- Purchasing locally allows customers to establish meaningful relationships with a dealer, enhancing the RV experience through assistance with product questions, user tips or RV regulations for your state or country, and much more!
- 3) Canadian customers must meet requirements to bring an RV purchased out of the country to their home. These requirements may involve additional inspections and certifications, taxes and fees. Your local Canadian Dealer is a professional at meeting these requirements.
- 4) Scheduling timely warranty repairs and adjustments through a local dealership provides far greater flexibility and convenience to you, the customer!

It is the goal of Forest River, Inc. that all of our RV owners fully enjoy the RV experience and that customer satisfaction meets or exceeds their expectations!

CEDAR CREEK "TOURING EDITION" **FULL BODY PAINT**

Full Body Paint, adorned with Cedar Creek graphics, will turn heads wherever you travel. This bold new exterior option is offered along with our Standard Graphics, Creek Side Paint, and Custom Paint choices.



Forest River Travel Trailers ROADSIDE ASSISTANCE Fifth Wheels

Tent Campers

Motorhomes



PRE-DELIVERY INSPECTION FACILITY

20,000 square feet of quality assurance. The bare essentials for a premium product. This state-of-the-art facility gives immediate daily feedback to production for quality assurance in every unit built.

All illustrations and specifications contained in this literature are based on the latest product information at the time of publication. Forest River, Inc. reserves the right to make changes in prices, colors, materials, equipment and specifications at any time without notice and assumes no responsibility for any error in this literature. All units are shipped F.O.B. Topeka, Indiana. CONSULT YOUR LOCAL DEALER FOR WARRANTY INFORMATION.

EXTERIOR GRAPHICS OPTIONS



STANDARD GRAPHICS



CREEK SIDE PAINT





Learn More

Scan this barcode using a QR Reader on your smart phone to learn more about Forest River.



YOUR CEDAR CREEK DEALER

CEDAR CREEK

Forest River, Inc.

501 Hawpatch Road / Topeka, IN 46571 Ph: 260-593-2404 / Fax: 260-593-2447

Parts & Service: 260-593-3017 / Fax: 260-593-2645

ON THE WEB AT: www.forestriverinc.com/cedarcreek

© 2011 Forest River, Inc. Litho U.S.A.